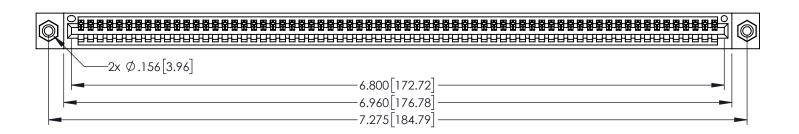
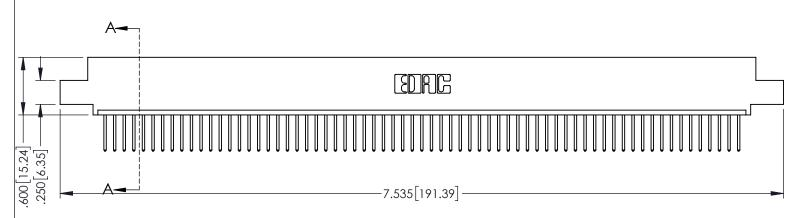
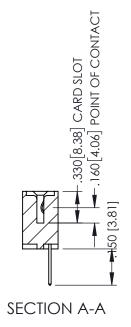
<u>Contact Dimensions:</u>
523-P.C. Tail .025 Sq.(0.64 Sq.) - Tail LG=.390(9.91)
.100 (2.54) Contact Spacing x .200 (5.08) Row Spacing



1







PART NUMBER: 395-067-523-408

345/395 SERIES CARD EDGE CONNECTOR

YOUR CONNECTION TO QUALITY & SERVICE

345-ENG-MASTER DRAWN: R.STA.MONICA DATE:MAY.16/2017 1:1 SHEET 1 OF 2

345-ENG-MASTER

INSULATOR MATERIAL: THERMOPLASTIC PBT BLACK, UL 94V-0

CONTACT MATERIAL; COPPER TIN ALLOY

CONTACT PLATING: GOLD ON THE MATING AREA, TIN PLATING ON THE CONTACT TAILS, NICKEL UNDERPLATE

Contact Description: 559-90 Degree Bend (Code 541 Contacts)

.107 2.72 .082 2.08 .157 4 .232 5.89 .125(3.18) to .210(5.33) .125(3.18) to .210(5.33) Outside Tails Outside Tails .045(1.14) to .060(1.52) .045(1.14) to .060(1.52)

Between Tails Between Tails

Contact Code 555

.200

.152 3.86 .060 .060 .150

Contact Code 556

.285 7.24 .235 5.97 .125(3.18) to .210(5.33) Outside Tails .635 16.13 .635 16.13

> .045(1.14) to .060(1.52) Between Tails

Contact Code 558 Contact Code 559 **Contact Code 560**

INSULATOR MATERIAL: THERMOPLASTIC POLYESTER, UL 94V-0

DAP MATERIAL AVAILABLE UPON REQUEST

CONTACT MATERIAL; COPPER ALLOY CONTACT PLATING: GOLD ON THE MATING AREA, TIN PLATING ON THE CONTACT TAILS, NICKEL UNDERPLATE

DRAWN:

THESE DRAWINGS AND SPECIFICATIONS SCALE:
ARE THE PROPERTY OF EDAC INC., AND
SHALL NOT BE REPRODUCED, OR COPIED DRAWING NUMBER
OR USED AS THE BASIS FOR THE

ACAD REFERENCE NO.

.362 9.19

YOUR CONNECTION TO QUALITY & SERVICE WITHOUT WRITTEN PERMISSION.

CANADA