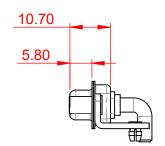


| TOLERANCE<br>UNLESS OTHERWISE<br>SPECIFIED |       |  |  |  |
|--------------------------------------------|-------|--|--|--|
| .X                                         | ±0.25 |  |  |  |
| .XX                                        | ±0.13 |  |  |  |
| .XXX                                       | ±0.05 |  |  |  |

THIS IS A C.A.D. GENERATED DRAWING DO NOT MAKE MANUAL REVISIONS TO MASTER.



ISSUE NUMBER ORIGINAL



NOTES:

MATERIAL:

**HOUSING:** THERMOPLASTIC POLYESTER, UL94V-0

SHELL: STEEL, TIN PLATED

**CONTACT:** COPPER ALLOY, 30µ GOLD PLATED

**OPERATING TEMPERATURE:** -55°C ~ 125°C

POWER/CO-AX CONTACT RATING: 40A (CURRENT)

(IF PRESENT)

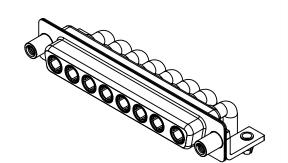
SIGNAL CONTACT CURRENT RATING: 5A PER CONTACT

SIGNAL CONTACT RESISTANCE:  $10m\Omega$  MAX.

**INSULATOR RESISTANCE:** 5000MΩ min.

**DIELECTRIC** 

WITHSTANDING VOLTAGE: 1000V AC rms



10.67 3.20

> THIS SERIES FULLY CONFORMS TO THE EUROPEAN UNION DIRECTIVES 2011/65/EU FOR RoHS COMPLIANCY.





**EDAC INC** TORONTO, ONTARIO CANADA

THESE DRAWINGS AND SPECIFICATIONS ARE THE PROPERTY OF EDAC INC..AND SHALL NOT BE REPRODUCED, OR COPIED OR USED AS THE BASIS FOR THE MANUFACTURE OR SALE OF APPARATUS WITHOUT WRITTEN PERMISSION.

|   | SW REFERENCE NO.: 630 C         | OMBO ASSEMBLY      |  |  |  |
|---|---------------------------------|--------------------|--|--|--|
| Ì | DRAWN: C.B                      | DATE: JAN. 01/2019 |  |  |  |
|   | CHECKED:                        | DATE:              |  |  |  |
|   | SCALE: (IN C.A.D. 1:1)          | SHEET 1 OF 2       |  |  |  |
|   | DRAWING NUMBER: 630-8W8-640-4TD |                    |  |  |  |

630-8W8-640-4TD

PART NUMBER:

TOLERANCE UNLESS OTHERWISE SPECIFIED

.X ±0.25 .XX ±0.13 .XXX ±0.05

THIS IS A C.A.D. GENERATED DRAWING DO NOT MAKE MANUAL REVISIONS TO MASTER.



ISSUE NUMBER (1) **ORIGINAL** 

00 2W2

o€:

2WK2

5W1

00000 3W3

0000) 3WK3

0.::0 7W2

...0...

11W1

00000 5W5

0000::0 9W4


000::::0

13W3

0......

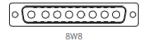


17W2



000000

17W5



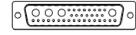
000::::::0 25W3



00\*\*\*\*\*\*\*00

21W4





36W4





43W2

47W1

**COMBINATION D-SUB** 

YOUR CONNECTION TO QUALITY & SERVICE

EDAC INC TORONTO, ONTARIO CANADA

THESE DRAWINGS AND SPECIFICATIONS ARE THE PROPERTY OF EDAC INC..AND SHALL NOT BE REPRODUCED,OR COPIED OR USED AS THE BASIS FOR THE MANUFACTURE OR SALE OF APPARATUS WITHOUT WRITTEN PERMISSION.

| SW REFERENCE NO.: 630 COMBO ASSEMBLY |  |                    |   |    |       |  |
|--------------------------------------|--|--------------------|---|----|-------|--|
| DRAWN: C.B                           |  | DATE: JAN. 01/2019 |   |    |       |  |
| CHECKED:                             |  | DATE:              |   |    |       |  |
| SCALE: N.T.S                         |  | SHEET              | 2 | OF | 2     |  |
| DRAWING NUMBER: 630-8W8-             |  | 640-4TD            | ) |    | ISSUE |  |

630-8W8-640-4TD

COO COMPO ACCEMBLY

OW BEFEBENOE NO

PART NUMBER:

COMPLIANT