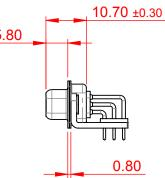
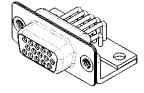


THIS IS A C.A.D. GENERATED DRAWING DO NOT MAKE MANUAL REVISIONS TO MASTER.

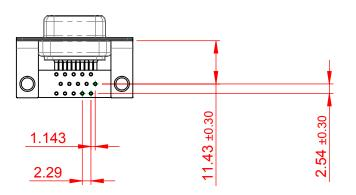
\land \Box	L
	ł

ISSUE NUMBER ORIGINAL (1)





NOTES:



MATERIAL: HOUSING: PA6T, UL94V-0 SHELL: STEEL, Sn or Ni PLATED CONTACT: PRECISION MACHINED COPPER ALLOY SEE ORDERING GUIDE FOR CONTACT PLATING

OPERATING TEMPERATURE: -55°C ~ 125°C

CURRENT RATING: 5A PER CONTACT CONTACT RESISTANCE: 10mQ MAX. INSULATOR RESISTANCE: 5000MΩ min. DIELECTRIC WITHSTANDING VOLTAGE: 1000V AC rms

634M SERIES D-SUB CONNECTOR		SW REFERENCE NO.: 634M	ASSEMBLY	
		DRAWN: C.B	DATE: AUG. 01/20	018
		CHECKED:	DATE:	
EDAC INC THESE DRAWINGS AND SPECIFICATIONS ARE THE PROPERTY OF EDAC INC. AND	SCALE: 1:1	SHEET 1 OF	1	
TORONTO, ONTARIO CANADA	CANADA OR USED AS THE BASIS FOR THE MANUFACTURE OR SALE OF APPARATUS	DRAWING NUMBER: 634-M15-	-363-BN4	ISSUE
YOUR CONNECTION TO QUALITY & SERVICE		PART NUMBER: 634-M15	-363-BN4	1



THIS SERIES FULLY CONFORMS TO THE EUROPEAN UNION DIRECTIVES 2011/65/EU FOR RoHS COMPLIANCY.

SW REFERENCE NO.: 634M ASSEMBLY				
DRAWN: C.B	DATE: AUG. 01/2018			
CHECKED:	DATE:			
SCALE: 1:1	SHEET 1 OF 1			
DRAWING NUMBER: 634-M15-363-BN4 ISSUE				
PART NUMBER: 634-M15-	363-BN4 1			