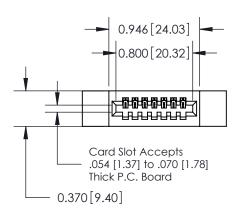
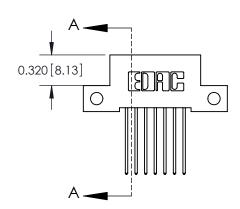
Mounting Option

12-.128 (3.25) Dia. Side Mounting Holes

Contact Detail

542-Wire Wrap .025 Sq.(0.64 Sq.) - Tail LG=.655(16.64) .100 [2.54] Contact Spacing x .200 [5.08] Row Spacing





See Accompanying Pages for:

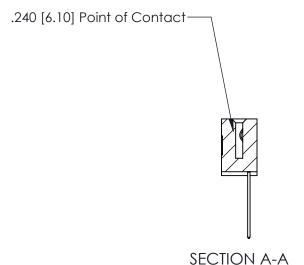
- **Contact Bend Details**
- **Mounting Options**



842 ENG MASTER DATE: OCT. 06/09

SHEET 1 OF 3

1



842/892 Series	ies High Temp Card Edge Connector			FERENCE NO		
		•	DRAWN:	J.LEE		
Part Number: 842-007-542-112				CHECKED:		
		THESE DRAWINGS AND SPECIFICATIONS	SCALE:	NTS		
	TORONTO, ONTARIO	ARE THE PROPERTY OF EDAC INC.,AND SHALL NOT BE REPRODUCED,OR COPIED OR USED AS THE BASIS FOR THE	DRAWING	NUMBER		
VOLIB CONNECTION TO	CANADA	MANUFACTURE OR SALE OF APPARATUS	8	42 Assembly		

YOUR CONNECTION TO QUALITY & SERVICE WITHOUT WRITTEN PERMISSION.

THIS IS A C.A.D. GENERATED DRAWING DO NOT MAKE MANUAL REVISIONS TO MASTER

ORIGINAL (1)



842/892 Series High Temp Card Edge Connector Contact Bend Detail			ACAD REFERENCE NO. 842 ENG MASTER				
			J.LEE	DATE: OCT. 06/09			
Contact bend betail		CHECKED:		DATE:			
EDAC INC	LABE THE BROBERTY OF EDAG ING AND		NTS	SHEET :	2 OF 3		
TORONTO, ONTARIO	SHALL NOT BE REPRODUCED, OR COPIED OR USED AS THE BASIS FOR THE	DRAWING	NUMBER		ISSUE		
YOUR CONNECTION TO QUALITY & SERVICE	MANUFACTURE OR SALE OF APPARATUS WITHOUT WRITTEN PERMISSION.	842 Assembly			1		

THIS IS A C.A.D. GENERATED DRAWING
DO NOT MAKE MANUAL REVISIONS TO MASTER



ISSUE NUMBER

ORIGINAL

1



842/892 Series High Temp Card Edge Co Mounting Options	DRAWN: J.LEE DATE: OCT. 06/09 CHECKED: DATE:
EDAC INC THESE DRAWINGS AND S ARE THE PROPERTY OF	
	DUCED,OR COPIED DRAWING NUMBER ISSUE
YOUR CONNECTION TO QUALITY & SERVICE WITHOUT WRITTEN PERMI	