

Features

- Lead Free Finish/RoHS Compliant (Note1) ("P"Suffix Designates Compliant. See Ordering Information)
- Halogen Free. "Green" Device (Note 2)
- Epoxy Meets UL 94 V-0 Flammability Rating
- Moisture Sensitivity Level 1
- · High Surge Current Capability

Maximum Ratings

- Operating Junction Temperature Range(LMB24S): -55°C to +125°C
- Operating Junction Temperature Range(LMB26S~LMB210S): -55°C to +150°C
- Storage Temperature Range: -55°C to +150°C
- Typical Thermal Resistance: 25°C/W Junction to Lead
- Typical Thermal Resistance: 62.5°C/W Junction to Ambient

MCC Part Number	Device Marking	Maximum Recurrent Peak Reverse Voltage	Maximum RMS Voltage	Maximum DC Blocking Voltage
LMB24S	LMB24S	40V	28V	40V
LMB26S	LMB26S	60V	42V	60V
LMB210S	LMB210S	100V	70V	100V

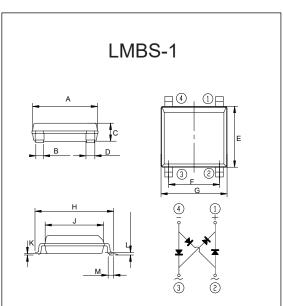
Electrical Characteristics @ 25°C Unless Otherwise Specified

Average Forward Current	I _{F(AV)}	2.0A	See Fig1
Peak Forward Surge Current	I _{FSM}	50A	8.3ms, Half Sine
Maximum Instantaneous Forward Voltage LMB24S	V_{F}	0.50V	I _{FM} = 1A; T _A = 25°C
LMB26S		0.40V(Typ.) 0.50V(Typ.) 0.70V	I _{FM} = 2A; T _A = 25°C I _{FM} = 1A; T _A = 25°C
LMB210S		0.47V(Typ.) 0.59V(Typ.) 0.85V 0.71V(Typ.)	I _{FM} = 2A; T _A = 25°C I _{FM} = 1A; T _A = 25°C
		0.80V(Typ.)	I _{FM} = 2A; T _A = 25°C
Maximum DC Reverse Current at Rated DC Blocking Voltage			
LMB24S~LMB26S LMB210S	I _R	0.5mA 0.1mA	T _A = 25°C

Note: 1. High Temperature Solder Exemption Applied, See EU Directive Annex Notes 7a.

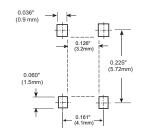
2. Halogen free "Green" products are defined as those which contain <900ppm bromine, <900ppm chlorine (<1500ppm total Br + Cl) and <1000ppm antimony compounds.

2 Amp Surface Mount Schottky Bridge Rectifier 40 to 100 Volts



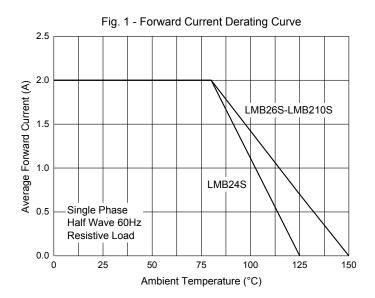
	DIMENSIONS							
DIM	INCHES		MM		NOTE			
DIIVI	MIN	MAX	MIN	MAX	NOTE			
Α	0.197	0.205	4.90	5.20				
В	B 0.024		0.60					
С		0.059		1.50				
D	0.024	0.032	0.60	0.80				
Е		0.189		4.80				
F	0.150	0.165	3.80	4.20				
G		0.209		5.30				
Н	0.236	0.252	6.00	6.60				
J	0.177	0.185	4.30	4.70				
K	0.0009	0.004	0.02	0.21				
L	0.006	0.012	0.15	0.30				
М	0.017	0.031	0.25	0.80				

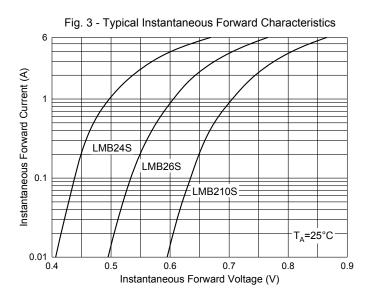
Suggested Solder Pad Layout

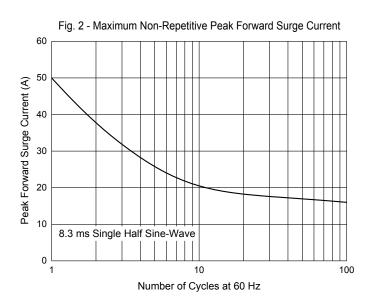


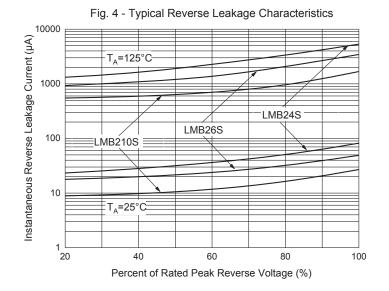


Curve Characteristics











Ordering Information

Device	Packing		
Part Number-TP	Tape&Reel:5Kpcs/Reel		

IMPORTANT NOTICE

Micro Commercial Components Corp. reserves the right to make changes without further notice to any product herein to make corrections, modifications, enhancements, improvements, or other changes. **Micro Commercial Components Corp**. does not assume any liability arising out of the application or use of any product described herein; neither does it convey any license under its patent rights, nor the rights of others. The user of products in such applications shall assume all risks of such use and will agree to hold **Micro Commercial Components Corp**, and all the companies whose products are represented on our website, harmless against all damages. **Micro Commercial Components Corp**, products are sold subject to the general terms and conditions of commercial sale, as published at

https://www.mccsemi.com/Home/TermsAndConditions.

LIFE SUPPORT

MCC's products are not authorized for use as critical components in life support devices or systems without the express written approval of Micro Commercial Components Corporation.

CUSTOMER AWARENESS

Counterfeiting of semiconductor parts is a growing problem in the industry. Micro Commercial Components (MCC) is taking strong measures to protect ourselves and our customers from the proliferation of counterfeit parts. MCC strongly encourages customers to purchase MCC parts either directly from MCC or from Authorized MCC Distributors who are listed by country on our web page cited below. Products customers buy either from MCC directly or from Authorized MCC Distributors are genuine parts, have full traceability, meet MCC's quality standards for handling and storage. MCC will not provide any warranty coverage or other assistance for parts bought from Unauthorized Sources. MCC is committed to combat this global problem and encourage our customers to do their part in stopping this practice by buying direct or from authorized distributors.