

Features

- Trench Power LV MOSFET Technology
- · High Speed Switching
- High Density Cell Design for Low R_{DS(on)}
- Epoxy Meets UL 94 V-0 Flammability Rating
- · Moisture Sensitivity Level 1
- Halogen Free."Green" Device(Note 1)
- Lead Free Finish/RoHS Compliant ("P" Suffix Designates RoHS Compliant. See Ordering Information)

Maximum Ratings

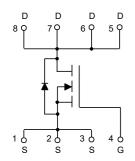
- Operating Junction Temperature Range: -55°C to +150°C
- Storage Temperature Range: -55°C to +150°C
- Thermal Resistance: 50°C/W Junction to Ambient(Note 2)

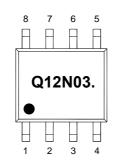
Parameter	Symbol	Rating	Unit	
Drain-Source Voltage		V _{DS}	30	V
Gate-Source Volltage		V _{GS}	±20	V
Continuous Drain Current	T _A =25°C	- I _D	12	Α
	T _A =70°C		9.6	Α
Pulsed Drain Current (Note 3)		I _{DM}	50	Α
Total Power Dissipation		P _D	2.5	W

Note:

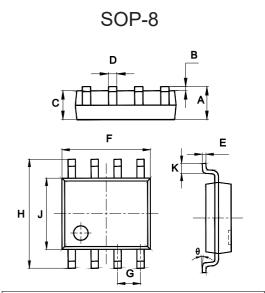
- 1.Halogen free "Green" products are defined as those which contain <900ppm bromine , <900ppm chlorine (<1500ppm total Br + Cl) and <1000ppm antimony compounds.
- 2. The Value of R θ JA is Measured with the Device Mounted on 1in2 FR-4 Board with 2oz. Copper, in a Still Air Environment with TA=25°C.
- 3.Pulse Test: Pulse Width≤300µs,Duty Cycle ≤2%.

Internal Structure and Marking Code



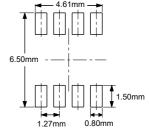


N-CHANNEL MOSFET



DIMENSIONS					
DIM	INC	HES	MM		NOTE
DIIVI	MIN	MAX	MIN	MAX	INOTE
Α	0.053	0.069	1.35	1.75	
В	0.004	0.010	0.10	0.25	
С	0.053	0.061	1.35	1.55	
D	0.013	0.020	0.33	0.51	
E	0.007	0.010	0.17	0.25	
F	0.185	0.200	4.70	5.10	
G	0.050		1.270		TYP.
Н	0.228	0.244	5.80	6.20	
J	0.150	0.157	3.80	4.00	
K	0.016	0.050	0.40	1.27	
θ	0°	8°	0°	8°	

Suggested Solder Pad Layout



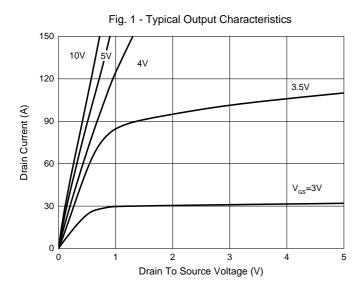


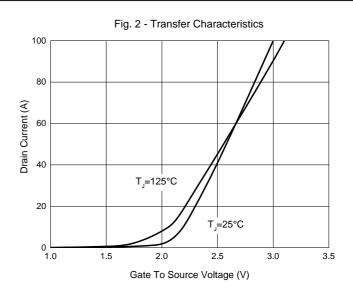
Electrical Characteristics @ 25°C (Unless Otherwise Specified)

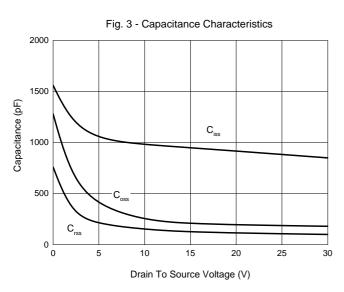
Parameter	Symbol	Test Conditions	Min	Тур	Max	Unit
Static Characteristics				•	1	
Drain-Source Breakdown Voltage	V _{(BR)DSS}	V _{GS} =0V, I _D =250μA	30			V
Gate-Source Leakage Current	I _{GSS}	V _{DS} =0V, V _{GS} =±20V			±100	nA
Zero Gate Voltage Drain Current	I _{DSS}	V _{DS} =60V, V _{GS} =0V			1	μA
Gate-Threshold Voltage	V _{GS(th)}	$V_{DS}=V_{GS}$, $I_{D}=250\mu A$	1	1.5	2.5	V
Drain-Source On-Resistance	Ь	V _{GS} =10V, I _D =8A	9 12		0	
	$R_{DS(on)}$	V _{GS} =4.5V, I _D =6A		11	15	mΩ
Diode Forward Voltage	V _{SD}	V _{GS} =0V, I _S =12A		0.85	1.2	V
Continuous Body Diode Current	Is				12	Α
Dynamic Characteristics						
Input Capacitance	C _{iss}			950		pF
Output Capacitance	C _{oss}	V_{DS} =15V, V_{GS} =0V,f=1MHz		204		
Reverse Transfer Capacitance	C _{rss}			121		
Total Gate Charge	Q _g			28		
Gate-Source Charge	Q_{gs}	V _{DS} =15V,V _{GS} =10V,I _D =12A		7		nC
Gate-Drain Charge	Q_{gd}			5		
Turn-On Delay Time	t _{d(on)}			8.3		
Turn-On Rise Time	t _r	V_{GS} =10V, V_{DD} =20V, I_{D} =2A, R_{L} =1 Ω		14.9		
Turn-Off Delay Time	t _{d(off)}	R_{GEN} =3 Ω		16		- ns
Turn-Off Fall Time	t _f			6.5		

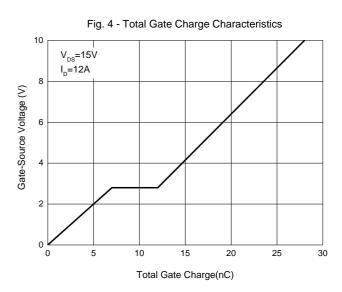


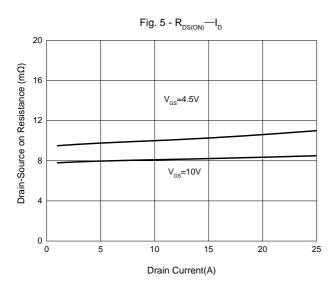
Curve Characteristics

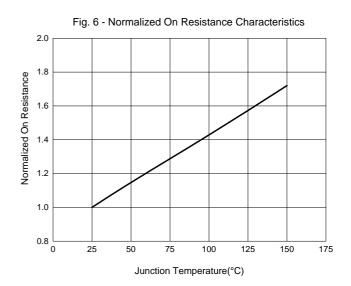














Ordering Information

Device	Packing
Part Number-TP	Tape&Reel: 4Kpcs/Reel

IMPORTANT NOTICE

Micro Commercial Components Corp. reserves the right to make changes without further notice to any product herein to make corrections, modifications, enhancements, improvements, or other changes. **Micro Commercial Components Corp**. does not assume any liability arising out of the application or use of any product described herein; neither does it convey any license under its patent rights, nor the rights of others. The user of products in such applications shall assume all risks of such use and will agree to hold **Micro Commercial Components Corp**, and all the companies whose products are represented on our website, harmless against all damages. **Micro Commercial Components Corp**, products are sold subject to the general terms and conditions of commercial sale, as published at

https://www.mccsemi.com/Home/TermsAndConditions.

LIFE SUPPORT

MCC's products are not authorized for use as critical components in life support devices or systems without the express written approval of Micro Commercial Components Corporation.

CUSTOMER AWARENESS

Counterfeiting of semiconductor parts is a growing problem in the industry. Micro Commercial Components (MCC) is taking strong measures to protect ourselves and our customers from the proliferation of counterfeit parts. MCC strongly encourages customers to purchase MCC parts either directly from MCC or from Authorized MCC Distributors who are listed by country on our web page cited below. Products customers buy either from MCC directly or from Authorized MCC Distributors are genuine parts, have full traceability, meet MCC's quality standards for handling and storage. MCC will not provide any warranty coverage or other assistance for parts bought from Unauthorized Sources. MCC is committed to combat this global problem and encourage our customers to do their part in stopping this practice by buying direct or from authorized distributors.