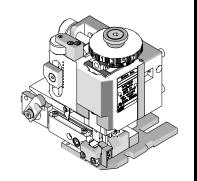


FineAdjust Applicator **Specification Sheet** Part No. 63860-6000



FEATURES

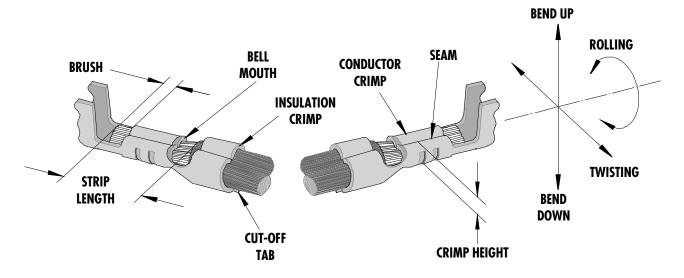
- Directly adapts to most automatic wire processing machines
- Quick punch removal with the push of a button for fast and easy tooling change
- Applicator designed to industry standard mounting and shut height 135.80mm (5.346")
- Quick set-up time; plus the crimp height, track and feed adjustments can be set without removing the applicator from the press
- Fine adjustment allows users to achieve target with little effort by adjusting in increments of .015mm (.0006") for conductor crimp height and .063mm (.0025") for insulation height
- Independent adjustment rings allow users to quickly adjust the conductor or insulation crimp height without affecting each other

SCOPE

Products: 2.50mm (.098") Pitch Splash Proof Crimp Terminal, 20-22 AWG.

Terminal Series No.	Terminal Order No.	Wire Size		Insulation Diameter		Strip Length	
		AWG	mm²	mm	ln.	mm	ln.
50038	50038-8000	20-22	0.50-0.35	1.50-1.90	.059-075	2.00-2.50	.078098
50039	50039-8000	20-22	0.50-0.35	1.50-1.90	.059-075	2.00-2.50	.078098

DEFINITION OF TERMS



The above terminal drawing is a generic terminal representation. It is not an image of a terminal listed in the scope.

Doc No. ATS-638606000 Release Date: 07-27-00 **UNCONTROLLED COPY** Page 1 of 5 Revision Date: 01-03-07

CRIMP SPECIFICATION

Terminal Series No.	Bell n	nouth	Cut-off 1	Tab Max.	Conductor Brush		
Terminal Series No.	mm	ln.	mm	ln.	mm	ln.	
50038	0.00-0.30	.000012	0.30	.012	0.10-0.90	.004035	
50039	0.00-0.30	.000012	0.30	.012	0.10-0.90	.004035	

	Bend up Bend down		Twist	Roll	Punch Width mm (Ref)			Seam	
Terminal Series No.			I WISI KOII		Conductor		Insulation		
	Degree	Degree (Max)		Degree (Max)		In	mm	In	Seam shall not be open
50038	2	0	3	10	1.40	.055	1.80	.070	and no wire allowed out
50039	2	0	3	10	1.40	.055	1.80	.070	of the crimping area

After crimping, the conductor profile should measure the following.

Terminal Order No.	Wire Size		Conductor C	Pull Force Min.		
reminal Order No.	AWG	mm²	mm	ln.	N	Lb.
50038-8000	20	0.50	0.96-1.06	.038042	53.3	12.0
20020-0000	22	0.35	0.94-0.99	.037039	48.9	11.0
50039-8000	20	0.50	0.96-1.06	.038042	53.3	12.0
J0037-0000	22	0.35	0.94-0.99	.037039	48.9	11.0

Pull Force should be measured with no influence from the insulation crimp.

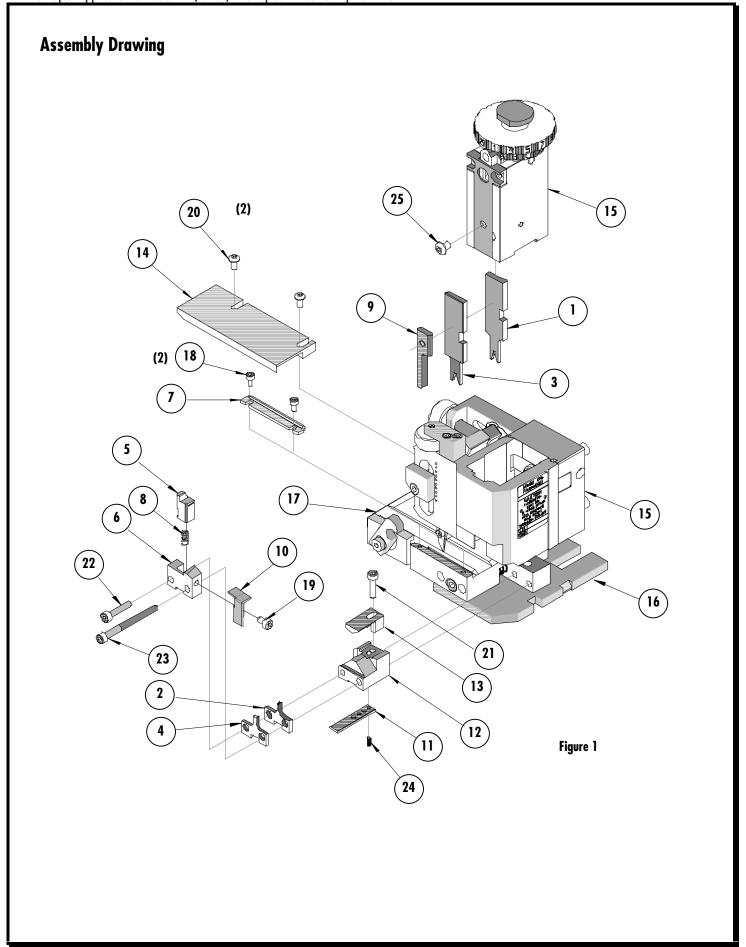
The above specifications are guidelines to an optimum crimp.

Doc No. ATS-638606000 Revision: C Release Date: 07-27-00 Revision Date: 01-03-07

PARTS LIST

FineAdjust Applicator 63860-6000									
Item	Order No	3 3							
Perishable Tooling									
	63860-6070	63860-6070	Tool Kit (All "Y" Items)	REF					
1	63444-1407	63444-1407	Conductor Punch	1 Y					
2	63445-1431	63445-1431	Conductor Anvil	1 Y					
3	63446-1808	63446-1808	Insulation Punch	1 Y					
4	63445-1810	63445-1810	Insulation Anvil	1 Y					
5	63443-0002	63443-0002	Cut-Off Plunger	1 Y					
6	63443-0012	63443-0012	Front Plunger Retainer	1 Y					
		Other Con	iponents						
7	11-18-4083	60707-8	Front Cover	1					
8	11-24-1067	4996-4	Cut-off Plunger Spring	1					
9	11-40-4039	8302-5	Front Plunger Striker	1					
10	63443-0009	63443-0009	Scrape Chute	1					
11	63443-0021	63443-0021	Lower Tooling Key	1					
12	63443-2406	63443-2406	Anvil Mount	1					
13	63443-4005	63443-4005	Wire Stop	1					
14	63443-6003	63443-6003	Rear Cover	1					
Frame									
15	63800-4901	63800-4901	Тор	1					
16	63801-3281	63801-3281	Base	1					
17	63801-4650	63801-4650	Track	1					
	Hardware								
18	N/A	N/A	M3 by 6 Long SHCS	2**					
19	N/A	N/A	M4 by 6 Long SHCS]**					
20	N/A	N/A	M4 by 12 Long BHCS	2**					
21	N/A	N/A	M4 by 16Lg SHCS]**					
22	N/A	N/A	M4 by 20 Long SHCS]**					
23	N/A	N/A	M4 by 50 Long SHCS]**					
24	N/A	N/A	3mm by 6 Long Roll Pin]**					
25	N/A	N/A	#10-32 by 1/4"Long BHCS]**					
**	** Available from an industrial supply company such as MSC (1-800-645-7270).								

Doc No. ATS-638606000 Revision: C Release Date: 07-27-00 Revision Date: 01-03-07



Doc No. ATS-638606000 Revision: C Release Date: 07-27-00 Revision Date: 01-03-07

NOTES

- Molex recommends an extra perishable tooling kit be maintained at your facility.
- Verify tooling alignment by manually cycling the press and Applicator before crimping under power. Check that all screws are tight.
- Slugs, Terminals, Dirt and Oil should be kept clear of work area.
- Wear safety glasses at all times.
- 5. For recommended maintenance refer to the FineAdjust Manual.

CAUTION: This applicator should only be used in a press with a shut height of 135.8mm (5.346"). Tooling damage could result at a lower setting.

CAUTION: To prevent injury never operate this Applicator without the guards supplied with the press or wire-processing machine in place. Reference the press or wire processing manufacturer's instruction manual.

CAUTION: Molex crimp specifications are valid only when used with Molex terminals, applicators and tooling.

Americas Headquarters Lisle, Illinois 60532 U.S.A. 1-800-78MOLEX amerinfo@molex.com

Far East North Headquarters Yamato, Kanagawa, Japan 81-462-65-2324 feninfo@molex.com

Revision Date: 01-03-07

Far East South Headquarters Jurong, Singapore 65-6-268-6868 fesinfo@molex.com

European Headquarters Munich, Germany 49-89-413092-0 eurinfo@molex.com

Lisle, IL 60532 U.S.A. 630-969-4550 Fax: 630-969-1352

2222 Wellington Ct.

Corporate Headquarters

Visit our Web site at http://www.molex.com

Doc No. ATS-638606000 Release Date: 07-27-00 **UNCONTROLLED COPY** Page 5 of 5

Revision: C