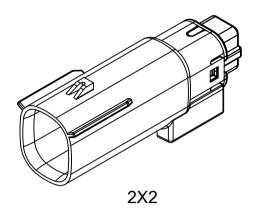
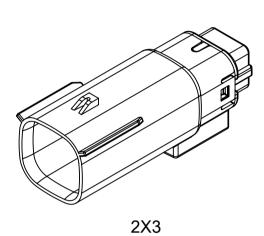
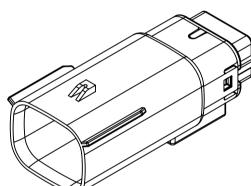
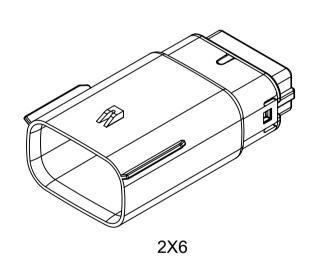
TABLE OF CONTENTSSHEET NO.SHEET DESCRIPTION1NOTES AND BOM2CONFIGURATIONS3-4KEY CONFIGURATIONS5BLADE SEALED ASSEMBLY6SYSTEM PACKAGING7BACKSHELL NOTES8BACKSHELL		10		17	10		13					
SHEET NO.SHEET DESCRIPTION1NOTES AND BOM2CONFIGURATIONS3-4KEY CONFIGURATIONS5BLADE SEALED ASSEMBLY6SYSTEM PACKAGING7BACKSHELL NOTES8BACKSHELL	[—										
1NOTES AND BOM2CONFIGURATIONS3-4KEY CONFIGURATIONS5BLADE SEALED ASSEMBLY6SYSTEM PACKAGING7BACKSHELL NOTES8BACKSHELL												
2CONFIGURATIONS3-4KEY CONFIGURATIONS5BLADE SEALED ASSEMBLY6SYSTEM PACKAGING7BACKSHELL NOTES8BACKSHELL		SHEET NO.		SHEET DESCRIP								
3-4KEY CONFIGURATIONS5BLADE SEALED ASSEMBLY6SYSTEM PACKAGING7BACKSHELL NOTES8BACKSHELL		1		NOTES AND BO								
5BLADE SEALED ASSEMBLY6SYSTEM PACKAGING7BACKSHELL NOTES8BACKSHELL		2		CONFIGURATIC								
6 SYSTEM PACKAGING 7 BACKSHELL NOTES 8 BACKSHELL		3-4		KEY CONFIGURA								
7 BACKSHELL NOTES 8 BACKSHELL		5		BLADE SEALED ASS								
8 BACKSHELL		6		SYSTEM PACKAG	GING							
		7		BACKSHELL NO	TES							
		8		BACKSHELL								
9 BACKSHELL CONFIGURATIONS		9	B	ACKSHELL CONFIGU								

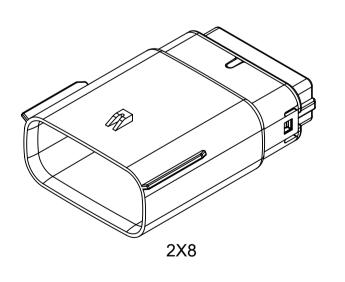


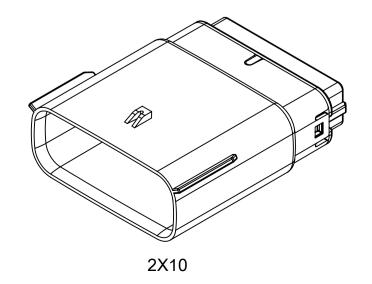












NOTES: VALI	D UNLESS	OTHERWISE	SPECIFIE

1. GENERAL:

14

- a. APPLICATION SPECIFICATION SEE: AS-33472-100 -CONTAINS: PRODUCT INTRODUCTION, PRODUCT SUMMARY, CONNECTOR ASSEMBLY, PACKAGING INFORMATION, CONNECTOR MATING, SERVICE INSTRUCTIONS, ELECTRICAL CONTINUITY CHECKING, CRIMPING, AND TROUBLESHOOTING. -DESIGNED TO MATE WITH RECEPTACLE SEALED ASSEMBLY AS SPECIFIED IN THE MATING CONNECTOR DRAWINGS CHART. *DENOTES DRAWINGS THAT CAN BE ACCESSED AT <http://ewcap.uscarteams.org/>. -ASSEMBLY SHIPPED WITH PLR IN PRE-LOCK POSITION (SEE PLR PRE-LOCK VIEW SHEET 5).
- b. PRODUCT SPECIFICATION SEE:
- -STANDARD CONFIGURATION: PS-33472-000 -UL V0 CONFIGURATION: TBD
- CONTAINS: PRODUCT INTRODUCTION, PRODUCT SUMMARY, RATINGS (CURRENT, TEMPERATURE, SEALING, AND FLAMMABILITY), TERMINALS, WIRE DIAMETER RANGE, PRODUCT VALIDATION, AND PRODUCT DEVIATIONS.
- c. PACKAGING SPECIFICATION PER MOLEX DRAWING: PK-31300-635 d. PARTS MUST BE IN COMPLIANCE TO MOLEX CHEMICAL SUBSTANCES FOR PRODUCTS AND PACKAGING SPECIFICATION: QEHS-699000-300 e. DATA MUST BE SUBMITTED UNDER THE MOLEX PART NUMBER TO IMDS
- (COMPANY ID#13255)
- 2. DESIGN MATERIALS:
- a. FOR BILL OF MATERIALS SEE:
- -STANDARD CONFIGURATION: SD-33482-0002 -UL V0 CONFIGURATION: SD-160084-0002
- 3. DESIGN GEOMETRY:
- a. THE 3-D CAD DATA IS BASIC (WITHOUT TOLERANCE) AND MASTER FOR THIS PART WITH THE EXCEPTION OF UNDERLINED DIMENSIONS. DIMENSIONAL INFORMATION NOT SHOWN ON THIS DRAWING IS DEFINED BY THE DATA FILE AT ITS LATEST REVISION. b. GEOMETRIC DIMENSIONS AND TOLERANCES PER ASME Y14.5M-2009 c. EDGES AND UNDIMENSIONED DETAILS PER ISO13715 d. CORNERS SHOWN AS SHARP TO BE R 0.2 MAX. e. LETTERING SHALL BE 0.15 MAX RAISED IN 0.25 MAX RECESS PAD. THIS INCLUDES RECYCLING CODE, CAVITY ID, VENDOR IDENTIFICATION,

- AND CUSTOMER MATERIAL NUMBER.
- f. VISUAL DEFECTS SHALL MEET COSMETIC STANDARD PS-45499-002 (Class B). g. LASER MARKING:
- 1. PART NUMBER
- 2. DAY OF THE YEAR
- 3. SHIFT
- 4. YEAR
- FOR ADDITIONAL INFORMATION SEE SECTION 5 UNDER PROCEDURES IN ES-34735-008.

DOCUMENT STATU	S P1	RELEA	SE DATE	2018/	02/16	22:02:26			
FORMAT: master-tb-prod-A1 REVISION: H DATE: 2017/1006 18		17	16			15	14	13	12

11	10	9	8	7	6	5
·						

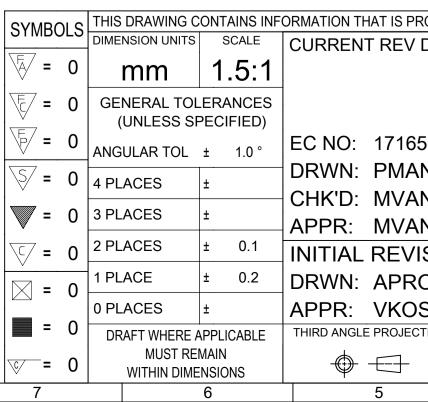
 \swarrow

IED

12

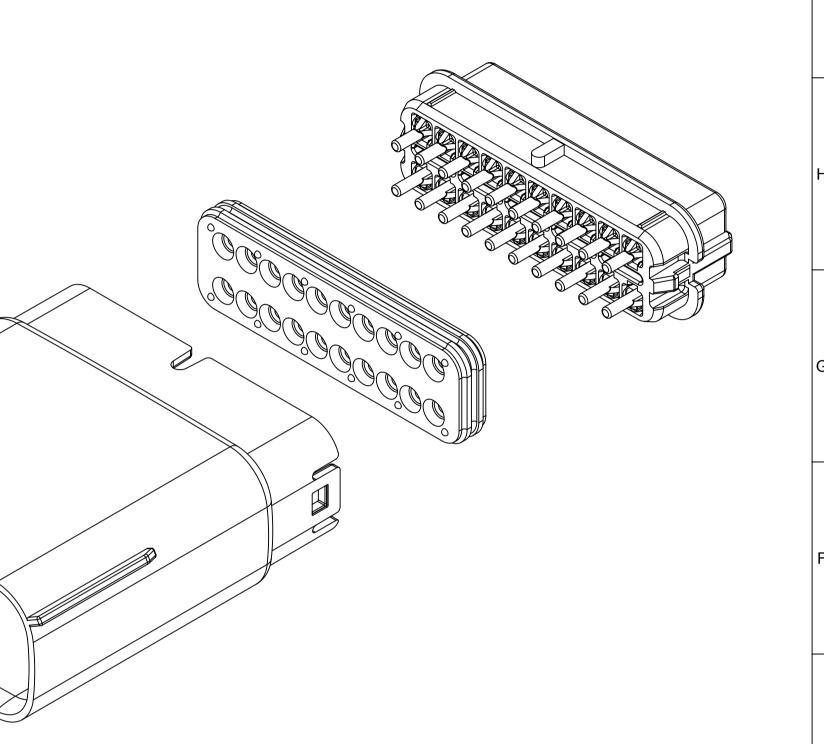
11

10

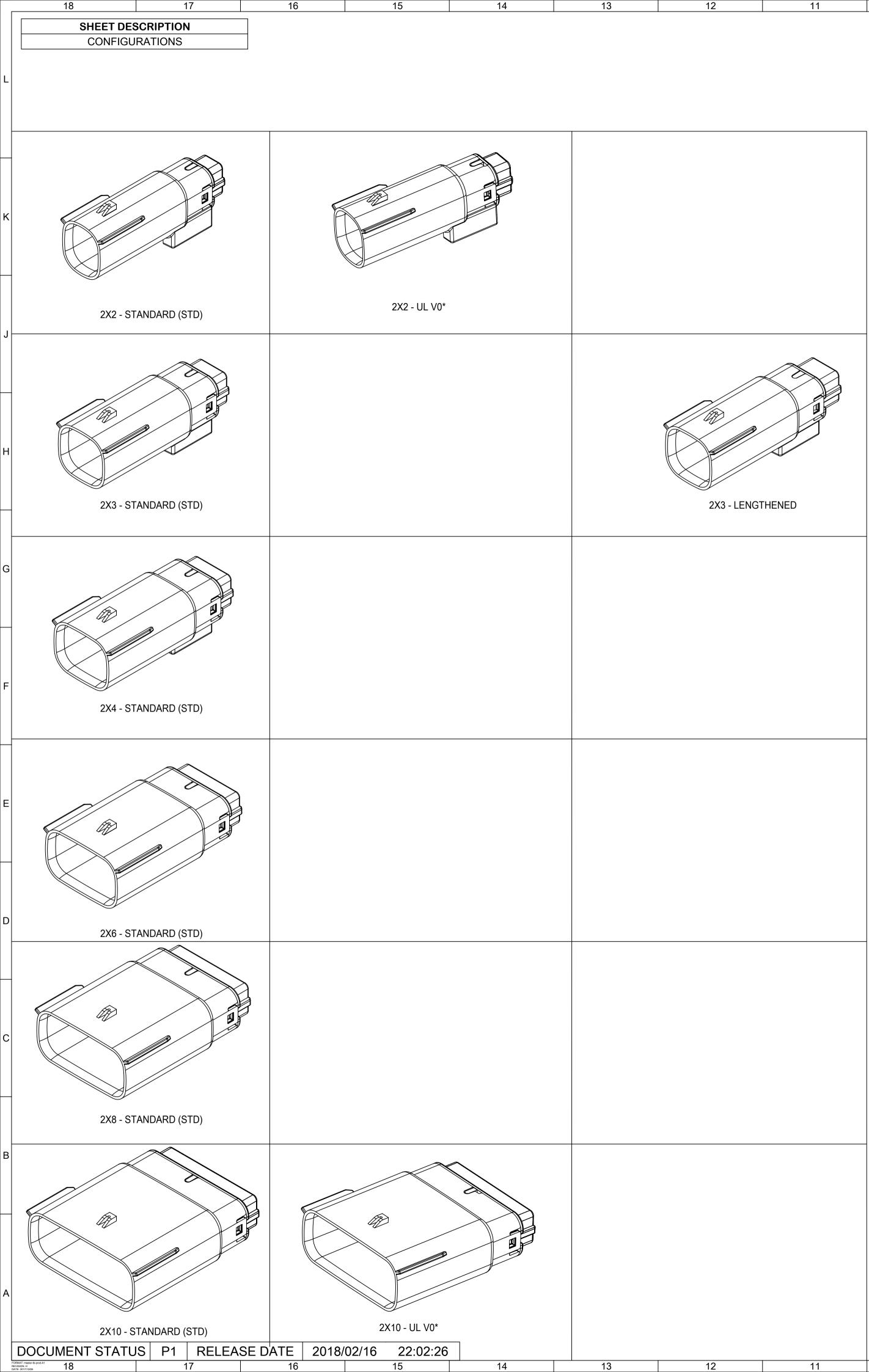


AP

		ſ	E2	ADE	DED MOLEX BAC	KSHELL I	DETAILS	6			
		-	E1	MIGRAT	ED FROM COCR DXF F		D IMPO	RTED	D		
		-	E		D CHARTED DIN (4, 2X6 AND 2X8			X2,			
			D	MINO	R GEOMETRY C	HANGE F	OR UL	V0			
			C3		ADD 2	2X4					
			C2		ADD 2	2X3					
			C1		ADD UL V0 CON	FIGURATI	ONS				
			С		ADD 2	2X8			C		
			B1	B1 ADD 2X6 BACKSHELL INFO							
IN	ISPECTION N	UMBER LOG	В		ADD 2	2X6					
	AST NUMBER DDED:	: 9	А	A INITIAL RELEASE							
	EMOVED:	-	REV		REV DESC	RIPTION					
ROPRIE	TARY TO MOLEX		CHNOLOGIES	, LLC AND SHO	OULD NOT BE USED V	VITHOUT WR	ITTEN PEI	RMISSION			
DES	C:			n	nole	X			В		
650					MX150 BLAD	E			-		
	NATHAC AMBROU	2018/01/03 2018/02/16	DL	JAL ROW S	SEALED ASSE	MBLY MA	AT SEA	L			
NSL	AMBROU	2018/02/16		PRODU	CT CUSTOME	R DRAW	ING				
'ISIO	N:							REVISION			
ROFF DSHY		2014/04/28 2014/05/14	$ S_{1} - 33/87 - 0001 PSD 00$			001	E2	A			
CTION	DRAWING	SERIES	MATERIAL NU	JMBER	CUSTOMER		SHEET	TNUMBER			
	A1-SIZE	33482	GENERAL MARKET 1 OF				F 11				
	4		3		2		1		-		



1
NECTOR DRAWINGS
MOLEX INLINE
SD-33472-0001



11 10 9 8 7 6 5 4 3 2 1

UL VO UNIQUE FEATURE Partial1 SCALE 10:1

10 9

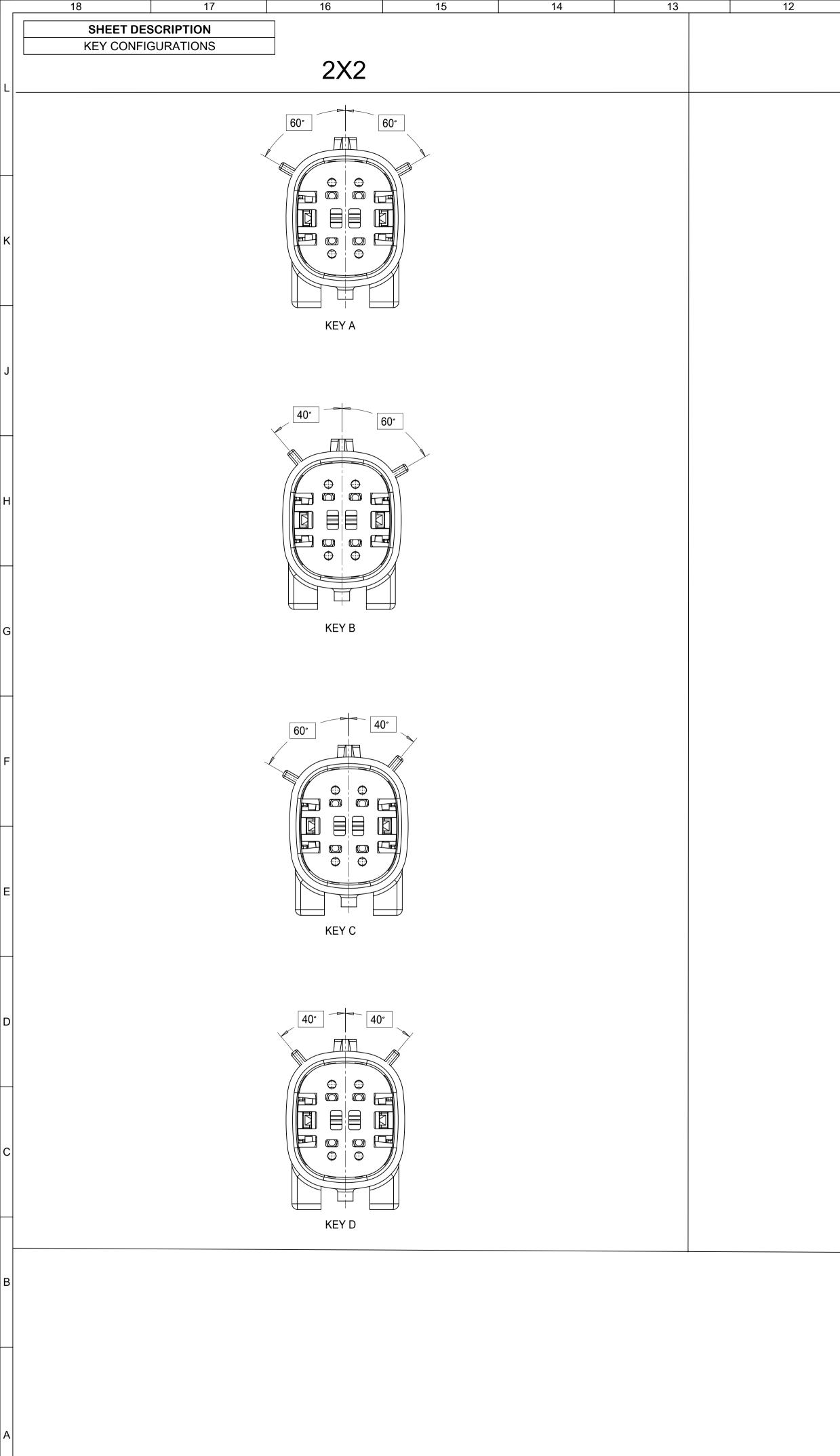
8

SYMBO) S	THIS	DRAWING C	ONT	AINS INF	ORMATION TI	HAT IS PRO
		DIME	NSION UNITS		SCALE	CURREN	T REV D
	0		mm	1	.5:1		
E =	0	-	NERAL TOL UNLESS SF				
F / =	0	ANG	ULAR TOL	±	1.0 °		171650
<u></u>	0	4 PI	ACES	±		DRWN:	PMAN
v v v v v v v v v v v v v v v v v v v	-					CHK'D:	MVAN
= 🕷	0	3 PL	ACES	±		APPR:	MVAN
C =	0	2 PL	ACES	±	0.1	INITIAL	REVIS
=	0	1 PL	ACE	±	0.2	DRWN:	APRO
	•	0 PL	ACES	±		APPR:	VKOS
=	0	DR	AFT WHERE A	\PPL	ICABLE	THIRD ANGLI	E PROJECTIO
=	0		MUST RE WITHIN DIME			\oplus	\square
7				6			5

OPRIE	TARY TO MOLEX	ELECTRO	NIC TEC	CHNOLOGIES, LLC AN	ND SHO	OULD NOT BE USED V	VITHOUT WR	ITTEN PER	RMISSION	ł		
DESC):]		
					M	nnia						
						nole	7					
- 0							_					
50					MX150 BLADE							
NJU	NATHAC	2018/0	1/03	DUAL ROW SEALED ASSEMBLY MAT SEAL								
NSL	AMBROU	2018/0	2/16	6								
NSL	AMBROU	2018/0	2/16	PR	ODU	CT CUSTOME	R DRAW	ING		1		
SIO	N:			DOCUMENT NUMBER				DOC PART	REVISION			
OFF	ТТ	2014/	04/28			0 0 0 0 1						
SHY		2014/		SD-3	348	2-0001	PSD	001	E2			
	DRAWING	SERIE		MATERIAL NUMBER		CUSTOMER		SHEET	NUMBER	-		
	A1-SIZE	334	82			GENERAL M	ARKET	2 0	F 11			
	4			3		2		1		1		

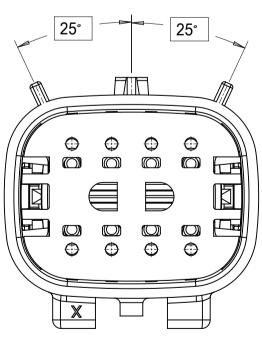
SEE NOTE 2a FOR MORE INFORMATION

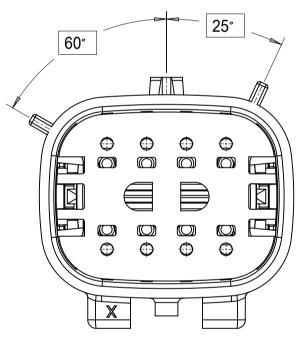
* MINOR GEOMETRY CHANGE THAN STANDARD CONFIGURATION.

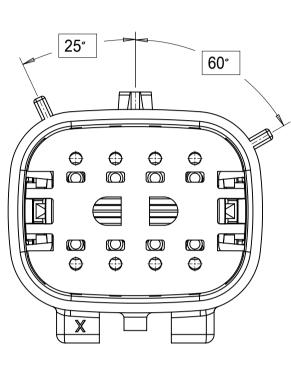


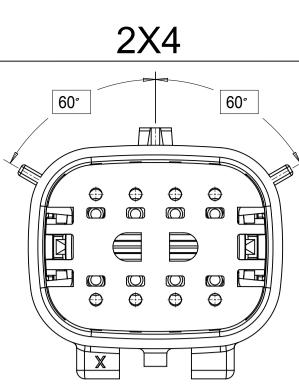
DOCUMENT STA	TUS P1		SE DATE	2018/	02/16	22:02:26			
REVISION: H DATE: 2017/10/06 18		17	16			15	14	13	12

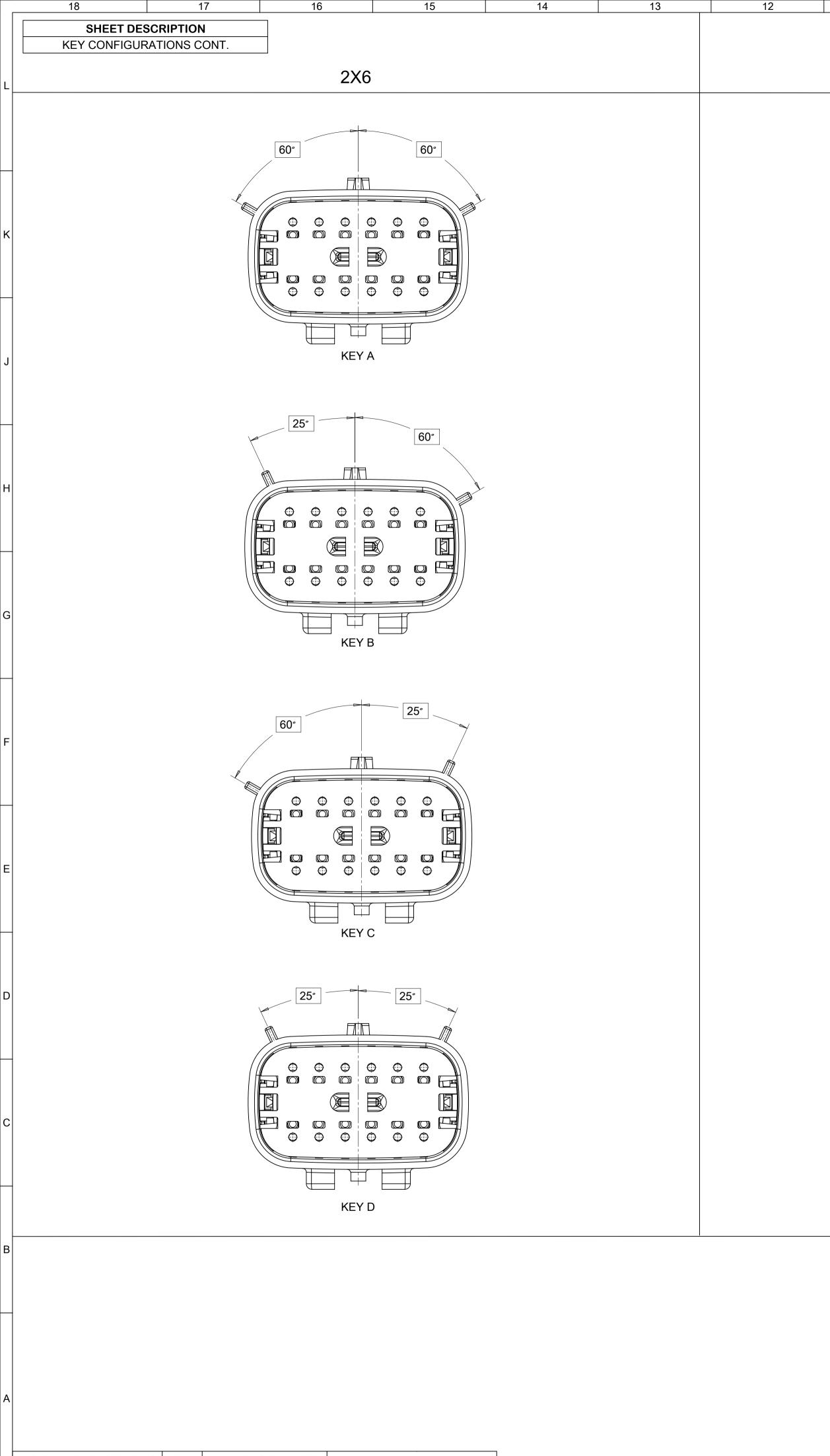
2X3	2X4
25 60 C C C C C C C C C C C C C C C C C C C	
60° C C C C C C C C C C C C C C C C C C C	
2 11 10 9	SYMBOLS THIS DRAWING CONTAINS INFORMATION THAT IS PROPRIETARY TO MOLEX ELECTRONIC TECHNOLOGIES, LLC AND SHOULD NOT BE USED WITHOUT WRITTEN PERMISSION Image: State internation of the internatinternation of the internation of the internated of the internatio



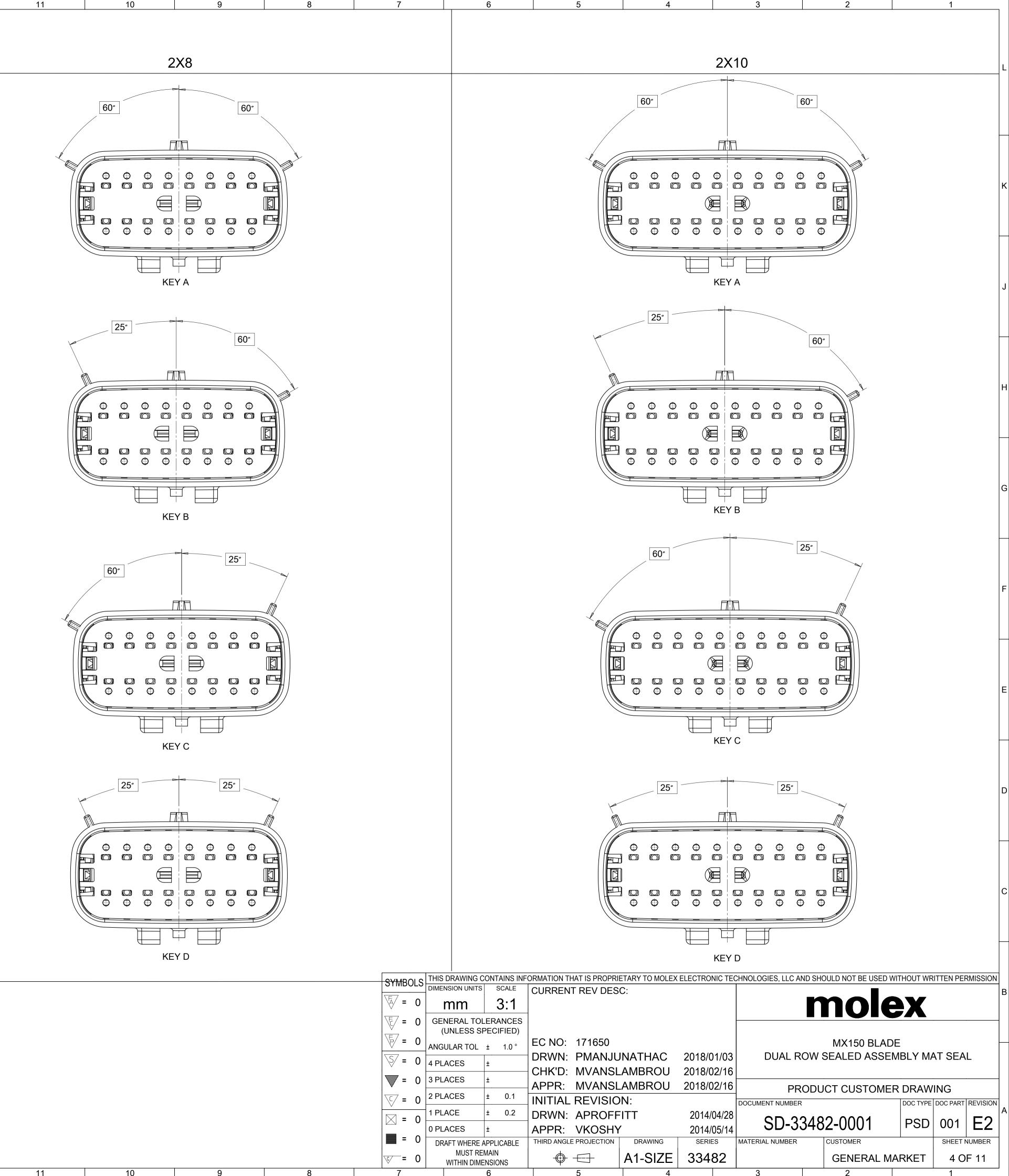








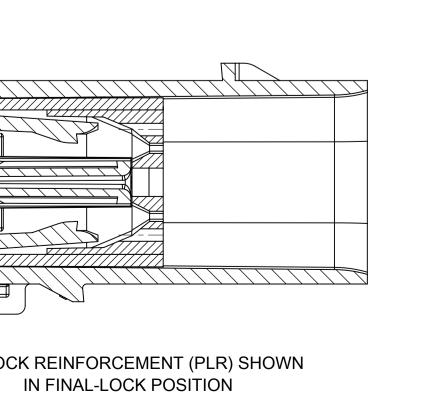
	MENT STATU	IS P1	RELEA	SE DATE	2018/	02/16	22:02:26			
FORMAT: master-tb-prod-A1 REVISION: H DATE: 2017/10/06	18	1	7	16			15	14	13	12



J	OPTIONAL LASER MARKING ON THIS SURFACE SEE NOTE 3g.	\square
н		
G		4X DIM B DIM A MAX 2
F		
E		
D		
С		
В		
A	PRIMARY LOCK REINFORCEMENT (PLR) SHOWN IN PRE-STAGED POSITION SECTION W-W	PRIMARY LOCK R
	DOCUMENT STATUS P1 RELEASE DATE 2018/02/16 22:02:26 OPENAT: matered-prod-A1 18 17 16 15 14	4 13 12

18 17 16 15 14 13 12 SHEET DESCRIPTION BLADE SEALED ASSEMBLY





10

SECTION V-V

11

			2X3 LENGTHENED 2X4 2X6 2X8 2X10	36.54 1.75		54.45 2 54.45 2 54.45 2	22.23 22.23 22.23
				ØDIM (— MIN PASS-1 WITH NO CLEA	rhru (9		К
		V		`	TERMIN/ POSITIOI		J
	U 10 20						
	LAST						H
	TERMINAL – POSITION		R VIEW RNESS SIDE)				G
							F
							E
							D
							с
SYMBOLS THIS DRAWING CONTAINS INF DIMENSION UNITS SCALE THIS DRAWING CONTAINS INF DIMENSION UNITS SCALE THIS DRAWING CONTAINS INF DIMENSION UNITS SCALE THIS DRAWING CONTAINS INF	ORMATION THAT IS PROPRIETARY	TO MOLEX ELECTRONIC TEC		NOT BE USED WIT		ITEN PER	MISSION
\checkmark \bigcirc	EC NO: 171650 DRWN: PMANJUNAT CHK'D: MVANSLAMB			IX150 BLADE		T SEAL	
$\begin{array}{c} & & \\ \hline \\ \hline$		2014/04/28 2014/05/14 AWING SERIES	DOCUMENT NUMBER SD-33482- MATERIAL NUMBER CUS	0001	DOC TYPE	OOC PART I 001 SHEET N	E2
Image: Second stateImage: Second stateImage: Second stateWITHIN DIMENSIONSImage: Second stateImage: Second sta	● - ← A1- 5	SIZE 33482	G 3	ENERAL MAI	KKEI	5 OF 1	- 11

4

1

DIMENSIONS

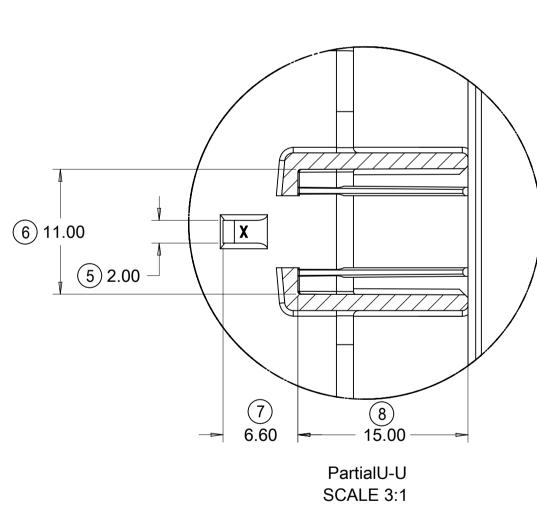
A B C D E 15.54 1.75 24.40 54.45 22.23

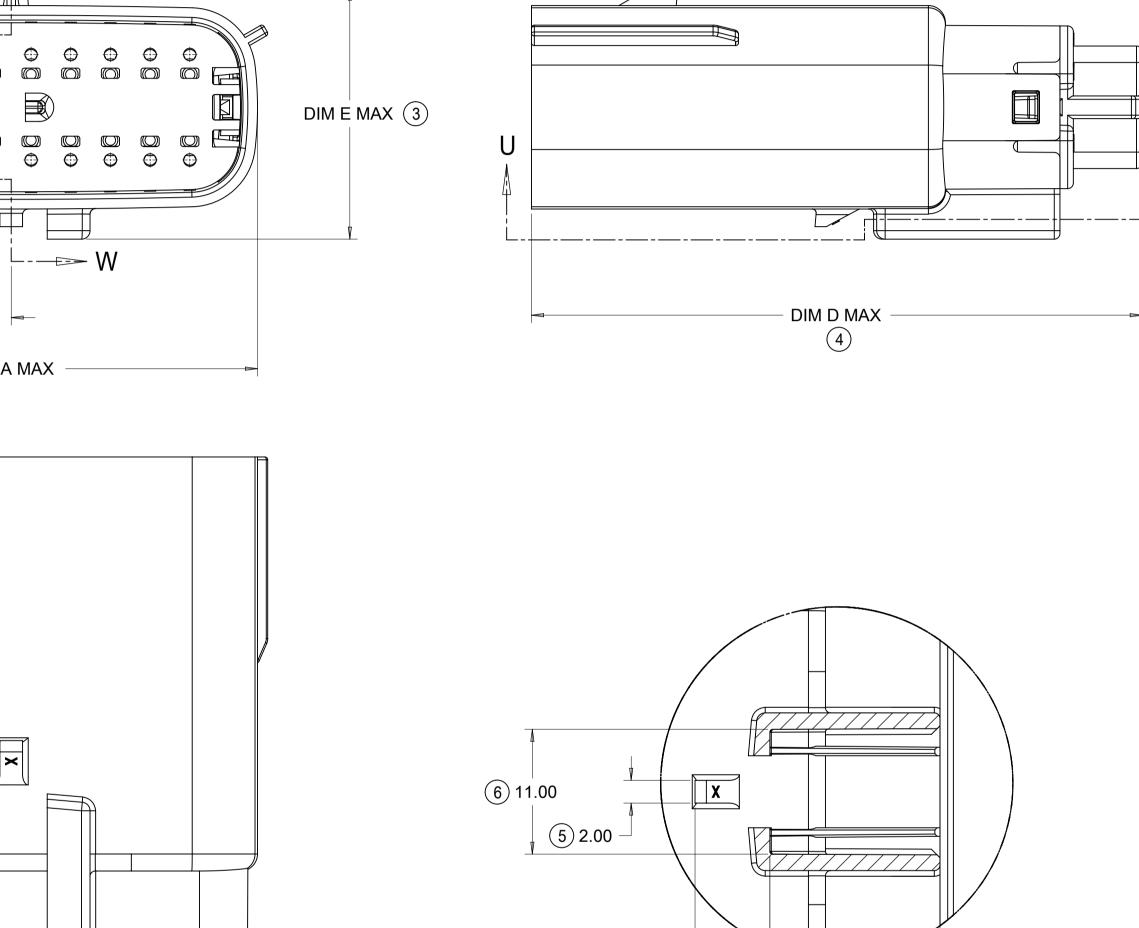
CHARTED DIMENSION

2X3 STANDARD 19.04 3.50 26.21 54.45 22.23 2X3 LENGTHENED 19.04 3.50 26.21 56.45 22.23

DESCRIPTION

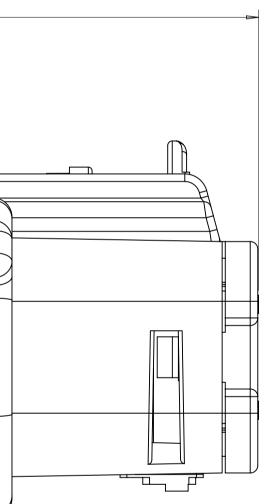
2X2



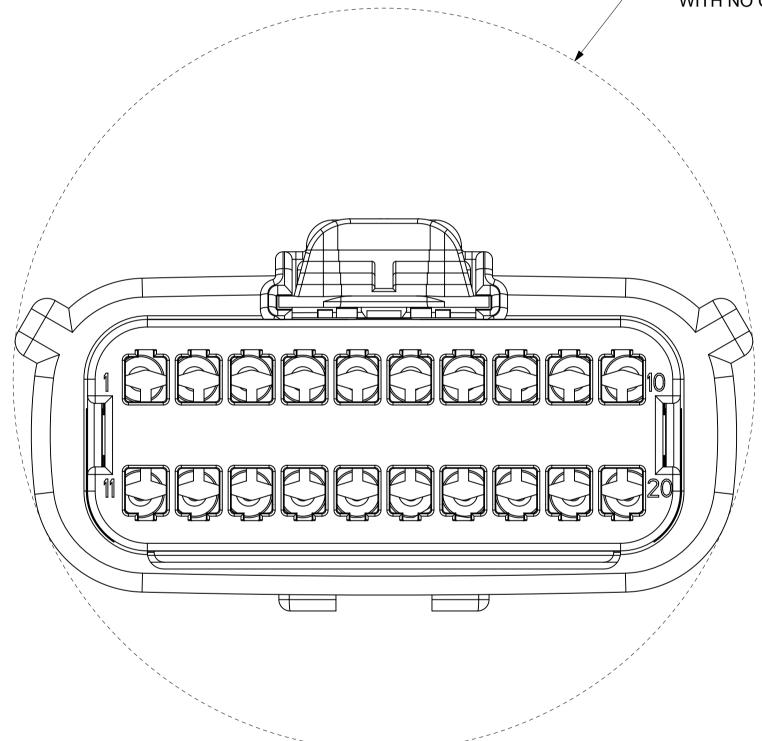


	Г	18		17		16	15	14	13	12
	K									
	J									
	н									
	G				▼			— (DIM K) OVER	RALL MATED SYSTEM	
	F									
					C .					
DOCUMENT STATUS P1 RELEASE DATE 2018/02/16 22:02:26	E									
DOCUMENT STATUS P1 RELEASE DATE 2018/02/16 22:02:26										
DOCUMENT STATUS P1 RELEASE DATE 2018/02/16 22:02:26										
DOCUMENT STATUS P1 RELEASE DATE 2018/02/16 22:02:26										
B A DOCUMENT STATUS P1 RELEASE DATE 2018/02/16 22:02:26	D									
B A DOCUMENT STATUS P1 RELEASE DATE 2018/02/16 22:02:26										
B A DOCUMENT STATUS P1 RELEASE DATE 2018/02/16 22:02:26										
B A DOCUMENT STATUS P1 RELEASE DATE 2018/02/16 22:02:26										
A DOCUMENT STATUS P1 RELEASE DATE 2018/02/16 22:02:26	с									
A DOCUMENT STATUS P1 RELEASE DATE 2018/02/16 22:02:26										
A DOCUMENT STATUS P1 RELEASE DATE 2018/02/16 22:02:26										
A DOCUMENT STATUS P1 RELEASE DATE 2018/02/16 22:02:26										
A DOCUMENT STATUS P1 RELEASE DATE 2018/02/16 22:02:26	P									
DOCUMENT STATUS P1 RELEASE DATE 2018/02/16 22:02:26	Ы									
DOCUMENT STATUS P1 RELEASE DATE 2018/02/16 22:02:26										
DOCUMENT STATUS P1 RELEASE DATE 2018/02/16 22:02:26										
DOCUMENT STATUS P1 RELEASE DATE 2018/02/16 22:02:26										
DOCUMENT STATUS P1 RELEASE DATE 2018/02/16 22:02:26										
	A									
						I				
			NT STATU						13	12

	1 10	<u>^</u>	^		<u> </u>	-
1 11	10				ĥ	6
	1 10	9	0	1 1	D	



11 10 9

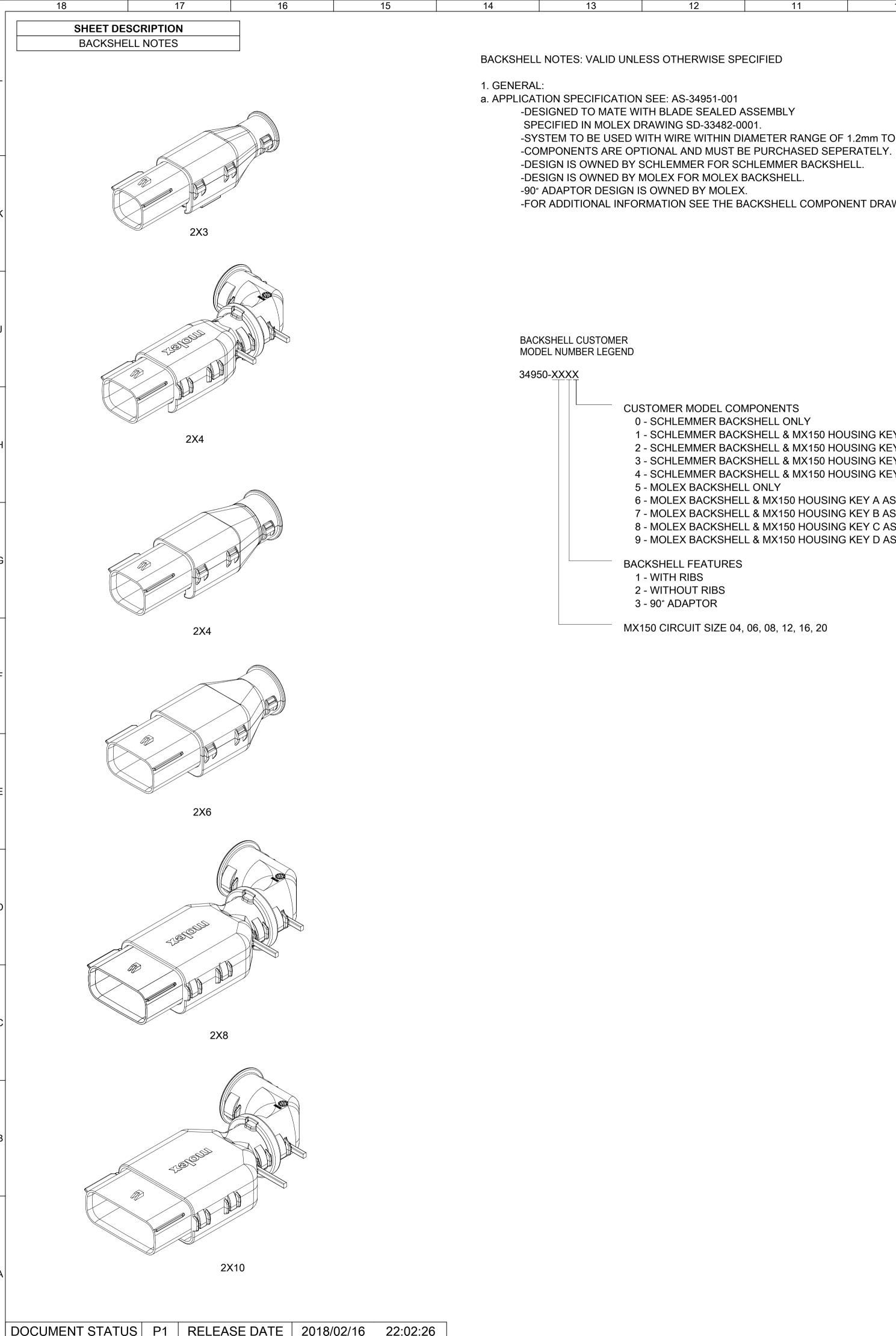


SYMBOLS	THIS	DRAWING C	CON	TAINS INFO	ORMATION T	HAT IS PROPRI	ETARY TO MOLEX	ELECTRO	VIC TEC	CHNOLOGIES, LLC AI	ND SH	OULD NOT BE USED V	VITHOUT WF	RITTEN PEI	RMISSION	1
		NSION UNITS		SCALE	CURREN	T REV DES	C:									E
		mm		4:1							n	nole				
F = 0		NERAL TOI (UNLESS SI												<u>.</u>		-
F = 0	ANG	ULAR TOL	±	1.0 °	EC NO:	171650						MX150 BLAD				_
$\boxed{5} = 0$	4 PL	ACES	±		DRWN:		NATHAC	2018/0			OW :	SEALED ASSE	MBLY M	AT SEA	Ĺ	
= 0	3 PL	ACES	±		CHK'D:			2018/0								_
$\sqrt[\mathbf{v}]{\mathbf{v}} = 0$	2 PL	ACES	±	0.1	APPR:			2018/0	2/10	PR	ODU	ICT CUSTOME				
V - U		4.05	<u> </u>	0.0		REVISIO				DOCUMENT NUMBER			DOC TYPE	DOC PART	REVISION	1
= 0		ACE	±	0.2	DRWN:	APROFF	ITT	2014/	04/28	2 0 2	ονα	32-0001		001	E2	ľ
	0 PL	ACES	±		APPR:	VKOSHY	/	2014/	05/14	30-3	54C	52-000 I	PSD	001		
= 0	DR	AFT WHERE /	APPL	ICABLE	THIRD ANGL	E PROJECTION	DRAWING	SERIE	S	MATERIAL NUMBER		CUSTOMER		SHEET	NUMBER	
— = 0		MUST RE WITHIN DIME			\oplus		A1-SIZE	334	82			GENERAL M	ARKET	6 0	F 11	
7			6			5	4			3		2		1		-

DESC):			molex							
50						MX150 BLAD	ЭE			L	
NJU	NATHAC	2018/0	1/03	DUAL ROW SEALED ASSEMBLY MAT SEAL							
NSL	AMBROU	2018/0	2/16								
NSL	AMBROU	2018/0	2/16	PR	ODU	CT CUSTOME	R DRAW	ING			
SIO	N:			DOCUMENT NUMBER			DOC TYPE	DOC PART	REVISION	1	
OFF	ITT	2014/	04/28	<u>ر</u> می	ονα	2-0001		001	F2	^	
SHY		2014/	05/14	30-30	040	2-000 I	PSD	001			
TION	DRAWING	SERIE	ES	MATERIAL NUMBER		CUSTOMER		SHEET	NUMBER	1	
	A1-SIZE	334	82	2 GENERAL MARKET				6 OF 11			
	4			3 2						•	

ØDIM L ─ MIN PASS-THRU WITH NO CLEARANCE

	CH	ARTED DIMENSION			
СКТ	BLADE	RECEPTACLE	DIME	NSIONS	
	CONFIGURATION	CONFIGURATION	K	L	
		W/O CLIPSLOT	72.78	28.00	
2X2	STANDARD	W/ CLIPSLOT	72.78	28.50	
		LENGTHENED	77.21	28.00	
		W/O CLIPSLOT	70 70	28.00	
0220	STANDARD	W/ CLIPSLOT	72.78	30.50	
2X3		W/O CLIPSLOT	74.70	28.00	
	LENGTHENED	W/ CLIPSLOT	74.79	30.50	
2X4	STANDARD	W/O CLIPSLOT	70 70	29.50	
		W/ CLIPSLOT	72.78	31.50	
0)/0		W/O CLIPSLOT	70 70	05 50	
2X6	STANDARD	W/ CLIPSLOT	72.79	35.58	
0)/0		W/O CLIPSLOT	70.07	10.05	
2X8	STANDARD	W/ CLIPSLOT	72.67	42.25	
2X10	STANDARD	STANDARD	72.78	49.05	



DOCUMENT STATU	15 P1		SEDATE 2	2018/02/16	22:02:26			
ИТ: master-lb-prod-A1 ION: H 2017/10/06 18		17	16		15	14	13	12

11	10	9	8	7	6	5

-SYSTEM TO BE USED WITH WIRE WITHIN DIAMETER RANGE OF 1.2mm TO 2.69mm. -FOR ADDITIONAL INFORMATION SEE THE BACKSHELL COMPONENT DRAWING SD-34950-0001.

1 - SCHLEMMER BACKSHELL & MX150 HOUSING KEY A ASSEMBLY 2 - SCHLEMMER BACKSHELL & MX150 HOUSING KEY B ASSEMBLY

3 - SCHLEMMER BACKSHELL & MX150 HOUSING KEY C ASSEMBLY 4 - SCHLEMMER BACKSHELL & MX150 HOUSING KEY D ASSEMBLY

6 - MOLEX BACKSHELL & MX150 HOUSING KEY A ASSEMBLY 7 - MOLEX BACKSHELL & MX150 HOUSING KEY B ASSEMBLY

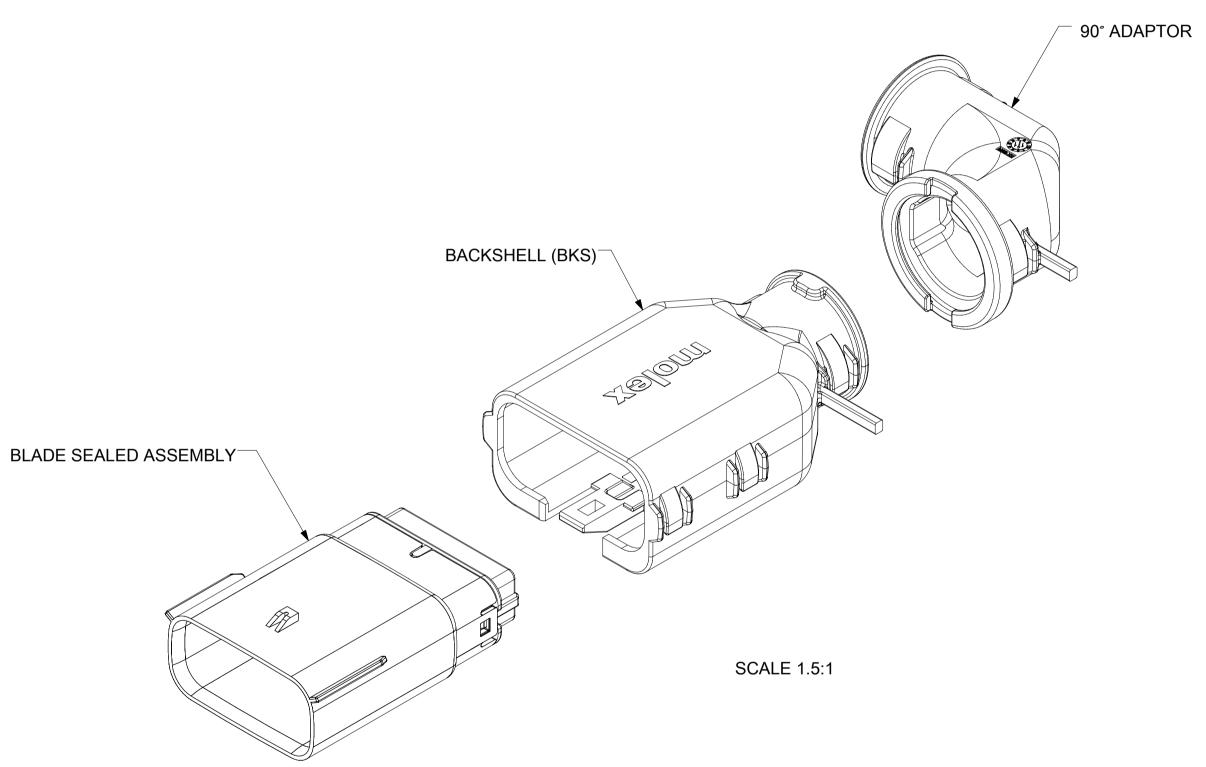
8 - MOLEX BACKSHELL & MX150 HOUSING KEY C ASSEMBLY

9 - MOLEX BACKSHELL & MX150 HOUSING KEY D ASSEMBLY

11

10

MX150 CIRCUIT SIZE 04, 06, 08, 12, 16, 20



SYMBOLS	THIS	DRAWING C	ONTAINS INFO	DRMATION THAT IS PR	OPRIETARY TO M	OLEX ELECT	RONIC TE	CHNOLOGIES, LLC A	ND SH	OULD NOT BE USED W	ITHOUT WR	ITTEN PEF	RMISSION
		NSION UNITS	SCALE	CURRENT REV	DESC:								
		mm	1.5:1						n	nole			
E = 0		NERAL TOL											
F = 0	ANG	ULAR TOL	± 1.0	EC NO: 1716	-					MX150 BLAD			
<u></u> = 0	4 PL	ACES	±		NJUNATHA NSLAMBRO		8/01/03 8/02/16		OW (SEALED ASSEN	MBLY MA	AT SEA	L
= 0	3 PL	ACES	+	_	NSLAMBRO		8/02/16		וחסי	ICT CUSTOME			
<u> </u>	2 PL	ACES	± 0.1	INITIAL REVI	SION:			DOCUMENT NUMBER			DOC TYPE		
= 0	1 PL	ACE	± 0.2	DRWN: APR	DFFITT	20	14/04/28		210	2-0001		001	E2
	0 PL	ACES	±	APPR: VKO	SHY	20	14/05/14	30-3	J4C	2-0001	PSD	001	
= 0	DF	RAFT WHERE A		THIRD ANGLE PROJEC	ION DRAWIN	G S	ERIES	MATERIAL NUMBER		CUSTOMER	·	SHEET N	NUMBER
~ = 0		MUST RE WITHIN DIME		$\bigoplus \vdash$	A1-SI	ZE 33	482			GENERAL M	ARKET	7 O	F 11
7			6	5		4		3		2		1	

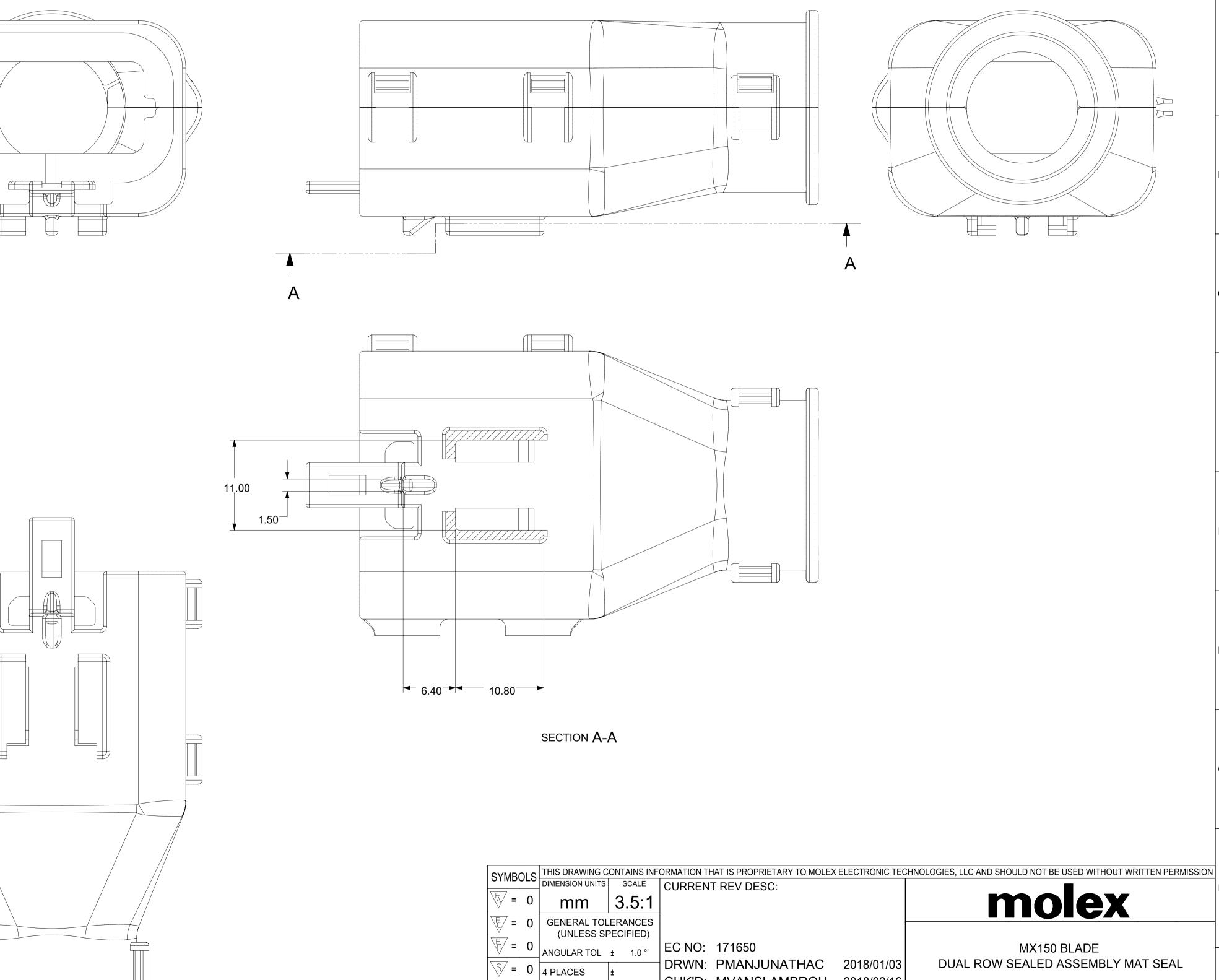
4

3

	18 17 SHEET DESCRIPTION SCHLEMMER BACKSHELL	16	15		14	13	12
к							
H							
G							
F							
E							
C							
В							
A DOCC FORMAT matter th prop AT REVISION H DETE 2017/008	UMENT STATUS P1 RELEASE D	DATE 2018/02/ ⁻ 16	<u>16 22:0</u> 15	2:26	14	13	12

+prod-A1 18	17	16	15	14	13	12





4

The second secon APPR: MVAN C = 0 2 PLACES ± 0.1 INITIAL REVIS 1 PLACE ^{± 0.2} DRWN: APRC **X** = 0 0 PLACES APPR: VKOS **BRAFT WHERE APPLICABLE** THIRD ANGLE PROJECTION MUST REMAIN WITHIN DIMENSIONS <u>⊽</u>= 0 5 7 Q

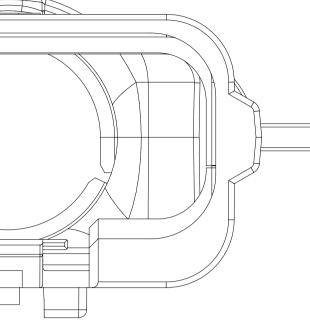
11

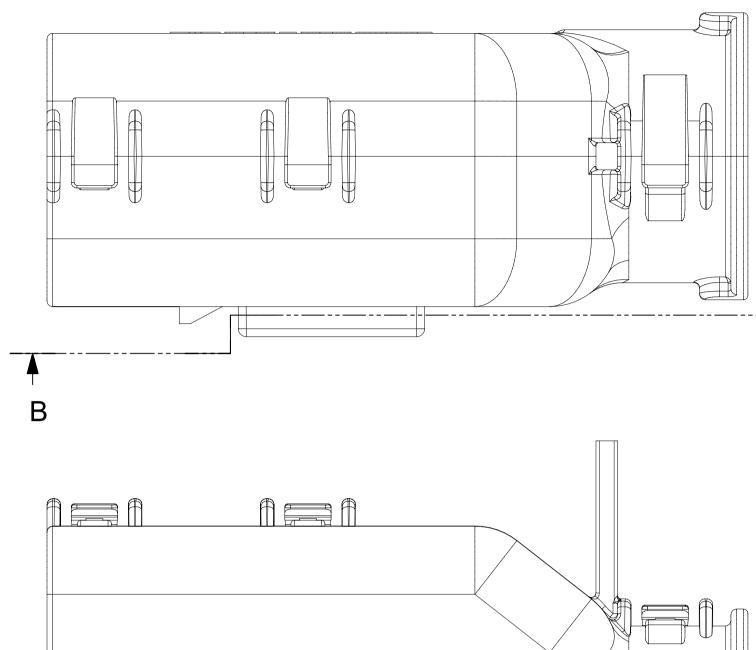
10

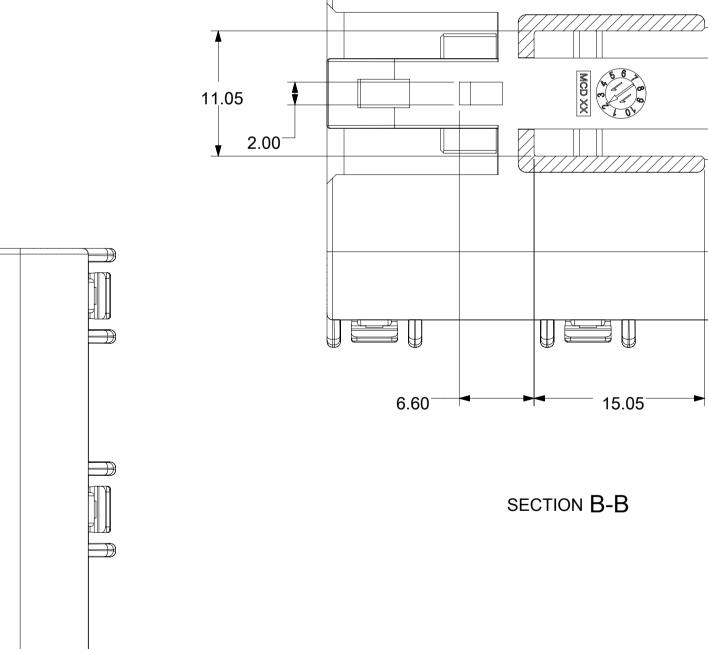
	CURRENT REV DESC	C:				n	nole				в
3											
	EC NO: 171650						MX150 BLAD	E			
	DRWN: PMANJU	NATHAC	2018/0	1/03	DUAL R	SW S	SEALED ASSE	MBLY MA	AT SEA	L	
	CHK'D: MVANSL	AMBROU	2018/0	2/16					_		
	APPR: MVANSL	AMBROU	2018/0	2/16	PR	ODU	CT CUSTOME	R DRAW	ING		
	INITIAL REVISIO	N:			DOCUMENT NUMBER			DOC TYPE	DOC PART	REVISION	
	DRWN: APROFF	ITT	2014/	04/28		0 1 0	0 0001		004	F2	Α
	APPR: VKOSHY		2014/	05/14	SD-30	040	2-0001	PSD	001	ĘΖ	
	THIRD ANGLE PROJECTION	DRAWING	SERIE	S	MATERIAL NUMBER		CUSTOMER	·	SHEET	NUMBER	
	$\mathbf{r} = \mathbf{r}$	A1-SIZE	3348	82			GENERAL M	ARKET	8 O	F 11	
	5	4			3		2		1		

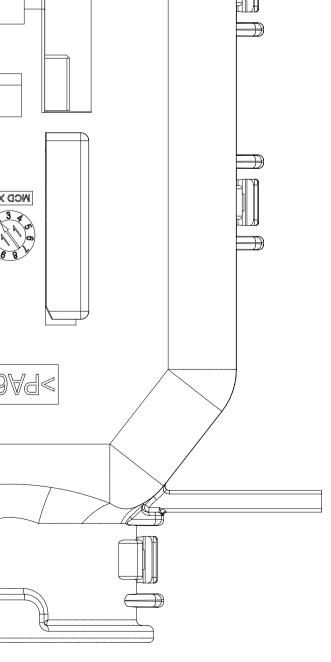
L	13 12 11 10	9 8 7 6 5	
G F F			
		6.60 15.05 SECTION B-B	PRIETARY TO MOLEX ELECTRONIC TECHNOLOGIES, LLC AND SHOULD NOT BE USED WITHOUT WRITTEN PERMISSION ESC:
A DOCUMENT STATUS P1 RELEASE DATE 2018/02/16 22:02:26 18 17 16 15 14		$\boxed{\boxed{1}} = 0$ $\boxed{1} = $	MX150 BLADEJUNATHAC 2018/01/03DUAL ROW SEALED ASSEMBLY MAT SEALSLAMBROU 2018/02/16DUAL ROW SEALED ASSEMBLY MAT SEALSLAMBROU 2018/02/16PRODUCT CUSTOMER DRAWINGION:DOC 1YPE DOC PART REVISIONFFITT 2014/04/28DOC 1YPE DOC PART REVISIONFY2014/05/14

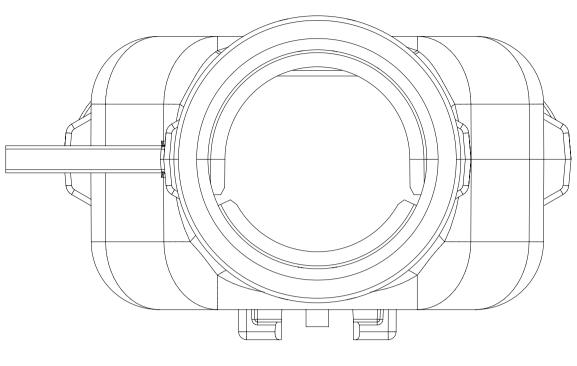
aster-Ib-prod-A1 10006 18	1	17	16	15	14	13	12

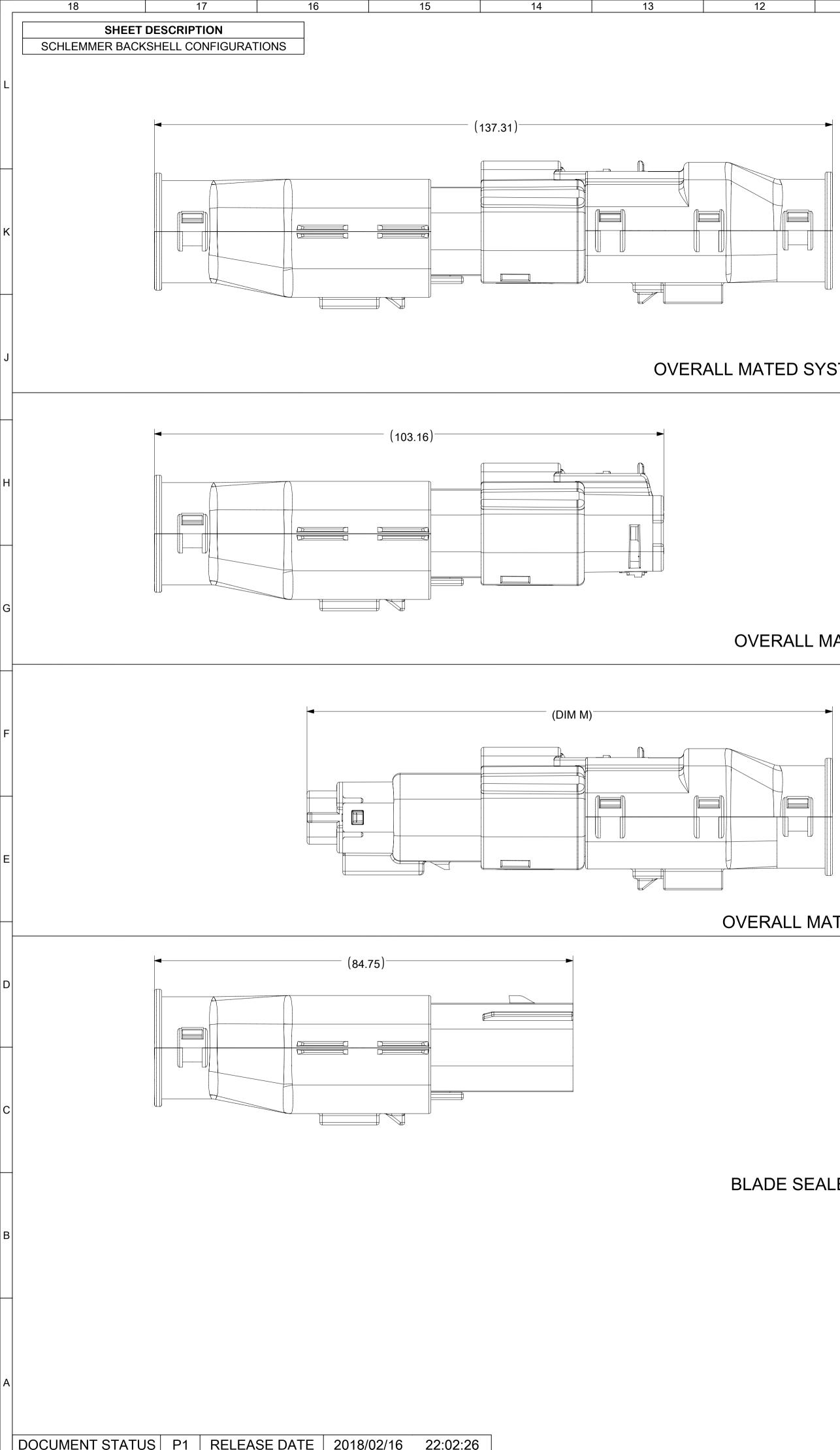






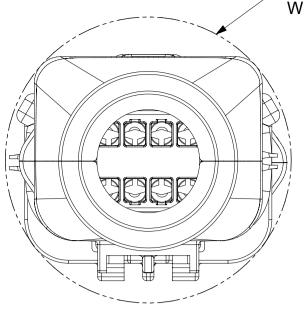






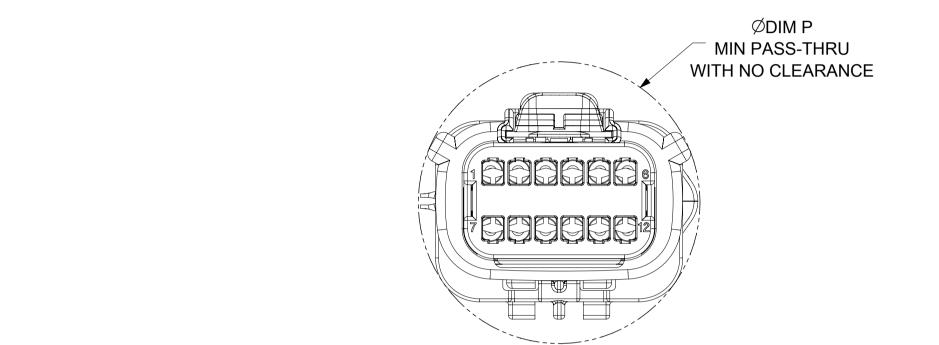
DOCUMENT STATU	15 PT RELEA	SE DATE 2016/	02/16 22:02:26			
FORMAT: master-tb-prod-A1 REVISION: H DATE: 2017/1006 18	17	16	15	14	13	12

	4	^	`		-	7		_

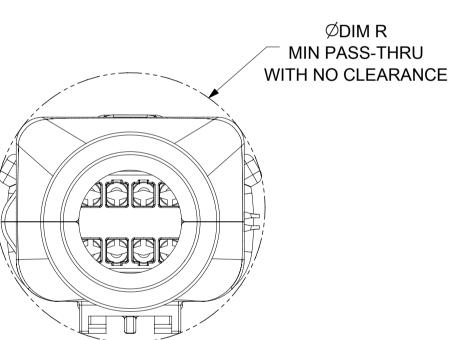


ØDIM N MIN PASS-THRU WITH NO CLEARANCE

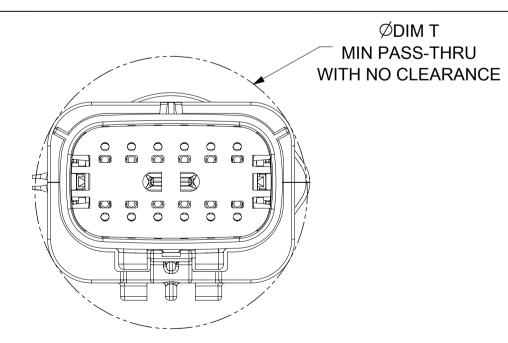
OVERALL MATED SYSTEM WITH BLADE AND RECEPTACLE BACKSHELL



OVERALL MATED SYSTEM WITH BLADE BACKSHELL



OVERALL MATED SYSTEM WITH RECEPTACLE BACKSHELL



BLADE SEALED ASSEMBLY WITH BLADE BACKSHELL

10

9

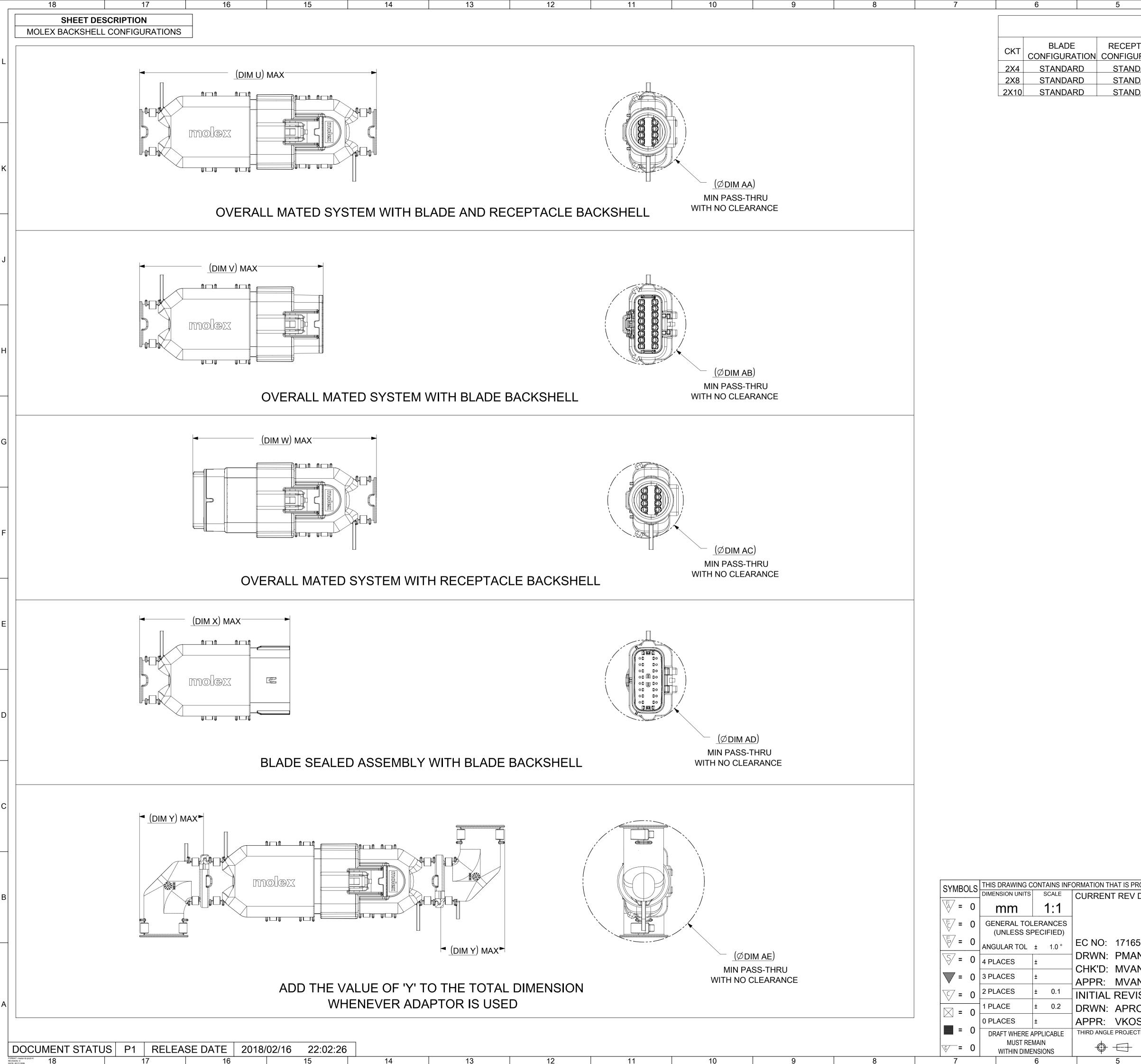
11

SYMBC)LS					ORMATION T	HAT IS PRO
		DIME	NSION UNITS		SCALE	CURREN	T REV D
	0		mm		2:1		
Fr =	0	-	NERAL TOL UNLESS SF				
F =	0	,	ULAR TOL		1.0 °	EC NO:	
<u></u>	0	4 PI	ACES	±		DRWN:	PMAN
				-		CHK'D:	MVAN
= 🔍	0	3 PL	ACES	±		APPR:	MVAN
E =	0	2 PL	ACES	±	0.1	INITIAL	REVIS
	0	1 PL	ACE	±	0.2	DRWN:	APRO
	0	0 PL	ACES	±		APPR:	VKOS
= =	0	DR	AFT WHERE A	PPL	ICABLE	THIRD ANGL	E PROJECTI
— =	0		MUST RE WITHIN DIME			•	\square
7				6			5

PROPRIE	TARY TO MOLEX	ELECTRO	VIC TEC	HNOLOGIES, LLC AN	ND SHO	OULD NOT BE USED W	VITHOUT WR	ITTEN PEF	RMISSION	
/ DESC	D:						_			E
					M	nole				
							7	<u> </u>		
650						MX150 BLAC)E			L
ANJU	NATHAC	2018/0	1/03	DUAL R	ow s	SEALED ASSE	MBLY MA	AT SEA	L	
	AMBROU	2018/0								
	AMBROU	2018/0	2/10	PR	ODU	CT CUSTOME	R DRAW	ING		
/ISIOI	N:			DOCUMENT NUMBER			DOC TYPE	DOC PART	REVISION	1.
ROFF	ITT	2014/	04/28			0 0004		001		P
DSHY		2014/	05/14	SD-3.	348	2-0001	PSD	001	E2	
CTION	DRAWING	SERIE	S	MATERIAL NUMBER		CUSTOMER	•	SHEET N	NUMBER	1
A1-SIZE 33482					GENERAL M	ARKET	10 C)F 11		
4		3		2		1				

	CHARTED DIMENSIONS									
	BLADE	RECEPTACLE		DI	MENSIO	NS				
CKT	CONFIGURATION	CONFIGURATION	М	Ν	Р	R	Т			
222	STANDARD		106.83	20.75	24 75	20.00	20 50			
2X3	LENGTHENED	STANDARD	108.71	32.75	31.75	29.00	29.50			
2X4	STANDARD	STANDARD	106.83	33.50	31.90	30.70	30.70			
2X6	STANDARD	STANDARD	106.83	37.84	37.27	35.83	36.83			

1

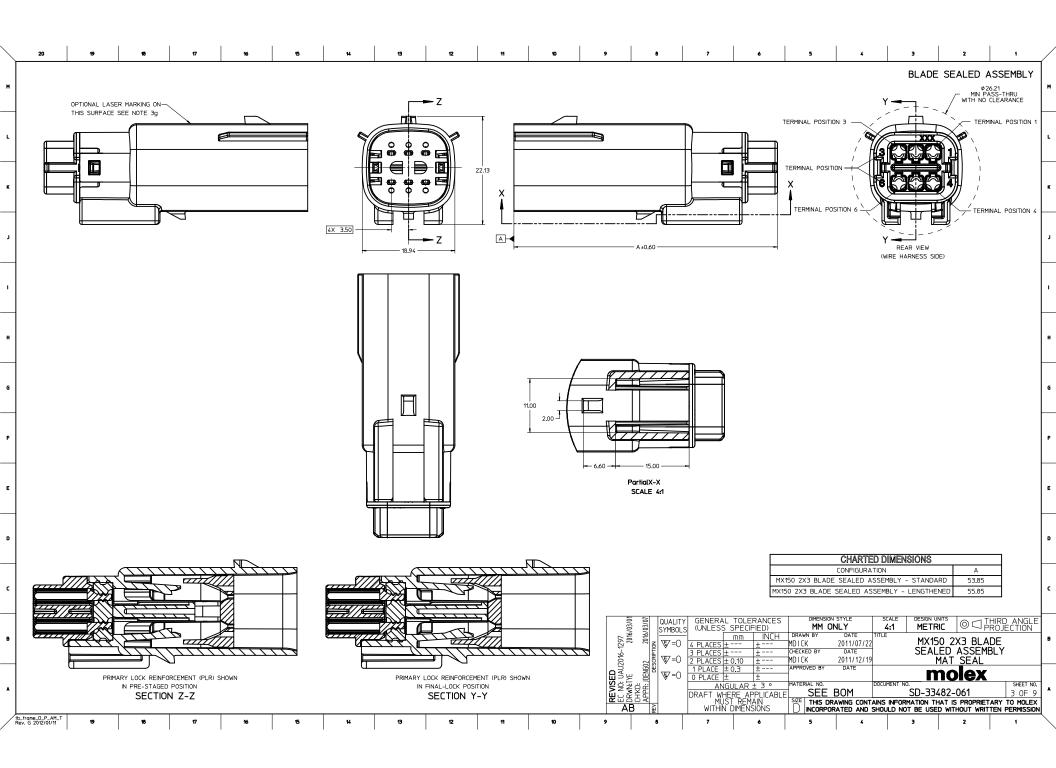


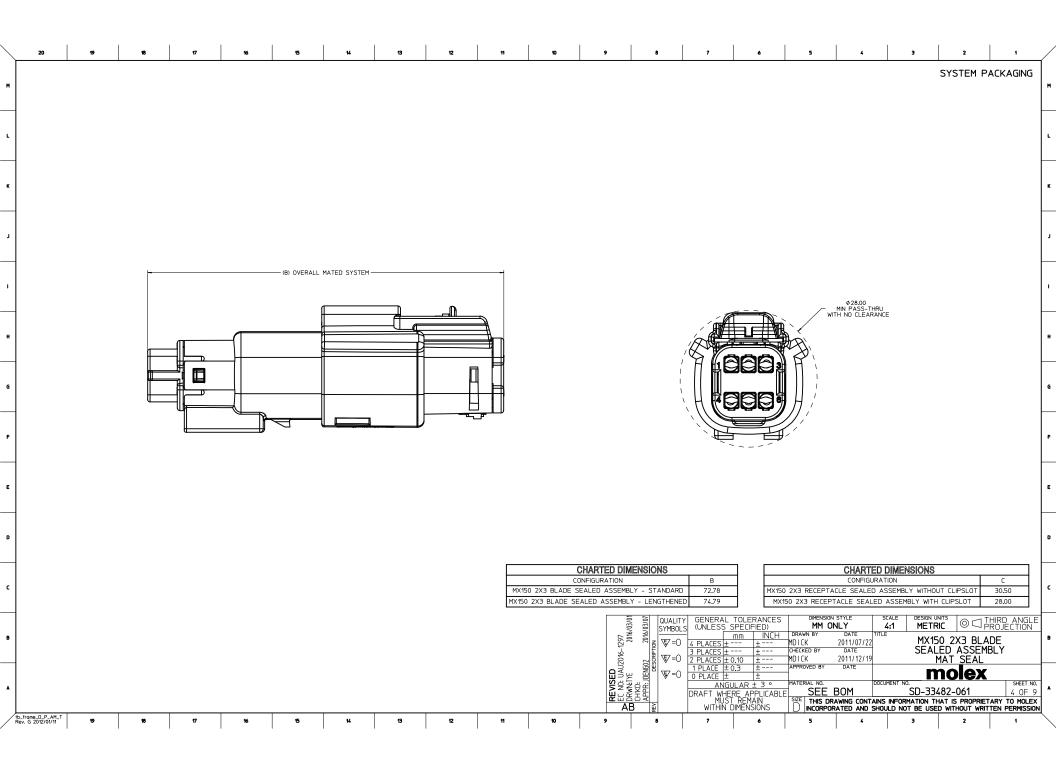
										i i
PROPRIE	TARY TO MOLEX	ELECTRON	IIC TEC	CHNOLOGIES, LLC AN	ND SHO	OULD NOT BE USED V	VITHOUT WR	ITTEN PER	RMISSION	
/ DES	C:									В
						nole	BX			
650						MX150 BLAD	ЭЕ			
ANJU	NATHAC	2018/0	1/03	DUAL R	ow s	SEALED ASSE	MBLY MA	AT SEA	L	
ANSL	AMBROU	2018/0	2/16							
ANSL	AMBROU	2018/0	2/16	PR	ODU	CT CUSTOME	R DRAW	ING		
/ISIO	N:			DOCUMENT NUMBER			DOC TYPE	DOC PART		•
ROFF	ITT	2014/0)4/28	<u>ر</u> می	010	2-0001		001	F2	A
OSHY		2014/0)5/14	20-34	040	2-000 I	PSD	001		
CTION	DRAWING	SERIE	S	MATERIAL NUMBER		CUSTOMER	·	SHEET N	NUMBER	
A1-SIZE 33482			32			GENERAL M	ARKET	11 C	0F 11	
4				3		2		1		

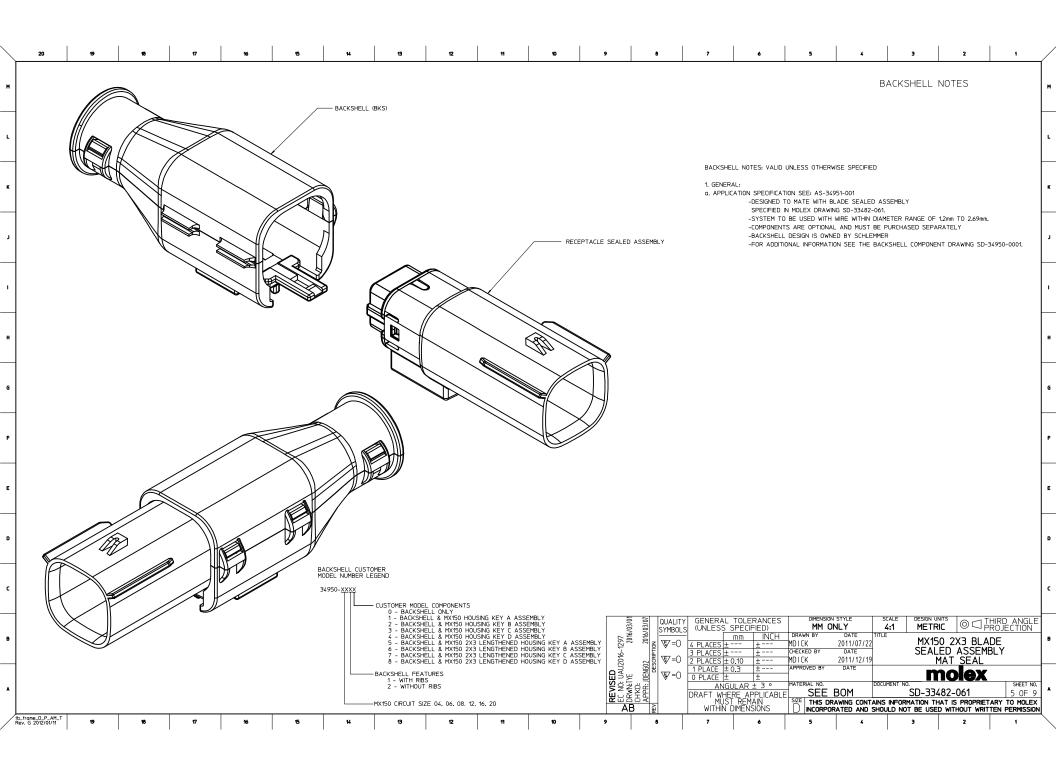
CH	CHARTED DIMENSIONS										
PTACLE					DIMEN	ISIONS					
URATION	U	V	W	Х	Y	AA	AB	AC	AD	AE	
IDARD	115.24	94.36	93.93	75.62	32.10	32.93	32.54	32.85	31.76	56.81	
IDARD	132.49	102.81	102.73	84.07	36.10	45.44	45.44	42.65	45.44	68.18	
IDARD	132.49	102.81	102.73	84.07	36.10	45.44	45.44	42.65	45.44	68.18	

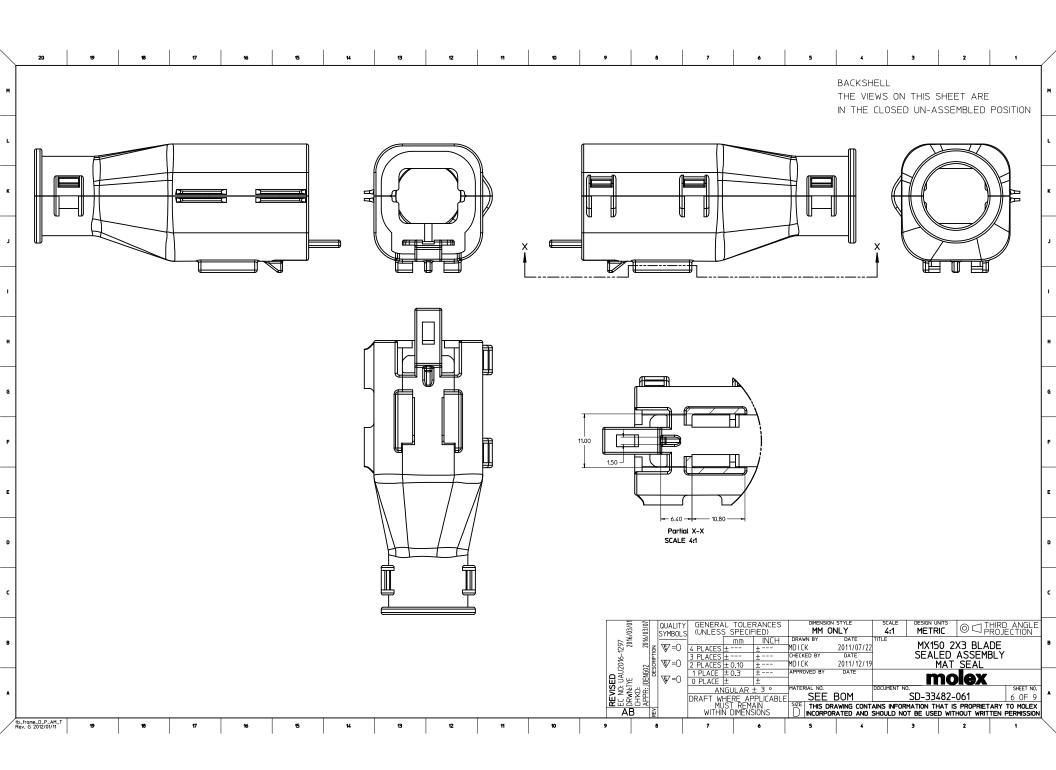
20 19 18 17 16 15 14 13 12 11 10 5	9 8 7 6 5 4	3 2 1
TABLE OF CONTENTS SHEET NO. SHEET NOTES SHACKSHELL NOTES BOM SHEET NOTES SHEET NOTES SHEET NOTES SHEET NOTES SHET NOTES SHET NOTES	NOTES: VALID UNLESS OTHERWISE SPECIFIED 1. GENERAL: 0. APPLICATION SPECIFICATION SEE: AS-33472-100 CONTAINS: PRODUCT INTRODUCTION, PRO CONTAINS: PRODUCT INTRODUCTION, PRO CONTAINS: SERVICE INSE: RELEATE CHECKING, CRIMPING, AND TROUBLESHOD -DESIGNED TO MATE WITH RECEPTALE: SPECIFIED IN MOLEX CHARTED DRAWING -SEEN MOLEX SEEN WITH PIR N. PRE-LI -NI THE EVENTT THAT THE PLR IS FOUN- POSITION. REFER TO MOLEX SPECIFICAT www.molex.com -shitp://www.molex.com- -ASSEMBLY CONFORMS TO SAEJUSCAR-2 TERMINAL INSERTION FORCE FOR WIRE D SHALL NOT EXCEED 45 NEWTONS. D. PRODUCT SPECIFICATION SEE: PS-33472-000 CONTAINS: FRODUCT INTRODUCTION, PRO RATINGS CLORRENT, TEMPERATURE, SEA AND PRODUCT SAED ACACHING SPECIFICATION. FROM RATINGS CLORRENT, TEMPERATURE, SEA AND PRODUCT SAED ACACHING SPECIFICATION, ECEMICAL PRODUCTS AND ACACHING SPECIFICATION. SEE: SAED - DACKAGING SPECIFICATION PRE MOLEX DRAWING PRC- (COMPANY ID#13255) 2. DESIGN - MATERIALS: 0. SEE BOM TABLE 3. DESIGN - GEOMETRY: 0. THAS IS A 100% CAD GENERATED PART, THE CAD MA IS THE MASTER FOR THS PART, FOR DIMENSIONAL ONOT SHOUN ON THALS AND AND TOLERANCES PER ADD MOEND NOT NO THALS AND ANALYZE THE CAD MA IS THE MASTER FOR THS PART, FOR DIMENSIONAL CONTAINS AND UNDIRGENCE POE TALS SPECIFIC CEORES AND UNDIRGENCE AND TOLERANCES PER CAD THALS 1. GENERE SHOWN AS SHARP TO BE N 0.7 MAX AND CUSTOMER MATERIAL MURBER, FOR THE CAD MA IS THE MASTER FOR THE SPART, FOR DIMENSIONAL CONTAINS AND UNDIRGENCE POE THE MALES PER SO13715 1. GENERES SHOWN AS SHARP TO DER ADD MALS SHARP CEORES AND UNDIRGENCE AND TOLERANCES PER ADD AND MOLES THE MATERIAL MURBER, FOR THE CAD MAR AND CUSTOMER MATERIAL MURBER, FOR THE CA	ICAL CONTINUITY TING. SEALED ASSEMBLY SED-33472-061 AND SD-33472-071. ED WITH THIS ASSEMBLY ED WITH THIS ASSEMBLY ID AN THE SEATED (FINAL LOCK) ON PS-34646-001, AVAILABLE AT REV.4 WITH THE FOLLOWING EXCEPTIONS: JAMETER ABOVE 2.5mm NOT EXCEEDING 2.69mm DUCT SUMMARY, LING. AND FLAMHABILITY), 31300-635 SUBSTANCES FOR SUBSTANCES FOR SUBS
F MX150 2X3 BLADE SELAED ASSSEMBLY - STANDARD (STD) E GROMMET CAP, LENGTHENED (GCL) FOR OPTIONS SEE BOM		AB ADD NEW P/N 33482-0653 E AA10 JPDATED STATUS AND COMMENTS COLUMNS
	INSPECTION NUMBER LOG LAST NUMBER USED: 5	AA9 ADD NEW P/N 33482-0652 AA8 ADD NEW P/N 33482-0650 33482-0651 AA7 ADD NEW P/N 33482-0649 AA6 AA6 ADD NEW P/N 33482-0649 AA6 AA5 ADD NEW P/N 33482-0646 D AA5 ADD NEW P/N 33482-0646 AA6 AA4 ADD NEW P/N 33482-0645 AA3 AA3 ADD NEW P/N 33482-0645 AA3 AA3 ADD NEW P/N 33482-0644 CHANGE PART NUMBER STATUS AA2 ADD NEW P/N 33482-0641 33482-0642
A HX150 2X3 BLADE SEALED ASSEMBLY - LENGTHENED UNLESS COMPONENT NOTED, SEE STANDARD ASSEMBLY B. frome.D. P. AM.T 19 8 7 16 5 14 19 12 11 10 55	ADDED: REMOVED: 2	33482-0643 REV DESCRIPTION STALE DESCRIPTION 2:1 METRIC METRIC Image: Comparison of the

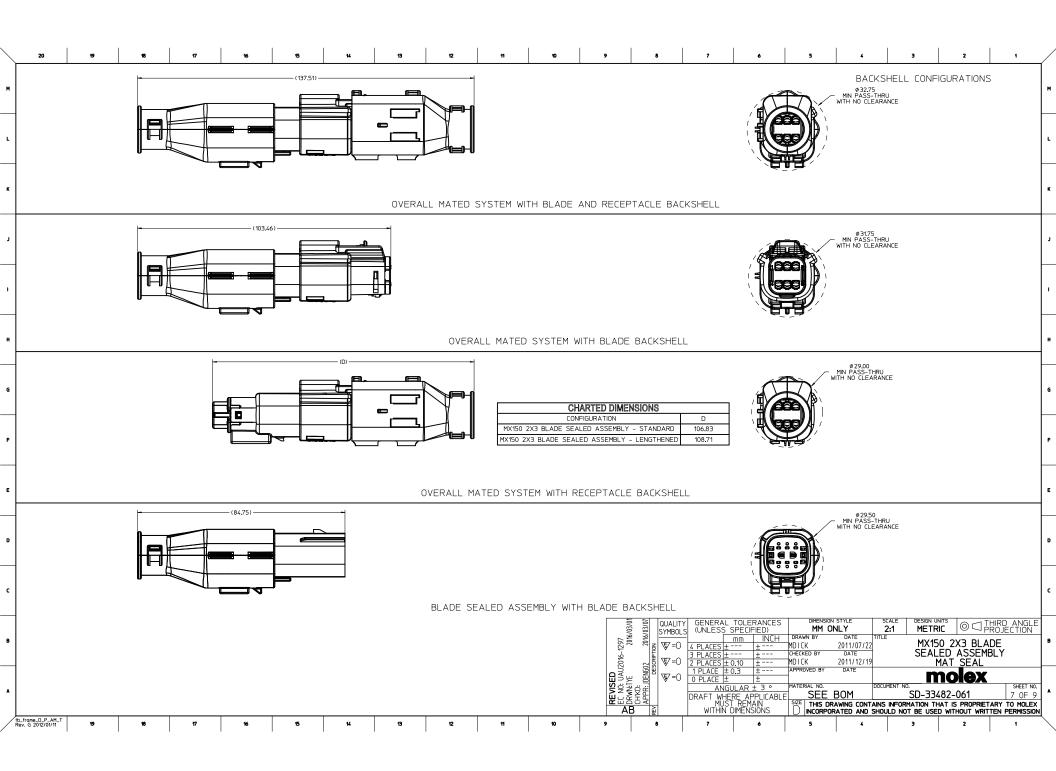
20 M	19 18 17 16 15 14 13 12 11	10 9 8 7 6 5 4 3 2 1 KEY CONFIGURATIONS
L		
ĸ		ĸ
J		,
,		
н		н
G		6
F		F
E		ε
D		D
с 		C S S QUALITY GENERAL TOLERANCES DIMENSION STYLE SCALE DESIGN UNITS @ ☐ THIRD ANGLE SYMBOLS (UNLESS SPECIFIED) MM ONLY 4:1 METRIC @ ☐ PROJECTION
B		Imm INLE MARW B DATE Imm INLE VICKB 2011/07/22 Imm INLE MX150 2X3 Imm INLE VICKB 2011/07/22 Imm INLE MX150 2X3 Imm INLE VICKB 2011/07/22 Imm INLE MX150 Imm INLE MX150 Imm INLE MX150 Imm Interview Note Imm Imm Interview Imm Imm Imm Imm Imm Imm Imm
A tb_frame_D_P_AM_ Rev. G 2012/01/11	KEY D KEY D	Image: Second secon











		KEY D. STONE GRAY	33482-0643			DG			3	<u> </u>				1		1		BOM SHE
		KEY C, DARK GRAY	33482-0642				ic		3									
		KEY D. STONE GRAY	33482-0641			DG	ic 🗌		3									
		KEY A, BLACK KEY A W/ LENGTHENED CAP, BLACK	33482-0640 33482-0639					1 2		4 5	6							
		KEY C, DARK GRAY	33482-0638			C G	iC		3									
		KEY A, BLACK KEY A W/ LENGTHENED CAP, BLACK	33482-0637		\rightarrow	G	iC	2	3		6							
		KEY C W/ LENGTHENED CAP, DARK GRAY	33482-0635			c			3									
		KEY D W/ LENGTHENED CAP, STONE GRAY				D												
		KEY C W/ LENGTHENED CAP, DARK GRAY KEY B W/ LENGTHENED CAP, LIGHT GRAY				c			+ $+$		_							
		KEY A W/ LENGTHENED CAP, BLACK	33482-0631				GCL											
		KEY A, BLACK	33482-0630	A		G	iC		3		6							
		KEY D. STONE GRAY KEY C. DARK GRAY	33482-0629 33482-0628			D G												
		KEY A, BLACK	33482-0627	A		G	iC	2	3	5	6							
		KEY A. BLACK	33482-0626	Α		G	iC	1 2	3	4								
		KEY B, LIGHT GRAY KEY A, BLACK	33482-0625 33482-0624			G		1	+ $+$	5	6							
		KEY A, BLACK	33482-0623			G			+	5								
		KEY A. BLACK	33482-0622	Α		G	iC			4 5		PLANNED C	BSOLESCENCE		EMENT P/N'S ARE:			
		KEY A, BLACK	33482-0621 33482-0620	<u> </u>	++	G		1 1 2		4 5 4 5		FOR REPLA	NG SD-33482-0002 CEMENT P/N	33482-0	6XX TO 33482-36XX	34950-0610	34950-0620	
		KEY A, BLACK KEY A, BLACK	33482-0620	ì 	++	G			3									
		KEY A, BLACK	33482-0618	A		G					6							
		KEY A. BLACK	33482-0617			G	iC	2										
		KEY A, BLACK VOID KEY	33482-0616 33482-0615	^		G	C		3									
		KEY D, GREEN	33482-0614		D	G	iC		3	4								
		KEY C. BROWN	33482-0613		C	G	iC			4								
		KEY B, LIGHT GRAY KEY A, BLACK	33482-0612 33482-0611	, B	++	G			3		_							
		VOID KEY	33482-0610		-1-1					4								
		KEY D. GREEN	33482-0609		D	G	iC		з									
		KEY C, BROWN	33482-0608		C	G	iC		3									
		KEY B. LIGHT GRAY KEY A. BLACK	33482-0607 33482-0606			G	ic ic		3		_							
		VOID KEY							+-+		_							
		KEY D. GREEN	33482-0604		D													
		KEY C, BROWN KEY B, LIGHT GRAY	33482-0603 33482-0602			G			+ $+$									
		KEY A, BLACK	33482-0601															
		ASSEMBLY	ASSENDED	AB	CD	CDG	ic gcl						STATUS		COMMENTS	BACKSHELL	BACKSHELL	
		DESCRIPTION	PART NUMBER						OCKED T								WITHOUT RIBS	-
								CAVITY W	HOUT A NU	UMBER INDIC	CATES OPE	ed terminal position En terminal position	Ń			SOLD SE	TTACHMENTS PARATELY	
										IDARD PL	LR	NATURAL BURNT ORANGE	SPS/NYLON C					
									ommet c.	AP, LENG		BLACK	SPS/NYLON G	F20				
									ROMMET (DUSING K				SPS/NYLON C					
									ousing k				SPS/NYLON C					
								н	ousing k	EYING OF	PTION D	GREEN	SPS/NYLON C	F20				
	TABLE LEGEND			ΙL					ousing k Ousing k			BROWN LIGHT GRAY	SPS/NYLON G SPS/NYLON G					
EVIATION									ousing k				SPS/NYLON C					
		•	L							CRIPTION		COLOR	MATERIA					
A B	HOUSING KEY HOUSING KEY							\vdash		R	OM/APPI	LICABLE COMPONE	I ENTS TABLE					
c	HOUSING KEY																	
D	HOUSING KEY												297 2016/03/01 2016/03/07 N N N		RAL TOLERANCES	DIMENSION STYL	E SCALE	
GC	GROMMET CAP, STA												2016/03/01 2016/03/07 2016/03/07 Non 2016/03/07		mm INCH	DRAWN BY DA	TE TITLE	MX150 2X3 BLADE
GCL	GROMMET CAP, LENG													=U 4 PLACE	S± ± M		1/07/22	SEALED ASSEMBLY
M	MAT SEAL												REVISED EC NO: UAU2016-1 DRWN-1TF CHYLD: APPR: JDENG02 V DESCHPTN	=0 2 PLACE	S±0.10 ±	1DICK 201	1/12/19	MAT SEAL
P	PLR, STANDAR	<u> </u>												1 PLAC	E ±0.3 ± /	APPROVED BY DA	TE	molex
г	BACKSHELL	<u> </u>											₩ 3₽₽,200 ♥		ANGULAR + 3 °	IATERIAL NO.	DOCUMENT NO.	1
BKS		1											≳≍호호뛴	DDAFT	WHERE APPLICABLE_ MUST REMAIN HIN DIMENSIONS	SEE BON	2 I N	D-33482-061 8
BKS	DATENDALEE												1월2 연도리	URAFI	WHERE APPLICADLEL		I J	TION THAT IS PROPRIETARY TO

