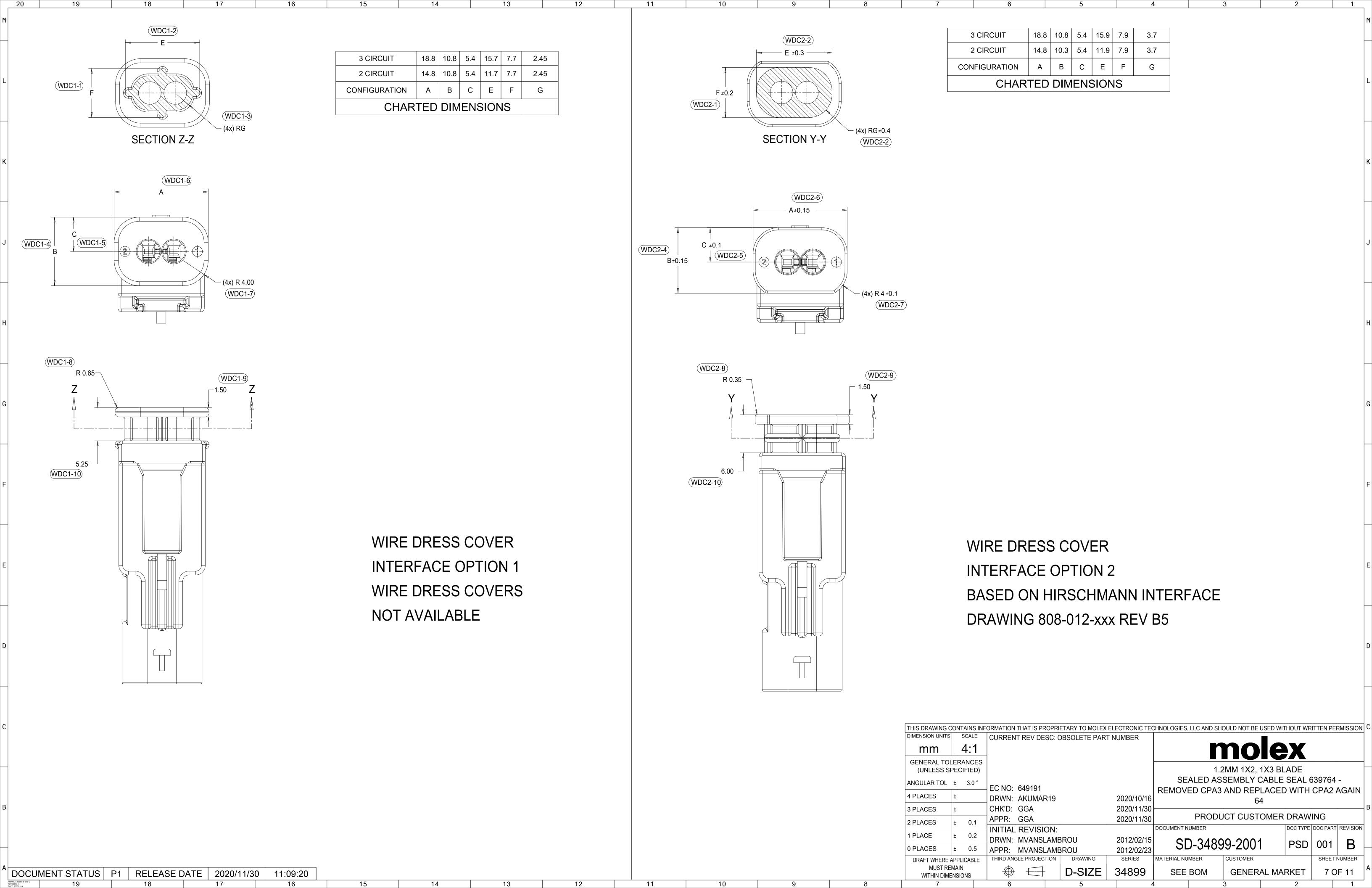


x3 RECEPTACLE MATED TO 1x3 BLADE, 40 CLIP SLOT	TBD
x3 RECEPTACLE MATED TO 1x3 BLADE, 11mm CLIP SLOT	24.0
x3 RECEPTACLE MATED TO 1x3 BLADE, 7mm CLIP SLOT	23.0
x2 RECEPTACLE MATED TO 1x2 BLADE, 40G CLIP SLOT	23.0
x2 RECEPTACLE MATED TO 1x2 BLADE, 11mm CLIP SLOT	23.0
x2 RECEPTACLE MATED TO 1x2 BLADE, 7mm CLIP SLOT	23.0
1.2mm CONNECTION SYSTEM CONFIGURATION	D
CHARTED DIMENSIONS	

THIS DRAW	ING CON	ITAINS IN	FORMATION THAT IS P	ROPRIFTARY TO MO	OLEX ELECTRONIC	TECHNOLOGIE	S LLC AND SH	IOUI D NOT BE	USED WIT	THOUT WE	NITTEN PE	RMISSION
DIMENSION		SCALE	CURRENT REV DE			1201111020012						- Tavilooloit
mm	1	6:1					r	no	le	X		
GENERAI (UNLE	L TOLEF SS SPE						1.3	2MM 1X2,	1X3 BL	ADE		
ANGULAR	TOL ±	3.0 °	EC NO: 649191				_	SEMBLY (_		
4 PLACES	±		DRWN: AKUMA	₹19	2020/10/		/ED CPA3	AND REP 6) WIIH	CPA2	AGAIN
3 PLACES	±		CHK'D: GGA		2020/11/	30						-
2 PLACES	±	0.1	APPR: GGA		2020/11/	30	PRODU	JCT CUST	OMER	DRAW	ING	
			INITIAL REVISI	ON:		DOCUMENT	NUMBER			DOC TYPE	DOC PART	REVISION
1 PLACE	±	0.2	DRWN: MVANS	_AMBROU	2012/02/	15 0	D 2/100	99-2001	1	PSD	001	В
0 PLACES	±	0.5	APPR: MVANS	_AMBROU	2012/02/	$ z_3 $	D-3403	19 - 200	I	1200	001	
DRAFT WH	HERE APP	LICABLE	THIRD ANGLE PROJEC	TION DRAWING	SERIES	MATERIAL N	IUMBER	CUSTOMER		•	SHEET	NUMBER
	ST REMAI N DIMENS					SEE	SEE BOM GE		GENERAL MARKET)F 11
	7		6	5		4		3		2		1


DOCUMENT STATUS P1 RELEASE DATE 2020/11/30 11:09





							1x2 B	LADE SEALED A	SSEMBLY BOM
KEYING OPTION E, 11mm CLIP SLOT, STONE GRAY 34899-2043 1					CONCEPT				
KEYING OPTION C, 11mm CLIP SLOT, STONE GRAY 34899-2043 1				C	CONCEPT		FOR '	WIRE DRESS CC	VER INTERFACE 1
KEYING OPTION B, 11mm CLIP SLOT, LIGHT GRAY 34899-2041 1			В	3	CONCEPT		DEEE	D WIDE DDECC	
KEYING OPTION A, 11mm CLIP SLOT, BLACK 34899-2040 1			A		CONCEPT		KEFE	K WIKE DKESS	COVER INTERFACE SHEE
KEYING OPTION E, 11mm CLIP SLOT, YELLOW 34899-2033 1			E		CONCEPT		EOD	DETAILS	
KEYING OPTION C, 11mm CLIP SLOT, YELLOW 34899-2032 1			С		CONCEPT		FUN	JETAILS	
KEYING OPTION B, 11mm CLIP SLOT, YELLOW 34899-2031 1		В			CONCEPT				
KEYING OPTION A, 11mm CLIP SLOT, YELLOW 34899-2030 1		A			CONCEPT				
KEYING OPTION E, 7mm CLIP SLOT, STONE GRAY34899-20231KEYING OPTION C, 7mm CLIP SLOT, DARK GRAY34899-20221		C			OBSOLETE OBSOLETE				
KEYING OPTION B, 7mm CLIP SLOT, LIGHT GRAY 34899-2021 1		В			OBSOLETE				
KEYING OPTION A, 7mm CLIP SLOT, BLACK 34899-2020 1	A				OBSOLETE				
KEYING OPTION E, 7mm CLIP SLOT, YELLOW 34899-2013 1	E			Т	OOLED BUT NOT VALIDATED				
KEYING OPTION C, 7mm CLIP SLOT, YELLOW 34899-2012 1	С				SALEABLE				
KEYING OPTION B, 7mm CLIP SLOT, YELLOW 34899-2011 1	В				OBSOLETE				
KEYING OPTION A, 7mm CLIP SLOT, YELLOW 34899-2010 1	A				SALEABLE				
ASSEMBLY DESCRIPTION ASSEMBLY PART NUMBER INTERFAC					PRODUCTION TOOL COMMENTS				
					PLR	NATURAL S	SPS/NYLON GF20		
					1x2 CONNECTOR HOUSING, KEYING OPTION E 11mm CLIP S	SLOT STONE GRAY S	SPS/NYLON GF20		
					1x2 CONNECTOR HOUSING, KEYING OPTION C 11mm CLIP S		SPS/NYLON GF20		
					1x2 CONNECTOR HOUSING, KEYING OPTION B 11mm CLIP S		SPS/NYLON GF20		
					1x2 CONNECTOR HOUSING, KEYING OPTION A 11mm CLIP S		SPS/NYLON GF20		
					1x2 CONNECTOR HOUSING, KEYING OPTION E 11mm CLIP S		SPS/NYLON GF20		
					1x2 CONNECTOR HOUSING, KEYING OPTION C 11mm CLIP S		SPS/NYLON GF20		
					1x2 CONNECTOR HOUSING, KEYING OPTION B 11mm CLIP S		SPS/NYLON GF20		
					·				
					1x2 CONNECTOR HOUSING, KEYING OPTION A 11mm CLIP S		SPS/NYLON GF20		
					1x2 CONNECTOR HOUSING, KEYING OPTION E 7mm CLIP S		SPS/NYLON GF20		
					1x2 CONNECTOR HOUSING, KEYING OPTION C 7mm CLIP S		SPS/NYLON GF20		
					1x2 CONNECTOR HOUSING, KEYING OPTION B 7mm CLIP S	LOT LIGHT GRAY S	SPS/NYLON GF20		
					1x2 CONNECTOR HOUSING, KEYING OPTION A 7mm CLIP S	SLOT BLACK S	SPS/NYLON GF20		
					1x2 CONNECTOR HOUSING, KEYING OPTION E 7mm CLIP S	SLOT YELLOW S	SPS/NYLON GF20		
					1x2 CONNECTOR HOUSING, KEYING OPTION C 7mm CLIP S		SPS/NYLON GF20		
					1x2 CONNECTOR HOUSING, KEYING OPTION B 7mm CLIP S		SPS/NYLON GF20		
					1x2 CONNECTOR HOUSING, KEYING OPTION A 7mm CLIP S		SPS/NYLON GF20		
					DESCRIPTION	COLOR	MATERIAL		
					BOM/APPLICABLE COMPO	NENTS TABLE			
LEGEND TABLE									
ABREVIATION COMPONENT	<u> </u>								
A CONNECTOR HOUSING KEYING OPTION	 								
B CONNECTOR HOUSING KEYING OPTION	В								
C CONNECTOR HOUSING KEYING OPTION	С								
E CONNECTOR HOUSING KEYING OPTION	E								CHNOLOGIES, LLC AND SHOULD NOT BE USED WITHOUT WRITTEN
<u> </u>						mm 2:	•• CURRENT REV DE	SC: OBSOLETE PART NUMBER	molov
						GENERAL TOLERANG			molex
						(UNLESS SPECIFIE			1.2MM 1X2, 1X3 BLADE
						ANGULAR TOL ± 3.	.0 ° EC NO: 649191		SEALED ASSEMBLY CABLE SEAL 63976
						4 PLACES ±	DRWN: AKUMAF	2020/10/16	REMOVED CPA3 AND REPLACED WITH CPA 64
							-		
						3 PLACES ±	CHK'D: GGA	2020/11/30	
						 	CHK'D: GGA APPR: GGA	2020/11/30 2020/11/30	PRODUCT CUSTOMER DRAWING
						3 PLACES ±	CHK'D: GGA APPR: GGA INITIAL REVISIO	2020/11/30 2020/11/30 DN:	PRODUCT CUSTOMER DRAWING DOCUMENT NUMBER DOC TYPE DOC PA
						3 PLACES ± 2 PLACES ± 0	CHK'D: GGA APPR: GGA INITIAL REVISIO DRWN: MVANSL APPR: MVANSL	2020/11/30 2020/11/30 DN: AMBROU 2012/02/15 AMBROU 2012/02/23	PRODUCT CUSTOMER DRAWING DOCUMENT NUMBER SD-34899-2001 PSD 00
STATUS P1 RELEASE DATE 2020/11/30 11:09:20						3 PLACES ± 0 1 PLACE ± 0	CHK'D: GGA APPR: GGA INITIAL REVISIO DRWN: MVANSL APPR: MVANSL	2020/11/30 2020/11/30 DN: AMBROU 2012/02/15 AMBROU 2012/02/23	PRODUCT CUSTOMER DRAWING DOCUMENT NUMBER DOC TYPE DOC PA SD_34899_2001 PSD_00

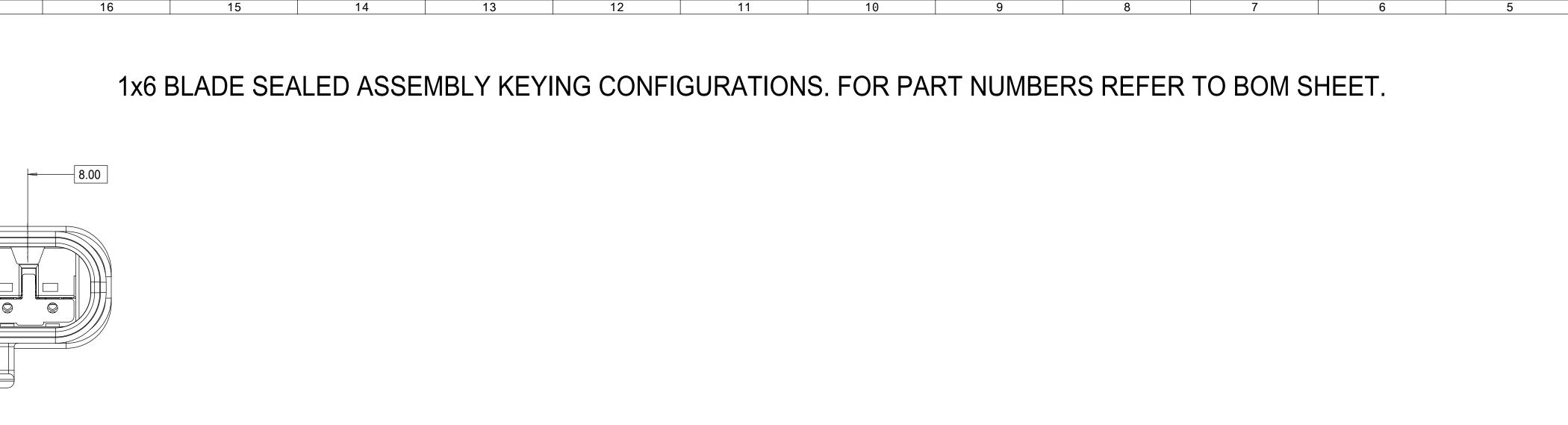
EYING OPTION A, 40G CLIP SLOT, BLACK EYING OPTION A, 40G CLIP SLOT, YELLOW EYING OPTION E, 7mm CLIP SLOT, STONE GRAY EYING OPTION C, 7mm CLIP SLOT, DARK GRAY EYING OPTION B, 7mm CLIP SLOT, LIGHT GRAY EYING OPTION B, 7mm CLIP SLOT, BLACK EYING OPTION A, 7mm CLIP SLOT, BLACK EYING OPTION E, 7mm CLIP SLOT, BLACK EYING OPTION E, 7mm CLIP SLOT, YELLOW EYING OPTION C, 7mm CLIP SLOT, YELLOW EYING OPTION C, 7mm CLIP SLOT, YELLOW EYING OPTION B, 7mm CLIP SLOT, YELLOW EYING OPTION B, 7mm CLIP SLOT, YELLOW 34899-2072 EYING OPTION B, 7mm CLIP SLOT, YELLOW 34899-2071 2	A OK TO TOOL		REFER WIRE DRESS COVER INTERFACE SHEET FOR DETAILS
EYING OPTION A, 40G CLIP SLOT, YELLOW 34899-2050 2 EYING OPTION E, 7mm CLIP SLOT, STONE GRAY 34899-2083 2 EYING OPTION C, 7mm CLIP SLOT, DARK GRAY 34899-2082 2 EYING OPTION B, 7mm CLIP SLOT, LIGHT GRAY 34899-2081 2 EYING OPTION A, 7mm CLIP SLOT, BLACK 34899-2080 2 EYING OPTION E, 7mm CLIP SLOT, YELLOW 34899-2073 2 EYING OPTION C, 7mm CLIP SLOT, YELLOW 34899-2072 2	A OK TO TOOL E OK TO TOOL C SALEABLE B SALEABLE SALEABLE SALEABLE		FOR DETAILS
EYING OPTION A, 7mm CLIP SLOT, BLACK 34899-2080 2 EYING OPTION E, 7mm CLIP SLOT, YELLOW 34899-2073 2 EYING OPTION C, 7mm CLIP SLOT, YELLOW 34899-2072 2	A SALEABLE		
	E OK TO TOOL C SALEABLE		
EYING OPTION A, 7mm CLIP SLOT, YELLOW 34899-2070 2 A	SALEABLE SALEABLE		
ASSEMBLY DESCRIPTION ASSEMBLY PART NUMBER WIRE DRESS COVER INTERFACE OPTION	PRODUCTION TOO STATUS	COMMENTS	
		PLR	NATURAL SPS/NYLON GF20
		1x2 CONNECTOR HOUSING, KEYING OPTION A 40G CLIP SLOT 1x2 CONNECTOR HOUSING, KEYING OPTION A 40G CLIP SLOT	BLACK SPS/NYLON GF20 YELLOW SPS/NYLON GF20
		1x2 CONNECTOR HOUSING, KEYING OPTION E 7mm CLIP SLOT	STONE GRAY SPS/NYLON GF20
		1x2 CONNECTOR HOUSING, KEYING OPTION C 7mm CLIP SLOT 1x2 CONNECTOR HOUSING, KEYING OPTION B 7mm CLIP SLOT	DARK GRAY SPS/NYLON GF20 LIGHT GRAY SPS/NYLON GF20
		1x2 CONNECTOR HOUSING, KEYING OPTION A 7mm CLIP SLOT	BLACK SPS/NYLON GF20
		1x2 CONNECTOR HOUSING, KEYING OPTION 6.7mm CLIP SLOT	YELLOW SPS/NYLON GF20
		1x2 CONNECTOR HOUSING, KEYING OPTION C 7mm CLIP SLOT 1x2 CONNECTOR HOUSING, KEYING OPTION B 7mm CLIP SLOT	YELLOW SPS/NYLON GF20 YELLOW SPS/NYLON GF20
		1x2 CONNECTOR HOUSING, KEYING OPTION A 7mm CLIP SLOT	YELLOW SPS/NYLON GF20
		DESCRIPTION	COLOR MATERIAL
		BOM/APPLICABLE COMPONENT	TS TABLE
LEGEND TABLE ABREVIATION COMPONENT			
A CONNECTOR HOUSING KEYING OPTION A			
B CONNECTOR HOUSING KEYING OPTION B			
C CONNECTOR HOUSING KEYING OPTION C			THE PRAMINE CONTAINS INFORMATION THAT IS PROPRIETABLED AND THE TOTAL CONTAINS A SECOND TO THE CONTAINS AND T
E CONNECTOR HOUSING KEYING OPTION E			THIS DRAWING CONTAINS INFORMATION THAT IS PROPRIETARY TO MOLEX ELECTRONIC TECHNOLOGIES, LLC AND SHOULD NOT BE USED WITHOUT WRITTED DIMENSION UNITS SCALE CURRENT REV DESC: OBSOLETE PART NUMBER
			mm 1:1 GENERAL TOLERANCES TOLERANCES TOLERANCES
			(UNLESS SPECIFIED) 1.2MM 1X2, 1X3 BLADE
			EC NO: 649191 A PLACES TO THE PROVINCE OF THE
			3 PLACES ± CHK'D: GGA 2020/11/30 PRODUCT CUSTOMER DRAWING
			2 PLACES ± 0.1 74 TK. SSX 2020/THOS DOCUMENT NUMBER DOC TYPE DOCUMENT NUMBER DOCUMENT NUMBER
			DRWN: MVANSLAMBROU 2012/02/15 SD-34899-2001 PSD C

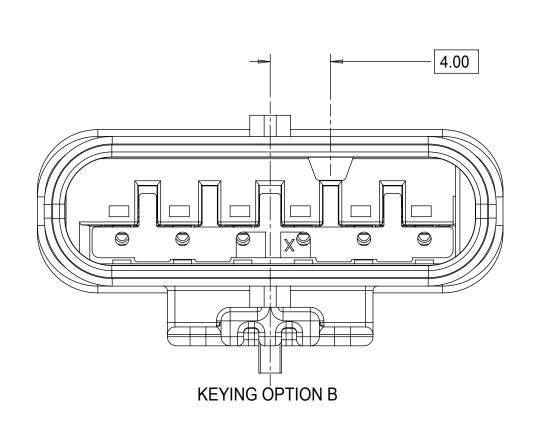
EYING OPTION C, 11mm CLIP SLOT, YELLOW 34899-3032 1 EYING OPTION B, 11mm CLIP SLOT, YELLOW 34899-3030 1 EYING OPTION D, 7mm CLIP SLOT, STONE GRAY 34899-3023 1 EYING OPTION D, 7mm CLIP SLOT, DARK GRAY 34899-3022 1 EYING OPTION D, 7mm CLIP SLOT, LIGHT GRAY 34899-3021 EYING OPTION D, 7mm CLIP SLOT, LIGHT GRAY 34899-3020 1 EYING OPTION D, 7mm CLIP SLOT, LIGHT GRAY 34899-3011 EYING OPTION D, 7mm CLIP SLOT, YELLOW 34899-3012 1 EYING OPTION D, 7mm CLIP SLOT, YELLOW 34899-3011 EYING OPTION D, 7mm CLIP SLOT, YELLOW 34899-3010 1 B EYING OPTION D, 7mm CLIP SLOT, YELLOW 34899-3010 1 ASSEMBLY DESCRIPTION ASSEMBLY DESCRIPTION WIRE DRESS COVER INTERFACE OPTION	OBSOLETE	FOR WIRE DRESS COVER INTERFACE REFER WIRE DRESS COVER INTERFACE FOR DETAILS	
EYING OPTION C, 11mm CLIP SLOT, DARK GRAY 34899-3042 1 EYING OPTION B, 11mm CLIP SLOT, LIGHT GRAY 34899-3040 1 EYING OPTION A, 11mm CLIP SLOT, BLACK 34899-3040 1 EYING OPTION D, 11mm CLIP SLOT, YELLOW 34899-3032 1 EYING OPTION C, 11mm CLIP SLOT, YELLOW 34899-3032 1 EYING OPTION B, 11mm CLIP SLOT, YELLOW 34899-3031 1 EYING OPTION B, 11mm CLIP SLOT, YELLOW 34899-3030 1 EYING OPTION D, 11mm CLIP SLOT, YELLOW 34899-3030 1 EYING OPTION D, 11mm CLIP SLOT, YELLOW 34899-3030 1 EYING OPTION D, 7mm CLIP SLOT, A A EYING OPTION D, 7mm CLIP SLOT, DARK GRAY 34899-3022 1 EYING OPTION C, 7mm CLIP SLOT, DARK GRAY 34899-3021 1 EYING OPTION D, 7mm CLIP SLOT, BLACK 34899-3010 1 EYING OPTION D, 7mm CLIP SLOT, SLOW 34899-3010 1 EYING OPTION D, 7mm CLIP SLOT, YELLOW 34899-3010 1 B EYING OPTION D, 7mm CLIP SLOT, YELLOW 34899-3010 1 B EYING OPTION D, 7mm CLIP SLOT, YELLOW 34899-3010 1 B EYING OPTION D, 7mm CLIP SLOT, YELLOW 34899-3010 1 B EYING OPTION D, 7mm CLIP SLOT, YELLOW 34899-3010 1 B EYING OPTION D, 7mm CLIP SLOT, YELLOW 34899-3010 1 B EYING OPTION D, 7mm CLIP SLOT, YELLOW 34899-3010 1 A ASSEMBLY DESCRIPTION ASSEMBLY DESCRIP	OBSOLETE EM-34899-3032 OBSOLETE EM-34899-3031 OBSOLETE EM-34899-3030 OOLED BUT NOT VALIDATED EM-34899-3032 ODLED BUT NOT VALIDATED EM-34899-3032 OBSOLETE EM-34899-3030 OBSOLETE EM-34899-3013 OBSOLETE EM-34899-3012 OBSOLETE EM-34899-3011 SALEABLE EM-34899-3010 POLED BUT NOT VALIDATED EM-34899-3012 OBSOLETE EM-34899-3012 OBSOLETE EM-34899-3010 POLED BUT NOT VALIDATED EM-34899-3011 OBSOLETE EM-34899-3010 PRODUCTION TOOL COMMENTS MODEL NUMBER	REFER WIRE DRESS COVER INTERFAC	
EYING OPTION B, 11mm CLIP SLOT, BLACK 34899-3041 1	OBSOLETE EM-34899-3031 OBSOLETE EM-34899-3030 OOLED BUT NOT VALIDATED EM-34899-3032 OOLED BUT NOT VALIDATED EM-34899-3032 OBSOLETE EM-34899-3031 OBSOLETE EM-34899-3013 OBSOLETE EM-34899-3012 OBSOLETE EM-34899-3011 SALEABLE EM-34899-3010 OOLED BUT NOT VALIDATED EM-34899-3012 OBSOLETE EM-34899-3011 SOLED BUT NOT VALIDATED EM-34899-3012 OBSOLETE EM-34899-3010 PRODUCTION TOOL COMMENTS MODEL NUMBER		CESHE
EYING OPTION A, 11mm CLIP SLOT, BLACK 34899-3033 1 EYING OPTION D, 11mm CLIP SLOT, YELLOW 34899-3032 1 EYING OPTION B, 11mm CLIP SLOT, YELLOW 34899-3031 1 EYING OPTION B, 11mm CLIP SLOT, YELLOW 34899-3031 1 EYING OPTION B, 11mm CLIP SLOT, YELLOW 34899-3030 1 EYING OPTION D, 7mm CLIP SLOT, YELLOW 34899-3030 1 EYING OPTION D, 7mm CLIP SLOT, DARK GRAY 34899-3022 1 EYING OPTION D, 7mm CLIP SLOT, LIGHT GRAY 34899-3021 EYING OPTION D, 7mm CLIP SLOT, LIGHT GRAY 34899-3021 EYING OPTION D, 7mm CLIP SLOT, BLACK 34899-3011 EYING OPTION D, 7mm CLIP SLOT, YELLOW 34899-3013 1 EYING OPTION D, 7mm CLIP SLOT, YELLOW 34899-3011 D EYING OPTION D, 7mm CLIP SLOT, YELLOW 34899-3011 EYING OPTION A, 7mm CLIP SLOT, YELLOW 34899-3011 ASSEMBLY DESCRIPTION AND ADDRESCRIPTION AND ADDRESCRIPTION ADDRESCRIPTION ADDRESCRIPTION ADDRESCRIPTION ADDRESCRIPTION ADDRESCRIPTION ADDRESCRIPTION ADDRE	OBSOLETE EM-34899-3030 POLED BUT NOT VALIDATED EM-34899-3032 OBSOLETE EM-34899-3031 OBSOLETE EM-34899-3030 OBSOLETE EM-34899-3013 OBSOLETE EM-34899-3012 OBSOLETE EM-34899-3011 SALEABLE EM-34899-3010 POLED BUT NOT VALIDATED EM-34899-3012 OBSOLETE EM-34899-3012 OBSOLETE EM-34899-3011 POLED BUT NOT VALIDATED EM-34899-3011 OBSOLETE EM-34899-3010 PRODUCTION TOOL COMMENTS MODEL NUMBER		
EYING OPTION D, 11mm CLIP SLOT, YELLOW 34899-3032 1 EYING OPTION B, 11mm CLIP SLOT, YELLOW 34899-3031 1 EYING OPTION B, 11mm CLIP SLOT, YELLOW 34899-3030 1 EYING OPTION A, 11mm CLIP SLOT, YELLOW 34899-3030 1 EYING OPTION D, 7mm CLIP SLOT, STONE GRAY 34899-3022 1 EYING OPTION D, 7mm CLIP SLOT, LIGHT GRAY 34899-3021 EYING OPTION D, 7mm CLIP SLOT, LIGHT GRAY 34899-3020 1 EYING OPTION D, 7mm CLIP SLOT, YELLOW 34899-3021 EYING OPTION D, 7mm CLIP SLOT, YELLOW 34899-3012 1 D TO EYING OPTION D, 7mm CLIP SLOT, YELLOW 34899-3011 D TO EYING OPTION D, 7mm CLIP SLOT, YELLOW 34899-3011 D TO EYING OPTION D, 7mm CLIP SLOT, YELLOW 34899-3011 ASSEMBLY DESCRIPTION ASSEMBLY PART NUMBER WIRE DRESS COVER INTERFACE OPTION	OOLED BUT NOT VALIDATED EM-34899-3033 OOLED BUT NOT VALIDATED EM-34899-3032 OBSOLETE EM-34899-3031 OBSOLETE EM-34899-3013 OBSOLETE EM-34899-3012 OBSOLETE EM-34899-3011 SALEABLE EM-34899-3010 OOLED BUT NOT VALIDATED EM-34899-3012 OBSOLETE EM-34899-3011 SOLED BUT NOT VALIDATED EM-34899-3011 OBSOLETE EM-34899-3010 PRODUCTION TOOL COMMENTS MODEL NUMBER	FOR DETAILS	
EYING OPTION C, 11mm CLIP SLOT, YELLOW 34899-3032 1 EYING OPTION B, 11mm CLIP SLOT, YELLOW 34899-3030 1 EYING OPTION D, 7mm CLIP SLOT, STONE GRAY 34899-3023 1 EYING OPTION D, 7mm CLIP SLOT, DARK GRAY 34899-3022 1 EYING OPTION D, 7mm CLIP SLOT, LIGHT GRAY 34899-3021 EYING OPTION D, 7mm CLIP SLOT, LIGHT GRAY 34899-3020 1 EYING OPTION D, 7mm CLIP SLOT, LIGHT GRAY 34899-3011 EYING OPTION D, 7mm CLIP SLOT, YELLOW 34899-3012 1 EYING OPTION D, 7mm CLIP SLOT, YELLOW 34899-3011 EYING OPTION D, 7mm CLIP SLOT, YELLOW 34899-3010 1 B EYING OPTION D, 7mm CLIP SLOT, YELLOW 34899-3010 1 ASSEMBLY DESCRIPTION ASSEMBLY DESCRIPTION WIRE DRESS COVER INTERFACE OPTION	OOLED BUT NOT VALIDATED OBSOLETE OOLED BUT NOT VALIDATED OOLED BUT NOT VALIDATED OOLED BUT NOT VALIDATED OBSOLETE OBSOLETE EM-34899-3012 OBSOLETE O		
EYING OPTION B, 11mm CLIP SLOT, YELLOW 34899-3030 1 24899-3030 1 25	OBSOLETE EM-34899-3031 OBSOLETE EM-34899-3013 OBSOLETE EM-34899-3012 OBSOLETE EM-34899-3011 SALEABLE EM-34899-3010 OOLED BUT NOT VALIDATED EM-34899-3013 OOLED BUT NOT VALIDATED EM-34899-3012 OBSOLETE EM-34899-3011 SALEABLE EM-34899-3010 PRODUCTION TOOL STATUS COMMENTS MODEL NUMBER		
EYING OPTION D, 7mm CLIP SLOT, STONE GRAY 34899-3022 1 C C EYING OPTION B, 7mm CLIP SLOT, LIGHT GRAY 34899-3021 1 B B C C EYING OPTION A, 7mm CLIP SLOT, LIGHT GRAY 34899-3020 1 EYING OPTION A, 7mm CLIP SLOT, BLACK 34899-3020 1 A A EYING OPTION D, 7mm CLIP SLOT, YELLOW 34899-3013 1 C C EYING OPTION C, 7mm CLIP SLOT, YELLOW 34899-3012 1 C C EYING OPTION B, 7mm CLIP SLOT, YELLOW 34899-3011 1 B EYING OPTION A, 7mm CLIP SLOT, YELLOW 34899-3010 1 ASSEMBLY DESCRIPTION ASSEMBLY PART NUMBER WIRE DRESS COVER INTERFACE OPTION INTERFACE OPTION	OBSOLETE EM-34899-3013 OBSOLETE EM-34899-3012 OBSOLETE EM-34899-3011 SALEABLE EM-34899-3010 OOLED BUT NOT VALIDATED EM-34899-3012 OOLED BUT NOT VALIDATED EM-34899-3011 OBSOLETE EM-34899-3011 SALEABLE EM-34899-3010 PRODUCTION TOOL STATUS COMMENTS MODEL NUMBER		
EYING OPTION C, 7mm CLIP SLOT, DARK GRAY 34899-3022 1 BYING OPTION B, 7mm CLIP SLOT, LIGHT GRAY 34899-3020 1 BYING OPTION D, 7mm CLIP SLOT, BLACK 34899-3013 1 D D TO EYING OPTION C, 7mm CLIP SLOT, YELLOW 34899-3012 1 C EYING OPTION B, 7mm CLIP SLOT, YELLOW 34899-3011 1 B EYING OPTION B, 7mm CLIP SLOT, YELLOW 34899-3011 1 B EYING OPTION A, 7mm CLIP SLOT, YELLOW 34899-3010 1 ASSEMBLY DESCRIPTION ASSEMBLY PART NUMBER WIRE DRESS COVER INTERFACE OPTION	OBSOLETE EM-34899-3012 OBSOLETE EM-34899-3011 SALEABLE EM-34899-3010 OOLED BUT NOT VALIDATED EM-34899-3012 OOLED BUT NOT VALIDATED EM-34899-3012 OBSOLETE EM-34899-3011 SALEABLE EM-34899-3010 PRODUCTION TOOL STATUS COMMENTS MODEL NUMBER		
EYING OPTION B, 7mm CLIP SLOT, LIGHT GRAY 34899-3021 1 8 EYING OPTION A, 7mm CLIP SLOT, BLACK 34899-3020 1 8 EYING OPTION D, 7mm CLIP SLOT, YELLOW 34899-3013 1 C EYING OPTION C, 7mm CLIP SLOT, YELLOW 34899-3012 1 C EYING OPTION B, 7mm CLIP SLOT, YELLOW 34899-3011 1 B EYING OPTION A, 7mm CLIP SLOT, YELLOW 34899-3010 1 ASSEMBLY PART NUMBER WIRE DRESS COVER INTERFACE OPTION ASSEMBLY NUMBER WIRE DRESS COVER INTERFACE OPTION	OBSOLETE EM-34899-3011 SALEABLE EM-34899-3010 DOLED BUT NOT VALIDATED EM-34899-3012 OBSOLETE EM-34899-3011 SALEABLE EM-34899-3010 PRODUCTION TOOL STATUS COMMENTS MODEL NUMBER		
EYING OPTION A, 7mm CLIP SLOT, BLACK 34899-3020 1 A EYING OPTION D, 7mm CLIP SLOT, YELLOW 34899-3013 1 C EYING OPTION C, 7mm CLIP SLOT, YELLOW 34899-3012 1 C EYING OPTION B, 7mm CLIP SLOT, YELLOW 34899-3011 1 B EYING OPTION A, 7mm CLIP SLOT, YELLOW 34899-3010 1 ASSEMBLY PART NUMBER WIRE DRESS COVER INTERFACE OPTION ASSEMBLY NUMBER ASSEMBLY NUMBER	SALEABLE COLED BUT NOT VALIDATED COLED BUT NOT VALIDATED CONSOLETE SALEABLE PRODUCTION TOOL STATUS EM-34899-3012 EM-34899-3011 EM-34899-3010 EM-34899-3010 EM-34899-3010 EM-34899-3010		
EYING OPTION D, 7mm CLIP SLOT, YELLOW 34899-3013 1 C EYING OPTION B, 7mm CLIP SLOT, YELLOW 34899-3011 1 B EYING OPTION A, 7mm CLIP SLOT, YELLOW ASSEMBLY DESCRIPTION ASSEMBLY NUMBER ASSEMBLY NUMBER WIRE DRESS COVER INTERFACE OPTION	DOLED BUT NOT VALIDATED DOLED BUT NOT VALIDATED DOSOLETE SALEABLE PRODUCTION TOOL STATUS EM-34899-3012 EM-34899-3011 EM-34899-3010 EM-34899-3010 EM-34899-3010 EM-34899-3010		
EYING OPTION C, 7mm CLIP SLOT, YELLOW EYING OPTION B, 7mm CLIP SLOT, YELLOW 34899-3011 1 B EYING OPTION A, 7mm CLIP SLOT, YELLOW 34899-3010 1 A ASSEMBLY PART NUMBER WIRE DRESS COVER INTERFACE OPTION TO TO TO TO TO TO TO TO TO	OOLED BUT NOT VALIDATED OBSOLETE SALEABLE PRODUCTION TOOL STATUS EM-34899-3011 EM-34899-3010 EM-34899-3010 EM-34899-3010 EM-34899-3010		
EYING OPTION B, 7mm CLIP SLOT, YELLOW 34899-3011 1	OBSOLETE EM-34899-3011 SALEABLE EM-34899-3010 PRODUCTION TOOL STATUS COMMENTS MODEL NUMBER		
ASSEMBLY PART NUMBER WIRE DRESS COVER INTERFACE OPTION	SALEABLE EM-34899-3010 PRODUCTION TOOL STATUS COMMENTS MODEL NUMBER		
DESCRIPTION PART NUMBER INTERFACE OPTION	STATUS COMMENTS MODEL NOMBER		
DESCRIPTION PART NUMBER INTERFACE OPTION	STATUS COMMENTS MODEL NOMBER		
	DI D		
	PLR 1x3 CONNECTOR HOUSING, KEYING OPTION D 11mm CLIP SLOT 1x3 CONNECTOR HOUSING, KEYING OPTION C 11mm CLIP SLOT 1x3 CONNECTOR HOUSING, KEYING OPTION B 11mm CLIP SLOT	DARK GRAY SPS/NYLON GF20	
	1x3 CONNECTOR HOUSING, KEYING OPTION A 11mm CLIP SLOT		
	1x3 CONNECTOR HOUSING, KEYING OPTION D 11mm CLIP SLOT		
	1x3 CONNECTOR HOUSING, KEYING OPTION C 11mm CLIP SLOT		
	1x3 CONNECTOR HOUSING, KEYING OPTION B 11mm CLIP SLOT		
	1x3 CONNECTOR HOUSING, KEYING OPTION A 11mm CLIP SLOT		
	1x3 CONNECTOR HOUSING, KEYING OPTION D 7mm CLIP SLOT	STONE GRAY SPS/NYLON GF20	
	1x3 CONNECTOR HOUSING, KEYING OPTION C 7mm CLIP SLOT	DARK GRAY SPS/NYLON GF20	
	1x3 CONNECTOR HOUSING, KEYING OPTION A 7mm CLIP SLOT		
	1x3 CONNECTOR HOUSING, KEYING OPTION A 7mm CLIP SLOT		
	1x3 CONNECTOR HOUSING, KEYING OPTION D 7mm CLIP SLOT	YELLOW SPS/NYLON GF20	
	1x3 CONNECTOR HOUSING, KEYING OPTION C 7mm CLIP SLOT		
	1x3 CONNECTOR HOUSING, KEYING OPTION B 7mm CLIP SLOT	YELLOW SPS/NYLON GF20	
	1x3 CONNECTOR HOUSING, KEYING OPTION A 7mm CLIP SLOT	YELLOW SPS/NYLON GF20	
	DESCRIPTION	COLOR MATERIAL	
	BOM/APPLICABLE COMPONEN	NTS TABLE	
LEGEND TABLE ABREVIATION COMPONENT A CONNECTOR HOUSING KEYING OPTION A B CONNECTOR HOUSING KEYING OPTION B C CONNECTOR HOUSING KEYING OPTION C D CONNECTOR HOUSING KEYING OPTION D		THIS DRAWING CONTAINS INFORMATION THAT IS PROPRIETARY TO MOLEX ELECTRONIC TECHNOLOGIES, LLC AND SHOULD NOT BE L DIMENSION UNITS SCALE CURRENT REV DESC: OBSOLETE PART NUMBER	
		mm 1:1 GENERAL TOLERANCES (UNLESS SPECIFIED) 1.2MM 1X2, 1	
		ANGULAR TOL ± 3.0 ° 4 PLACES ± DRWN: AKUMAR19 SEALED ASSEMBLY C REMOVED CPA3 AND REPL 64	CABLE SEAL 63 PLACED WITH C
		3 PLACES ± CHK'D: GGA 2020/11/30 PRODUCT CUSTO	
		1 PLACE	1 PSD



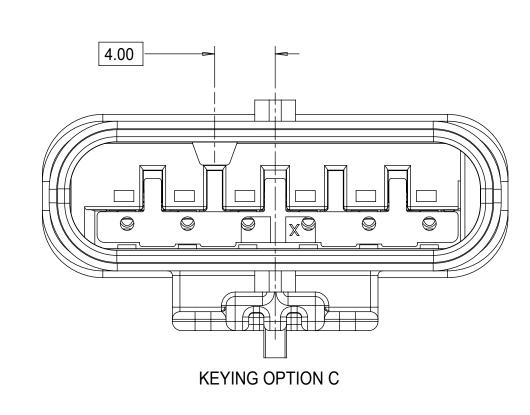


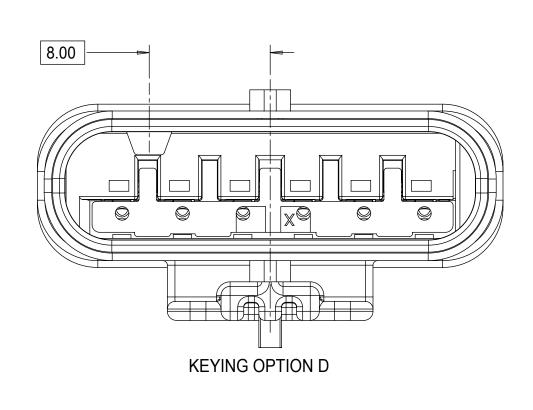






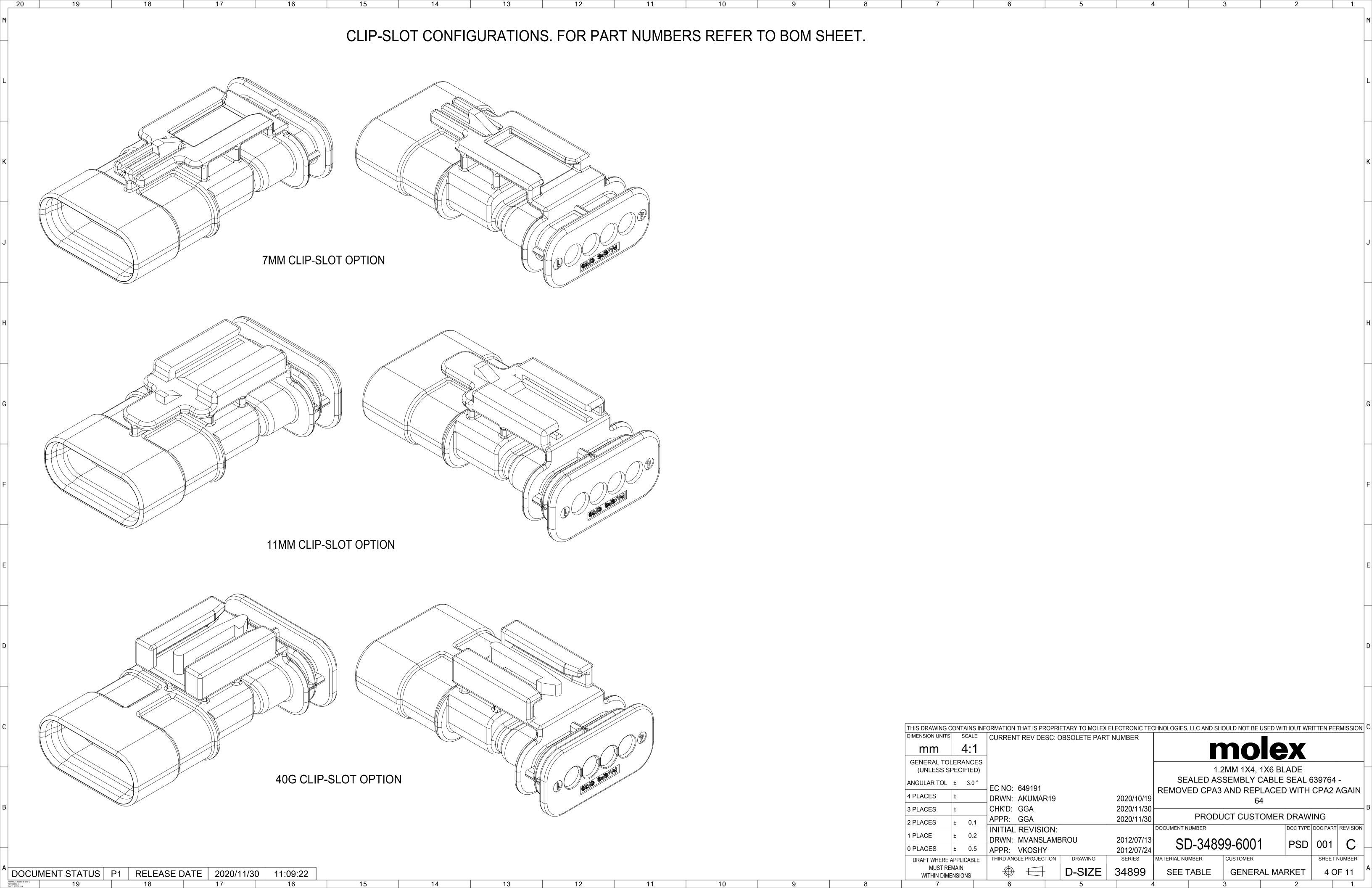
KEYING OPTION A

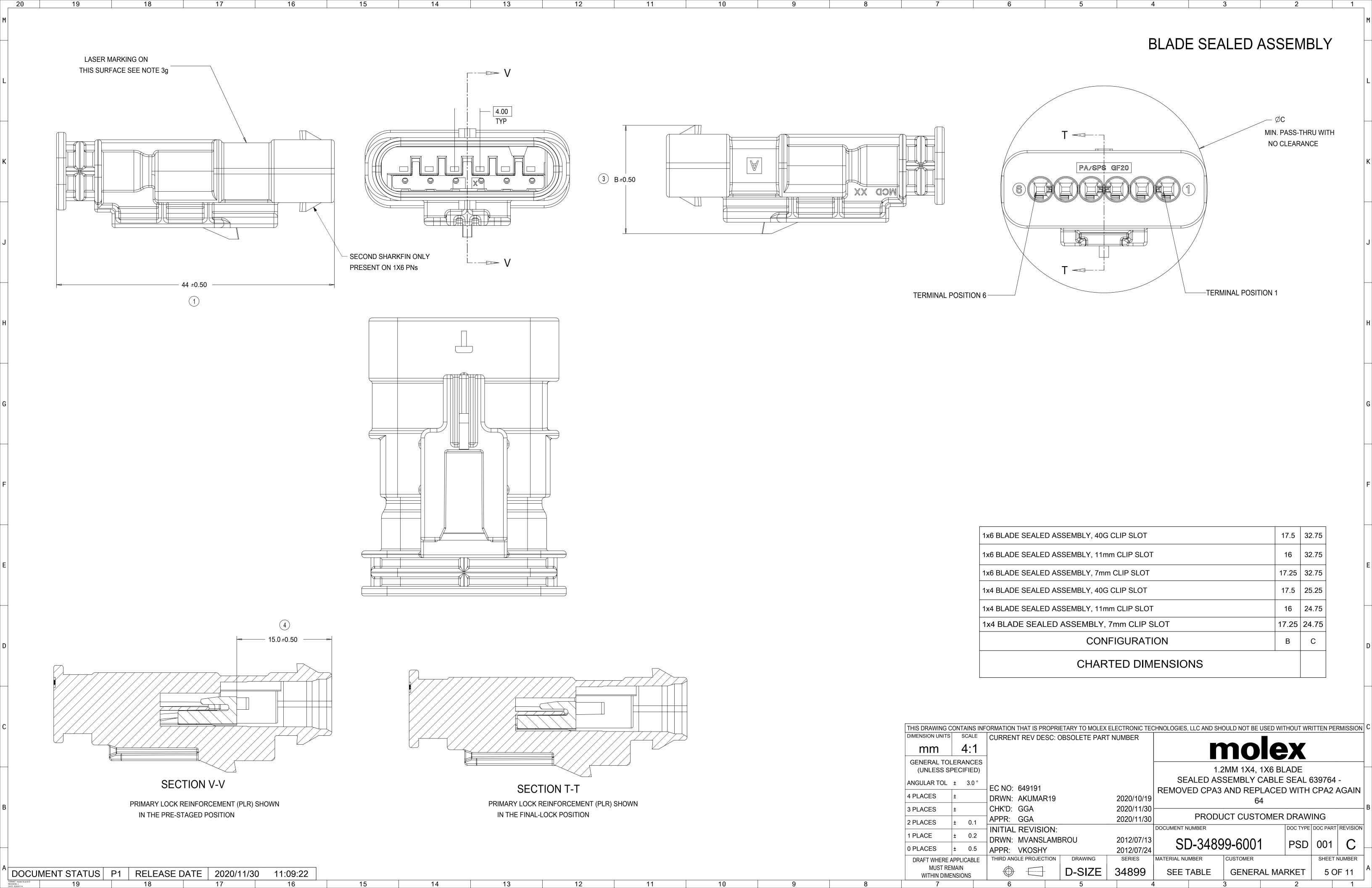




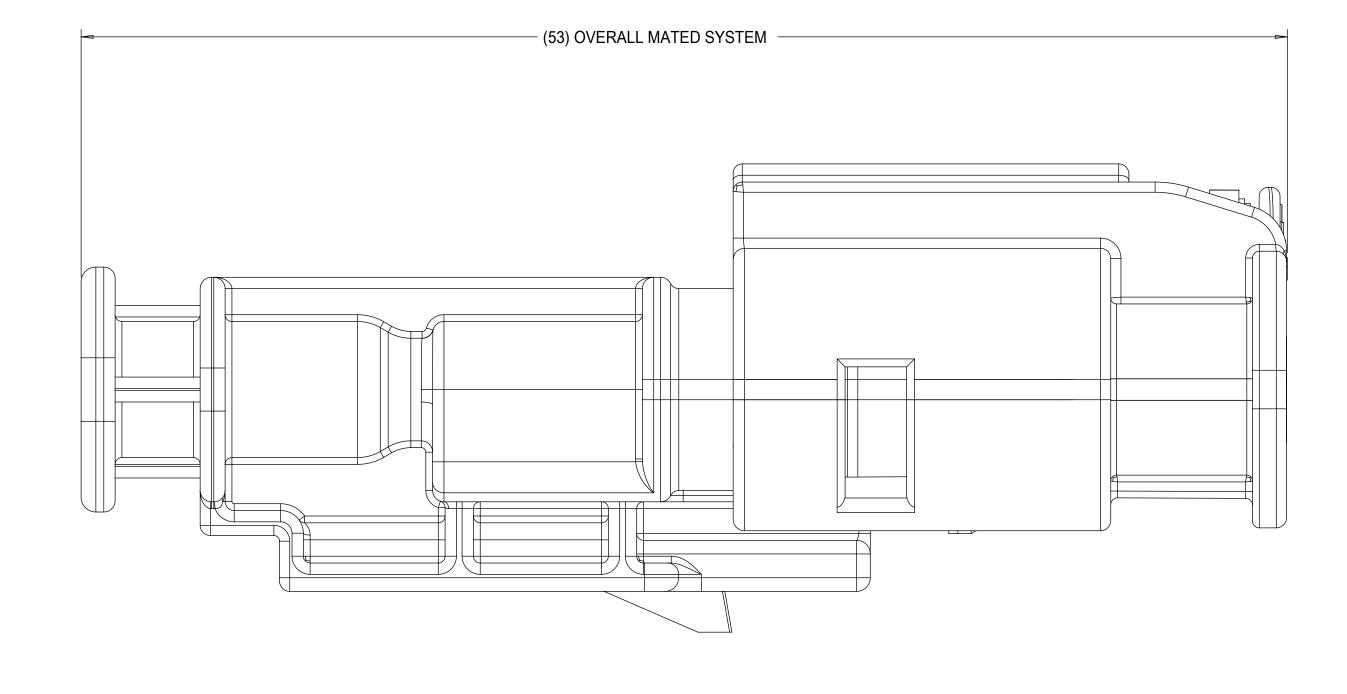
THIS DRAWING C	ONTAINS INF	ORMATION THAT IS PROP	RIETARY TO MOLEX	ELECTRONIC TEC	CHNOLOGIES,	LLC AND SH	OULD NOT BE U	JSED WIT	THOUT WR	ITTEN PEI	RMISSION
DIMENSION UNITS	SCALE	CURRENT REV DESC	OBSOLETE PAR	T NUMBER							
mm	4:1						no	le	X		
GENERAL TOL (UNLESS SF					_		2MM 1X4, 1				
ANGULAR TOL	± 3.0 °	FO NO. 040404				_	SEMBLY C				
4 PLACES	±	EC NO: 649191 DRWN: AKUMAR19)	2020/10/19	_	ED CPA3	AND REPL 64	_	O WITH	CPA2	AGAIN
3 PLACES	±	CHK'D: GGA		2020/11/30							
2 PLACES	± 0.1	APPR: GGA		2020/11/30		PRODU	JCT CUSTO	JMER	DRAW	ING	
		INITIAL REVISION	:		DOCUMENT N	UMBER			DOC TYPE	DOC PART	REVISION
1 PLACE	± 0.2	DRWN: MVANSLAN	/BROU	2012/07/13	C C	7 2400	00 6004		DCD	004	
0 PLACES	± 0.5	APPR: VKOSHY		2012/07/24) SL	J-3408	99-6001		PSD	001	
DRAFT WHERE A		THIRD ANGLE PROJECTION	I DRAWING	SERIES	MATERIAL NUI	MBER	CUSTOMER			SHEET	NUMBER
MUST RE WITHIN DIME			D-SIZE	34899	SEE T	ABLE	GENERA	AL MA	RKET	3 O	F 11
7		6	5	4	4		3		2		1

DOCUMENT STATUS P1 RELEASE DATE 2020/11/30 11:09:22



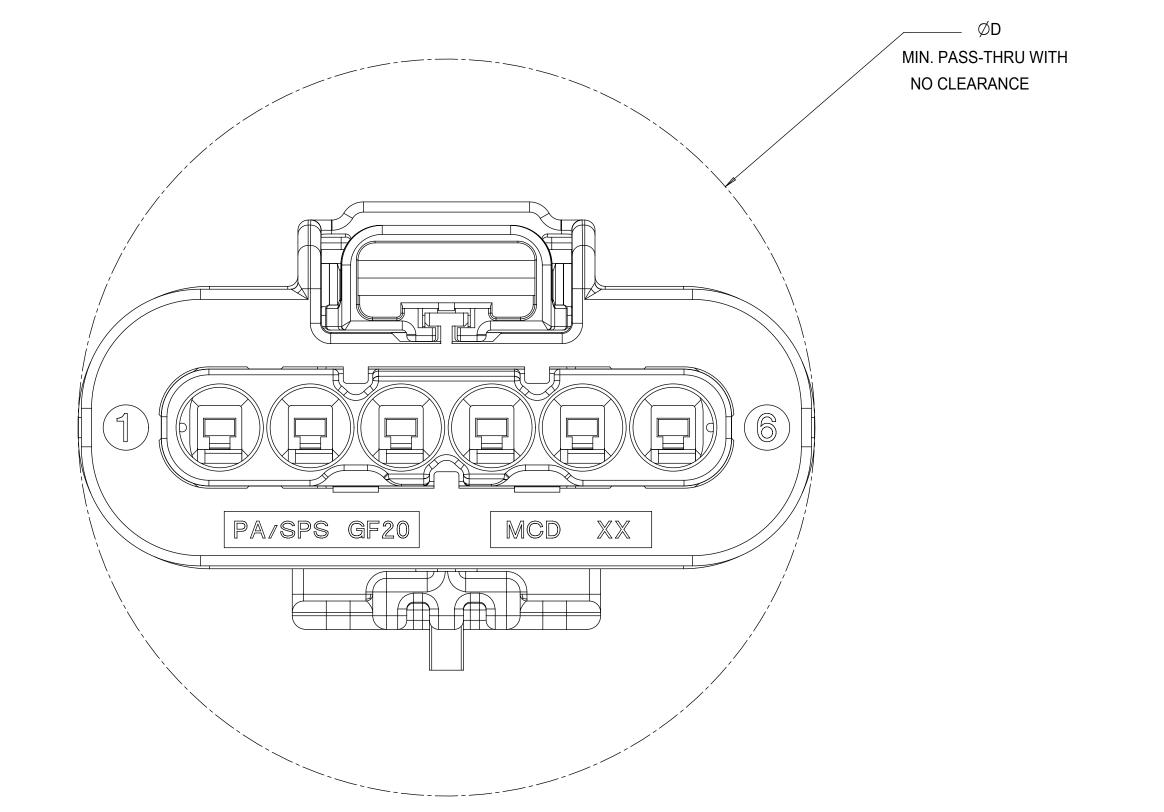






1x6 RECEPTACLE MATED TO 1x6 BLADE, 40 CLIP SLOT	TBD
1x6 RECEPTACLE MATED TO 1x6 BLADE, 11mm CLIP SLOT	33.5
1x6 RECEPTACLE MATED TO 1x6 BLADE, 7mm CLIP SLOT	33.5
1x4 RECEPTACLE MATED TO 1x4 BLADE, 40G CLIP SLOT	25.50
1x4 RECEPTACLE MATED TO 1x4 BLADE, 11mm CLIP SLOT	25.50
1x4 RECEPTACLE MATED TO 1x4 BLADE, 7mm CLIP SLOT	25.50
1.2mm CONNECTION SYSTEM CONFIGURATION	D

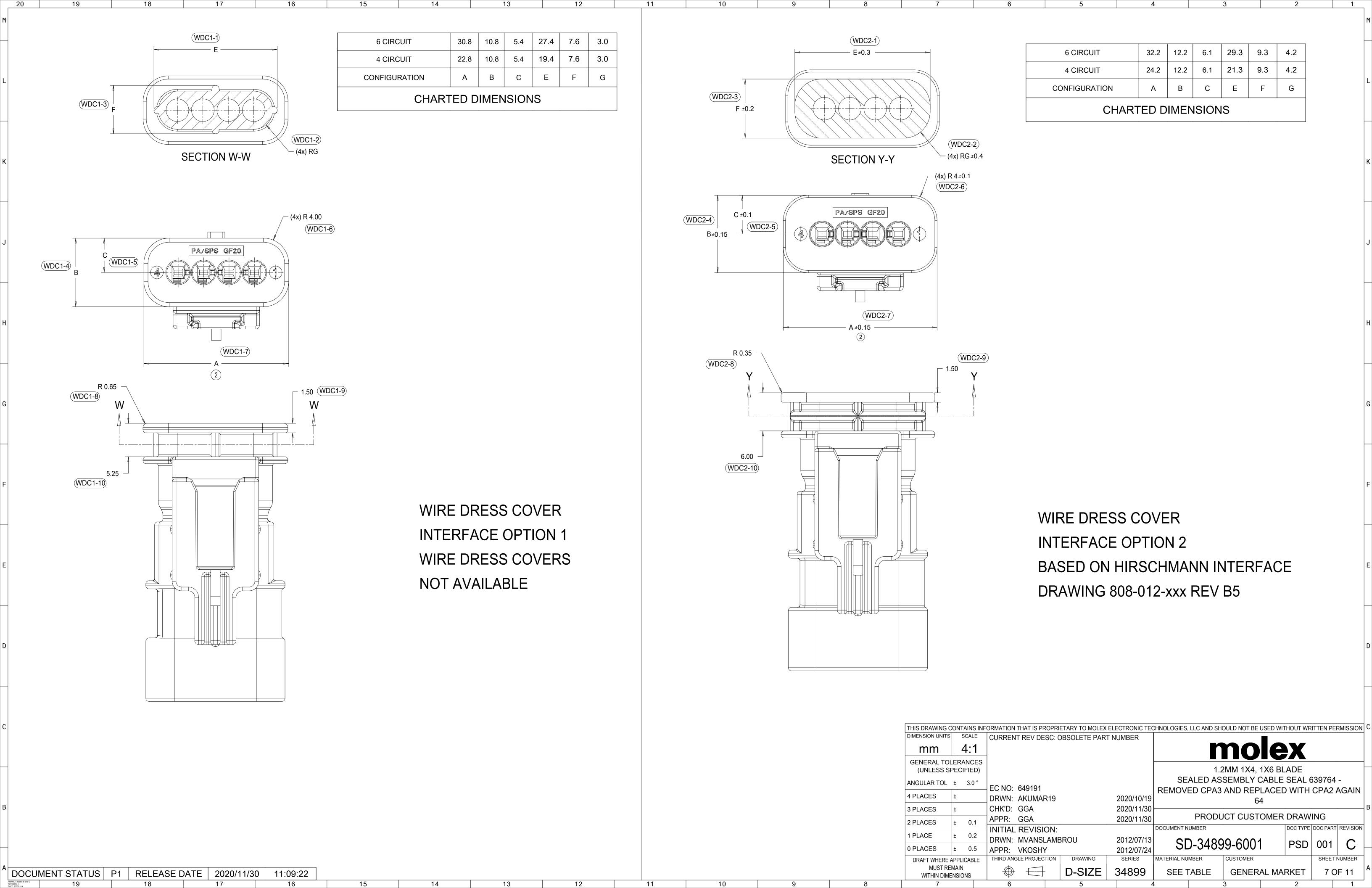
CHARTED DIMENSIONS





_															
ļ	THIS DRAWING C		AINS INF				ETARY TO MOLEX		CHNOLOGIES, T	LLC AND SH	OULD NOT BE	USED WIT	THOUT WR	ITTEN PE	RMISSION
	mm		6:1	CURREN	I KEV DE	SU: (OBSOLETE PAR	INUMBER			no	le	X		
	GENERAL TOL (UNLESS SI								0.5	1.2	2MM 1X4,	1X6 BL	ADE	200704	
	ANGULAR TOL	±	3.0 °	EC NO:	6/0101				_	_	SEMBLY (_		
	4 PLACES	±		DRWN:	AKUMAF	R19		2020/10/19		ED CPA3	AND REP		VVIIH	CPA2	AGAIN
	3 PLACES	±		CHK'D:	GGA			2020/11/30		DDODL				INIO	-
	2 PLACES	±	0.1	APPR:	GGA			2020/11/30	-		JCT CUST	OMER			
f	1 PLACE	±	0.2	INITIAL	REVISION	ON:			DOCUMENT N	UMBER			DOC TYPE	DOC PART	REVISION
-	TPLACE	Ĭ	0.2	DRWN:	MVANSL	.AME	BROU	2012/07/13	20	7_2/120	9-6001	1	PSD	001	
	0 PLACES	±	0.5	APPR:	VKOSHY	′		2012/07/24)-0 4 03	000		130	001	
	DRAFT WHERE APPLICABLE		ICABLE	THIRD AND	SLE PROJEC	ΓΙΟΝ	DRAWING	SERIES	MATERIAL NU	MBER	CUSTOMER			SHEET	NUMBER
	MUST RE WITHIN DIME						D-SIZE	34899	SEE TABLE GENERAL MARK			RKET	Γ 6 OF 11		
	7			6			5		4		3		2		1

DOCUMENT STATUS P1 RELEASE DATE 2020/11/30 11:09:22

MODEL USED "AM-120-S-006-1-Z01"







| DOCUMENT STATUS | P1

RELEASE DATE | 2020/11/30

11:09:22

1x4 BLADE SEALED ASSEMBLY BOM FOR WIRE DRESS COVER INTERFACE 2 REFER WIRE DRESS INTERFACE SHEET FOR DETAILS

THIS DRAWING CONTAINS INFORMATION THAT IS PROPRIETARY TO MOLEX ELECTRONIC TECHNOLOGIES, LLC AND SHOULD NOT BE USED WITHOUT WRITTEN PERMISSION | DIMENSION UNITS | SCALE | CURRENT REV DESC: OBSOLETE PART NUMBER molex 1.2MM 1X4, 1X6 BLADE SEALED ASSEMBLY CABLE SEAL 639764 -EC NO: 649191 REMOVED CPA3 AND REPLACED WITH CPA2 AGAIN DRWN: AKUMAR19 2020/10/19 2020/11/30 CHK'D: GGA PRODUCT CUSTOMER DRAWING APPR: GGA 2020/11/30 DOCUMENT NUMBER DOC TYPE DOC PART REVISION INITIAL REVISION: 1 PLACE DRWN: MVANSLAMBROU 2012/07/13 SD-34899-6001 PSD | 001 | **C** 0 PLACES APPR: VKOSHY 2012/07/24 THIRD ANGLE PROJECTION SHEET NUMBER MATERIAL NUMBER DRAFT WHERE APPLICABLE 34899 SEE TABLE **GENERAL MARKET** WITHIN DIMENSIONS

