# **SMT Power Inductor**

Power Beads - PA2607.XXXNL/PA2607.XXXAHL Series













Current Rating: Over 90 Apk

Inductance Range: 115nH to 300nH

*•* **Height:** 7.5mm and 7.6mm Max

Footprint: 10.4mm x 7.9mm Max

Electrical Specifications @ 25°C — Operating Temperature -40°C to +130°C <sup>7</sup>								
Part Number	Inductance <sup>1</sup> @ OADC	Inductance @Irated	Irated <sup>2</sup>	DCR <sup>3</sup>	Saturation Current <sup>4</sup> (A TYP)		Heating Current <sup>6</sup>	Heigh mm*
Commerical	(nH +/- 15%)	(nH TYP)	(ADC)	(mΩ nominal)	25℃	100°C	(A TYP)	(inches)
PA2607.121NL	115	115	41	0.29 +/- 7% (.XXNL) 0.29 +/- 5% (.XXXAHL)	94	80	41	7.4* (.291)
PA2607.151NL	150	150	41		72	61		
PA2607.181NL	175	175	41		62	53		
PA2607.211NL	215	195	41		48	41		7.3* (.287)
PA2607.231NL	230	208	37		43	37		
PA2607.271NL	270	241	34		37	34		
PA2607.301NL	300	260	28		32	28		

#### NOTES:

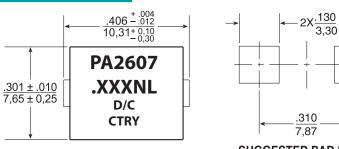
- 1. Inductance measured at 100kHz, 100mVrms.
- 2. Inductance at Irated is the value of the inductance at 25°C at the listed rated current.
- 3. The nominal DCR is measured from point (a) to point (b), as shown below on the mechanical drawing. The standard part (PA2607.XXXNL) has a DCR tolerance of +/-7%. A tighter DCR tolerance of +/-5% is available by changing the NL suffix to AHL (i.e. PA2607.211NL becomes PA2607.211AHL).
- 4. The saturation current is the typical current which causes the inductance to drop by 20% at the stated ambient temperatures (25°C and 100°C). This current is determined by placing the component in the specified ambient environment and applying a short duration pulse current(to eliminate self-heating effects) to the component.
- 5. The heating current is the DC current which causes the part temperature to increase by approximately 40°C.
- 6. In high volt\*time applications, additional heating in the component can occur due to

- core losses in the inductor which may necessitate derating the current in order to limit the temperature rise of the component. To determine the approximate total losses (or temperature rise) for a given application, the coreloss and temperature rise curves can be used
- Optional Tape & Reel packaging can be ordered by adding a "T" suffix to the part number (i.e. PA2607.211NL becomes PA2607.211NLT). Pulse complies to industry standard tape and reel specification EIA481.
  - The temperature of the component (ambient plus temperature rise) must be within the stated operating temperature range.



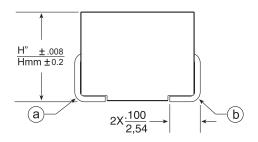
## Mechanical Schematic

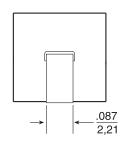
### PA2607.XXXNL/PA2607.XXXHNL





SUGGESTED PAD LAYOUT





\*Please note that marking shown is for the PA2607.XXXNL parts.

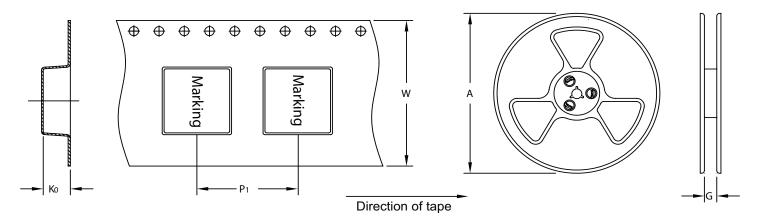
Marking for AHL parts is the same except PA2607.XXXNL is replaced
by PA2607.XXXAHL.

**Weight** ......2.4grams **Tape & Reel** ......400/reel

**Dimensions:**  $\frac{\text{Inches}}{\text{mm}}$ 

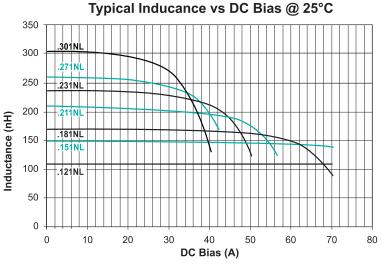
Unless otherwise specified, all tolerances are  $\pm \frac{.010}{0.25}$ 

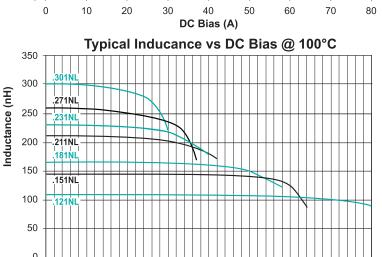
## **TAPE & REEL INFO**



SURFACE MOUNTING TYPE, REEL/TAPE LIST							
PART NUMBER	REEL SIZE (mm)		TAPE SIZE (mm)			QTY	
PART NUMBER	Α	G	P1	W Ko		PCS/REEL	
PA2607.XXXNL/PA2607.XXXHNL	Ø330	24.4	16.0	24.0	8.1	400	

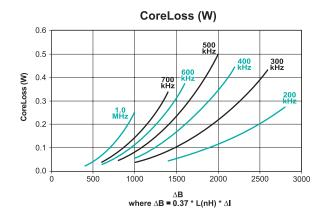


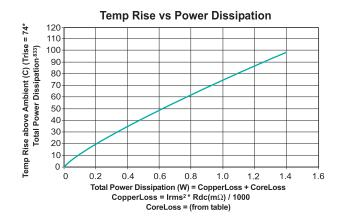




40

DC Bias (A)





#### For More Information

10

20

For More information							
	Pulse Worldwide Headquarters 15255 Innovation Drive Ste 100 San Diego, CA 92128 U.S.A.	Pulse Europe Pulse Electronics GmbH Am Rottland 12 58540 Meinerzhagen Germany	Pulse China Headquarters Pulse Electronics (ShenZhen) CO., LTD D708, Shenzhen Academy of Aerospace Technology, The 10th Keji South Road, Nanshan District, Shenzhen, P.R. China 518057	Pulse North China Room 2704/2705 Super Ocean Finance Ctr. 2067 Yan An Road West Shanghai 200336 China	Pulse South Asia 3 Fraser Street 0428 DUO Tower Singapore 189352	Pulse North Asia 1F., No.111 Xiyuan Rd Zhongli City Taoyuan City 32057 Taiwan (R.O.C)	
	Tel: 858 674 8100 Fax: 858 674 8262	Tel: 49 2354 777 100 Fax: 49 2354 777 168	Tel: 86 755 33966678 Fax: 86 755 33966700	Tel: 86 21 62787060 Fax: 86 2162786973	Tel: 65 6287 8998 Fax: 65 6280 0080	Tel: 886 3 4356768 Fax: 886 3 4356820	

70

Performance warranty of products offered on this data sheet is limited to the parameters specified. Data is subject to change without notice. Other brand and product names mentioned herein may be trademarks or registered trademarks of their respective owners. © Copyright, 2020. Pulse Electronics, Inc. All rights reserved.