


BOTTOM MOUNT SOCKET STRIPS

(2.54 mm) .100" PITCH • BSW SERIES



BSW Mates:

TSW, MTSW, HTSW, MTLW, TSM, EW, ZW, HW, DW, PHT

FEATURES

- Bottom mount socket strips accept .025" SQ terminals.
- Ideal for soldering and plugging from the same side of the board.
- For low-profile connections and high temperature soldering.

SPECIFICATIONS

Insulator Material: Black Thermoplastic Insulation Resistance: 5000 MW min Contact Material: Phosphor Bronze Plating: Au or Sn over $50~\mu^{\text{w}}$ (1.27 μm) Ni Operating Temp Range: $-55~^{\circ}\text{C}$ to $+125~^{\circ}\text{C}$ with Gold $-55~^{\circ}\text{C}$ to $+105~^{\circ}\text{C}$ with Tin Withstanding Voltage: 1000~VRMS @ 60~Hz Insertion Depth: 13.68~mm) .145 $^{\circ}$ to $14.55~^{\circ}\text{C}$) with 15.68~mm) .250 $^{\circ}$

PROCESSING

Lead-Free Solderable: Wave only

ALSO AVAILABLE

Other Plating (MOQ Required)



02 thru 36

-24 = Low Insertion Force

LEAD

STYLE

-04

Lead

Standard

PLATING OPTION

L = 10 μ" (0.25 μm) Gold contact, Matte Tin on tail

 $-G \\ = 20 \ \mu'' \ (0.51 \ \mu m) \\ Gold \ contact, \\ Gold \ Flash \ on \ tail$

-T = Matte Tin (Not available with Low Insertion Force)

ROW OPTION

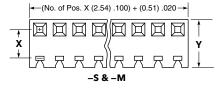
-S = Single Row

-M = Single Row More Plug Space

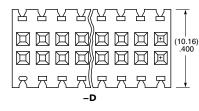
-D = Double Row

OTHER OPTION

-\$
= Standoffs
for single
and double
rows only
(-S & -D only)



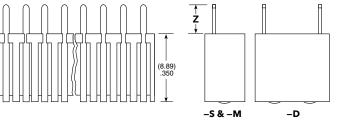
ROW OPTION	х	Y
_S	(2.54) .100	(5.08) .200
-M	(3.81) .150	(6.35) .250



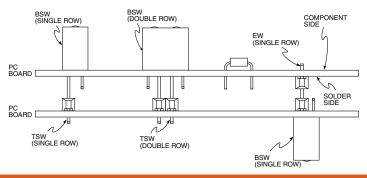
ROW OPTION	z
-S*	(4.31) .170
-M	(3.43) .135
-D*	(4.32) .170

*Less (0.38 mm) .015" with standoffs

-S STANDOFF



APPLICATIONS



Note:

Some lengths, styles and options are non-standard, non-returnable.