

RUGGED HIGH-SPEED STRIPS



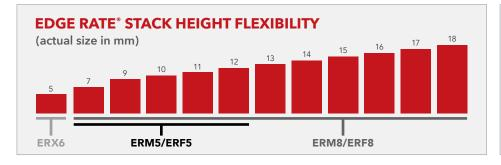
Edge Rate® rugged high-speed connector strips are designed for high speed, high cycle applications, and enabled by Samtec's signal integrity-optimized Edge Rate® contact system.

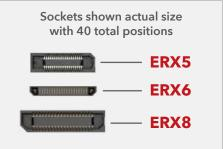
- Choice of 0.50 mm, 0.635 mm or 0.80 mm pitch
- 0.50 mm pitch system offers up to 40% PCB space savings vs. 0.80 mm pitch
- 0.635 mm pitch system with extremely slim 2.5 mm body width
- Rugged latching, locking and 360° shielding
- Up to 1.5 mm contact wipe; robust when "zippered" during unmating
- Compatible with UMPT/UMPS for power/signal flexibility





Signal integrity-optimized Edge Rate® contact system reduces broadside coupling

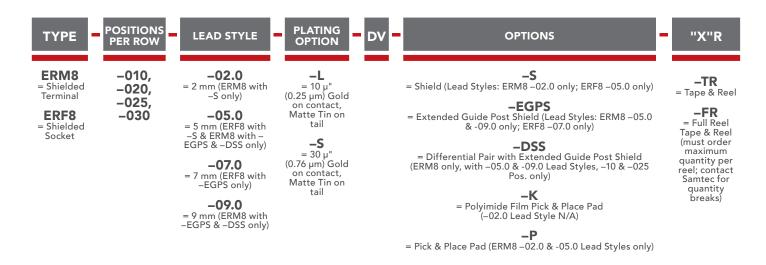




KEY SPECIFICATIONS

SERIES	PITCH	STACK HEIGHTS	TOTAL PINS / PAIRS	INSULATOR MATERIAL	TERMINAL MATERIAL	PLATING	OPERATING TEMP RANGE	LEAD-FREE SOLDERABLE
ERM5 / ERF5	0.50 mm	7-12 mm	20-150		Phosphor Bronze or BeCu (ERM5), BeCu (ERF5)	Au or Sn	-55 °C to +125 °C	Yes
ERM6 / ERF6	0.635 mm	5 mm	20-120	Black LCP	Copper Alloy			
ERM8 / ERF8	0.80 mm	7-18 mm	10-200		Phosphor Bronze or BeCu (ERM8), BeCu (ERF8)			

(0.80 mm) .0315" PITCH • SHIELDED HIGH-SPEED HEADERS & SOCKETS

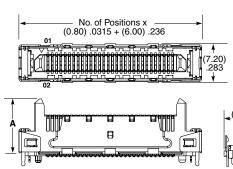


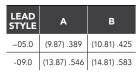
ERM8-S Board Mates:

See "Mated Height" Chart

(Note: ERF8-S does not mate with ERM8-EGPS)









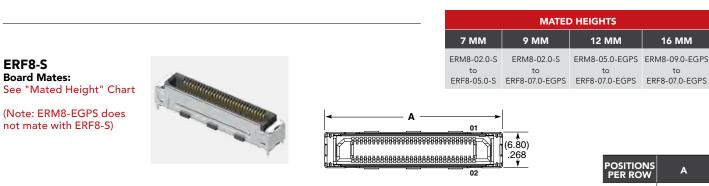
-S OPTION

(5.97)

.235

-EGPS OR -DSS OPTION

View complete specifications at: samtec.com?ERM8



LEAD	В	В		(7.20)
STYLE	(-S)	(-EGPS)	4112	'-
-05.0	(5.90) .232	N/A	B	
-07.0	N/A	(7.42) .292	<u> </u>	
- 1		.272		-S

-010 (18.00) .71 -020 (26.00) 1.02 -025 (30.00) 1.18 -030 (34.00) 1.34

View complete specifications at: samtec.com?ERF8

Note:

Some lengths, styles and options are non-standard, non-returnable.