

(2.54 mm) .100"

C SOCKET & TERMINAL CABLE

Mates with:

TSW, MTSW, TST, HTST, EW, ZST, MTLW, TSM, EJH-02 (HCSD only)

SPECIFICATIONS

For complete specifications and recommended PCB layouts see www.samtec.com?HCSD or www.samtec.com?HCSS

HCSD, HCSS Insulator Material: Black Liquid Crystal Polymer Flammability Rating: UL 94V-O Insulation Resistance:

5000 MΩ

Temperature Range: -20 °C to +105 °C

-20 °C to +105 °C (Rainbow Cable) -40 °C to +105 °C (Gray Cable) Voltage RAting: 425 VAC/600 VDC

Contact:

Phosphor Bronze

Plating: 10 μ" (0.25 μm) Au on contact area, 150 μ" (3.81 μm)

Sn on balance over 50 μ" (1.27 μm) Ni. **Lead Size Range:** 0.24" (0.61 mm) SQ to 0.026" (0.66 mm) SQ to 1.026" (0.66 mm) SQ to 1.026" (0.70 mm) to 1.026" (1.70 mm)

.185" (4.70 mm) to .250" (6.35 mm)

Wire: 28 AWG 7/36 stranded Tinned Copper RoHS Compliant:

SPECIFICATIONS

For complete specifications and recommended PCB layouts see www.samtec.com?HCMD or www.samtec.com?HCMS

HCMD, HCMS Insulator Material:

Black Liquid Crystal Polymer Flammability Rating:

Insulation Resistance:

5000 MΩ

Temperature Range:

-20 °C to +105 °C (Rainbow Cable)

-40 °C to +105 °C (Gray Cable)

Voltage RAting:
425 VAC/600 VDC

Terminal:

Phosphor Bronze

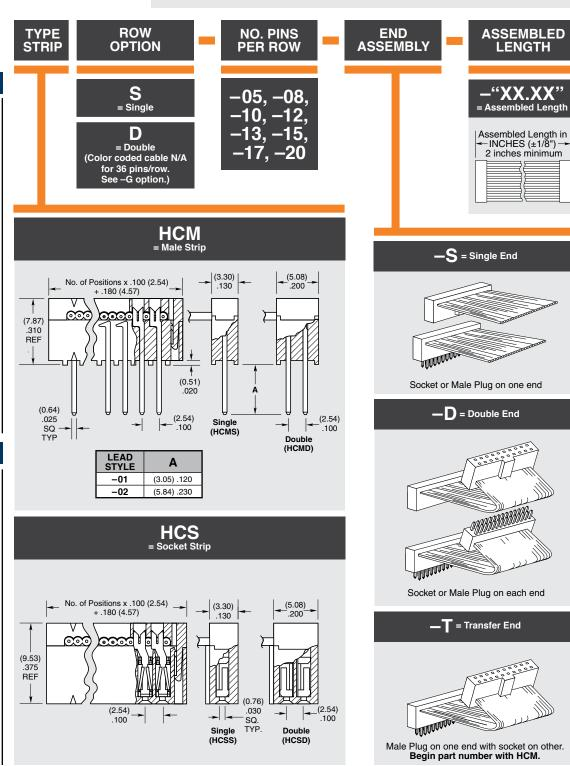
Plating: Sn over 50 μ" (1.27 μm) Ni


28 AWG 7/36 stranded Tinned Copper **RoHS Compliant:**

Yes

Note:

IDC assemblies are non-standard, non-returnable.

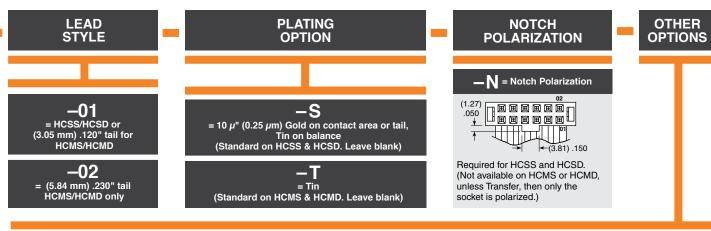





-G for Gray cable with one red edge.



HCMD, HCMS, HCSD, HCSS SERIES





I WWW.SAMTEC.COM

#1 wire opposite position #1

Same as -S "XX" except outer strip connected to conductor #2 and inside

strip connected to conductor #1.

Requires -SXX, -WXX or -DXX