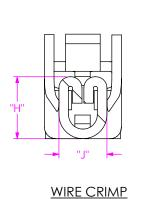


revision j



SCALE 20:1

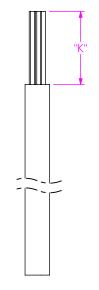
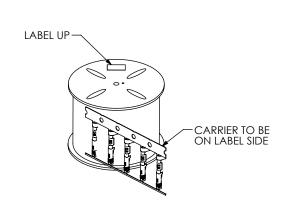


TABLE 2									
P/N	AWG	STRANDS / AWG	INSULATION OD	"H"	"J"	"K"	"P" MAX (TAB LENGTH)	"Q" MAX (VESTIGE LENGTH)	PULL FORCE (LBS)
CC81X-2830-01-X	30	7/38	0.7366 - 0.889	.432	.838	3.180	.0075	.0010	1.5
	30TC	7/38	0.7366 - 0.889	.432	.838	3.180	.0075	.0010	1.5
	28	7/36	0.8128 - 0.9652	.457	.838	3.180	.0075	.0010	2
	28TC	7/36	0.8128 - 0.9652	.457	.838	3.180	.0075	.0010	2
CC81X-2426-01-X	26	7/34	1.2192 - 1.3716	.584	.889	3.180	.0075	.0010	3
	24TC	7/32	1.0414 - 1.1938	.711	.889	3.180	.0075	.0010	5
	24	7/32	1.3462-1.4986	.711	.889	3.180	.0075	.0010	5

INSULATOR STRIP LENGTH

FIG 2 RECOMMENDED PROCESSING

UNWINDING DIRECTION



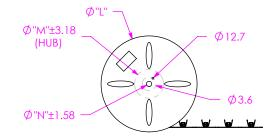


FIG 3
REEL SPECIFICATIONS

TABLE 3								
SUPPLIED	REEL PART NUMBER	"L"	"M"	"N"				
-R	R-24-05.00-0.75-P	609.6	203.20	28.58				

PROPRIETARY NOTE

THIS DOCUMENT CONTAINS CONFIDENTIAL AND PROPRIETARY INFORMATION AND ALL DESIGN, MANUFACTURING, REPRODUCTION, USE, PATENT RIGHTS AND SALES RIGHTS ARE EXPRESSLY RESERVED BY SAMITE, CH. THIS DOCUMENT SHALL NOT BE DISCLOSED, IN WHOLE OR PART, TO ANY UNAUTHORIZED PERSON OR ENTITY NOR REPRODUCED, TRANSFERRED OR HOROPROFATED IN ANY OTHER PROJECT. IN ANY MANINER WITHOUT THE EXPRESS WRITTEN CONSENT OF SAMITE, LINE

DO NOT SCALE DRAWING

SHEET SCALE: 8:1



520 PARK EAST BLVD, NEW ALBANY, IN 47150 PHONE: 812-944-6733 FAX: 812-948-5047 e-Mail info@SAMTEC.com code 55322

DESCRIPTION:

2mm C.L. DISCRETE WIRE CONTACT

DWG. NO.

CC81X-XXXX-01-X

BY: J. BORGELT 3/16/09 SHEET 2 OF 2

c:\enterprisevault\DWG\MISC\MKTG\CC81X-XXXX-01-X-MKT.SLDDRW