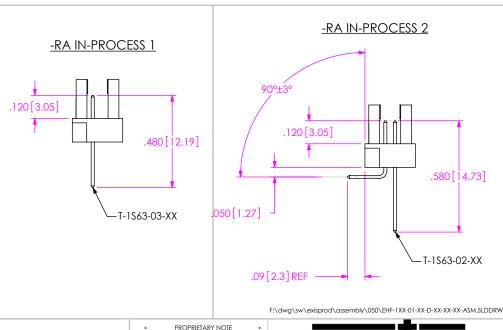


(LOAD PARTS WITH POSITION #1 INDICATOR IN SAME DIRECTION AS ARROW ON TUBE) -.210[5.34]TAIL OPTION OPTION PACKAGING TUBE **PLUG** THROUGH HOLE N/A PT-1-24-05-09 NONE. -LC. TP-07 PT-1-24-16-29 -SM -K, -LC-K -P, -LC-P -SM PT-1-24-01-51 TP-13 PT-1-24-01-52 -RA N/A NOTE: ARROW POINTS INTO THE SHEET AWAY FROM YOU. .180[4.57] ∠PT-1-24-01-51 ∠PT-1-24-16-29 -EJECTOR ARM MUST BE IN UPPRIGHT POSITION WHEN LOADED INTO TUBES [∨] 5

∠PT-1-24-05-09

∠PT-1-24-01-52



520 PARK EAST BLVD, NEW ALBANY, IN 47150

.050 EJECTOR HEADER ASSEMBLY

EHF-1XX-01-XX-D-XX-XX

08/17/01

FAX: 812-948-5047

code: 55322

SHEET 2 OF 3

PHONE: 812-944-6733

DESCRIPTION

BY: ERIC M.

e-Mail: info@SAMTEC.com

THIS DOCUMENT CONTAINS CONFIDENTIAL AND PROPRIETARY INFORMATION AND ALL DESIGN, MANUFACTURING, REPRODUCTION, USE, PATENT RIGHTS AND SALES RIGHTS ARE EXPRESSLY RESERVED BY SAMTEC, INC. THIS DOCUMENT SHALL NOT BE DISCLOSED. IN WHOLE

WRITTEN CONSENT OF SAMTEC, INC.

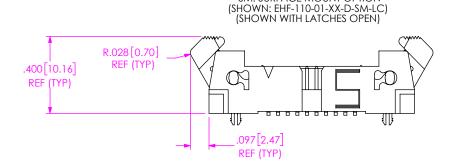
OR PART, TO ANY UNAUTHORIZED PERSON OR ENTITY NOR

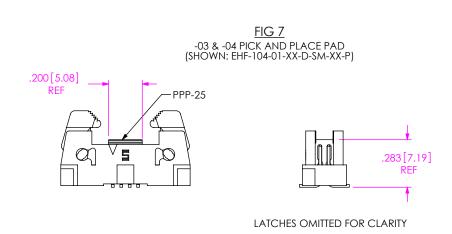
REPRODUCED. TRANSFERRED OR INCORPORATED IN ANY

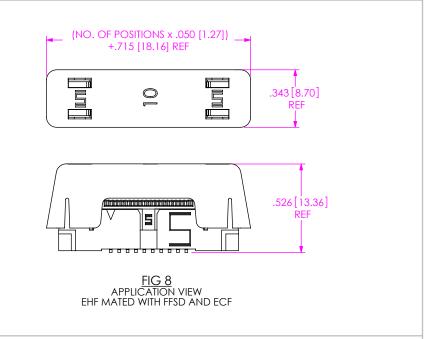
DO NOT SCALE DRAWING

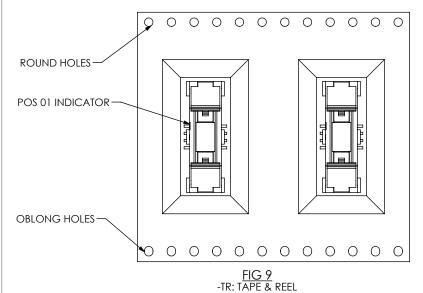
SHEET SCALE: 2:1

REVISION AG FIG 6 -SM: SURFACE MOUNT OPTION









PROPRIETARY NOTE

THIS DOCUMENT CONTAINS CONFIDENTIAL AND PROPRIETARY INFORMATION AND ALL DESIGN, MANUFACTURING, REPRODUCTION, USE, PATENT RIGHTS AND SALES RIGHTS ARE DORRESSLY RESERVED BY SAMITEC, INC. THIS DOCUMENT SHALL NOT BE EDUCOSED, IN WHOLE OR PART, TO ANY UNAUTHORIZED PERSON OR ENTITY NOR REPRODUCED, TRANSFERRED ON INCORPORATE IN ANY OTHER PROJECT IN ANY MANUREW WITHOUT THE EXPRESS WRITTEN CONSENSOR OF SAMITEC, INC.

DO NOT SCALE DRAWING

SHEET SCALE: 2:1



520 PARK EAST BLVD, NEW ALBANY, IN 47150 PHONE: 812-944-6733 FAX: 812-948-5047 e-Mail: info@SAMTEC.com code: 55322

DESCRIPTION:

.050 EJECTOR HEADER ASSEMBLY

EHF-1XX-01-XX-D-XX-XX BY: ERIC M. 08/17/01 SHEET 3 OF 3