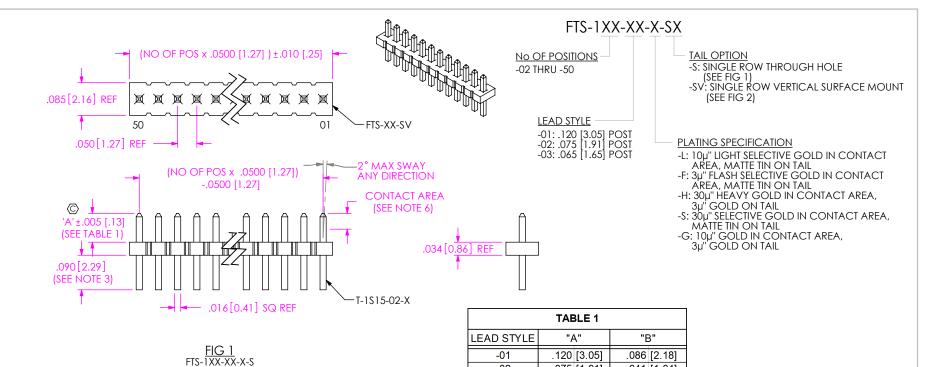


DO NOT SCALE FROM THIS PRINT



-02

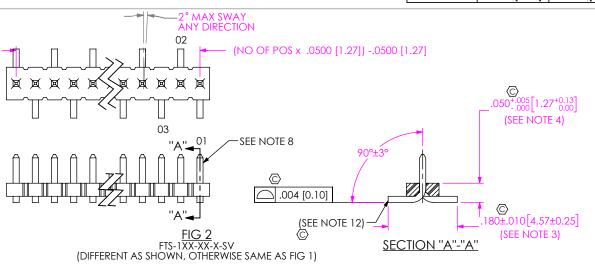
-03

.075 [1.91]

.065 [1.65]

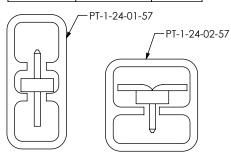
.041 [1.04]

.031 [.79]



<u>FIG 3</u> (SEE NOTE 5)

TABLE 2		
TAIL OPTION	TUBE	PLUG
-S	PT-1-24-01-57	TP-30
-SV	PT-1-24-02-57	TP-30



© REPRESENTS A CRITICAL DIMENSION.

- 2. PARTS MAY BE CUT TO POSITION.
- 3. SHEAR TAILS TO DIMENSION SHOWN
- 4. MEASURED AT BEND RADIUS, NOT AT END OF PIN.
- 5. TUBE ONLY -05 THROUGH -50 POSITIONS; BULK PACKAGE IN A BAG PER THE PACKAGING MANUAL -02 THROUGH -04 POSITIONS
- 6. GOLD PLATING TO BE ON POST, TIN PLATING TO BE ON TAIL.
- 7. MAXIMUM CUT FLASH: .015 [.38]

NOTES:

- 8. USE T-1S26-03-X FOR MACHINE FILL AND T-1S15-03-X FOR HAND FILL.
- 9. MINIMUM PIN RETENTION: .5 LB
- 10. FILL BODY SO THAT THE LEAD IN ON THE CORE IS ON THE TAIL SIDE.
- 11. MAXIMUM BURR ALLOWANCE: .003" [.08"]
- 12. FILL BODY SO THAT THE LEAD -IN OF THE CORE IS ON THE TAIL SIDE OF THE -SV OPTION ONLY
 13. ORDERS WILL BE PACKAGED ACCORDING TO THE SAMTEC PACKAGING EFFICIENCY STANDARDS (SPES) FOUND ON WWW.SAMTEC.COM

UNLESS OTHERWISE SPECIFIED. DIMENSIONS ARE IN INCHES. TOLERANCES ARE:

DECIMALS **ANGLES** .XX: ±.01 [.3] .XXX: ±.005 [.13] 2° .XXXX: ±.0020 [.051]

THIS DOCUMENT CONTAINS CONFIDENTIAL AND PROPRIETARY INFORMATION AND ALL DESIGN, MANUFACTURING REPRODUCTION USE PATENT RIGHTS AND SALES RIGHTS ARE EXPRESSLY RESERVED BY SAMTEC, INC. THIS DOCUMENT SHALL NOT BE DISCLOSED, IN WHOLE OR PART, TO ANY UNAUTHORIZED PERSON OR ENTITY NOR REPRODUCED, TRANSFERRED OR INCORPORATED IN ANY OTHER PROJECT IN ANY MANNER WITHOUT THE EXPRESS

WRITTEN CONSENT OF SAMTEC INC

PROPRIETARY NOTE

SHEET SCALE: 4:1

DO NOT SCALE DRAWING

INSULATOR: LCP, UL 94 VO COLOR: BLACK

TERMINAL: PHOS BRONZE

520 PARK EAST BLVD, NEW ALBANY, IN 47150 PHONE: 812-944-6733 FAX: 812-948-5047 e-Mail info@SAMTEC.com code 55322

.050 C.L. LOW PROFILE TERMINAL STRIP ASSEMBLY

DWG. NO

FTS-1XX-XX-X-SX

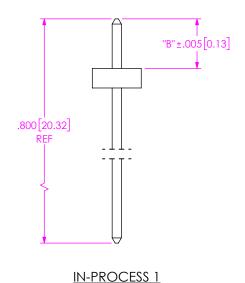
BY: BRATCHER

6-8-95

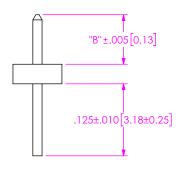
SHEET 1 OF 2

c:\enterprisevault\DWG\MISC\MKTG\FTS-1XX-XX-X-SX-MKT.SLDDRW

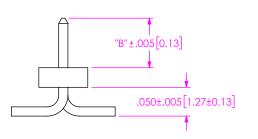




(FORM FTS-1XX-XX-X-SV)







IN-PROCESS 3 (FORM FTS-1XX-XX-X-SV)

* PROPRIETARY NOTE THIS DOCUMENT CONTAINS CONFIDENTIAL AND

PROPRIETARY INFORMATION AND ALL DESIGN, MANUFACTURING, REPRODUCTION, USE, PATENT RIGHTS AND SALES RIGHTS ARE EXPRESSLY RESERVED BY SAMTEC, INC. THIS DOCUMENT SHALL NOT BE DISCLOSED, IN WHOLE OF PART, TO ANY UNAUTHORIZED PERSON OR ENTITY NOR REPRODUCED, TRANSFERBED OR INCORPORATED IN ANY OTHER PROJECT IN ANY MANNER WITHOUT THE EXPRESS WRITTEN CONSENT OF SAMTEC, INC.



520 PARK EAST BLVD, NEW ALBANY, IN 47150 PHONE: 812-944-6733 FAX: 812-948-5047 e-Mail info@SAMTEC.com code 55322

DO NOT SCALE DRAWING

SHEET SCALE: 5:1

DESCRIPTION:

.050 C.L. LOW PROFILE TERMINAL STRIP ASSEMBLY

DWG. NO.

FTS-1XX-XX-X-SX

BY: BRATCHER

6-8-95

SHEET 2 OF 2