REVISION B

DO NOT SCALE FROM THIS PRINT

ITEM

2

COMPONENT

NUT

DESIGNED & DIMENSIONED IN MILLIMETERS[INCHES]

HDBNC-J-P-XX-ST-BH1

GENDER--J: JACK

TERMINATION -BH: BULKHEAD THROUGH HOLE

ORIENTATION -ST: STRAIGHT

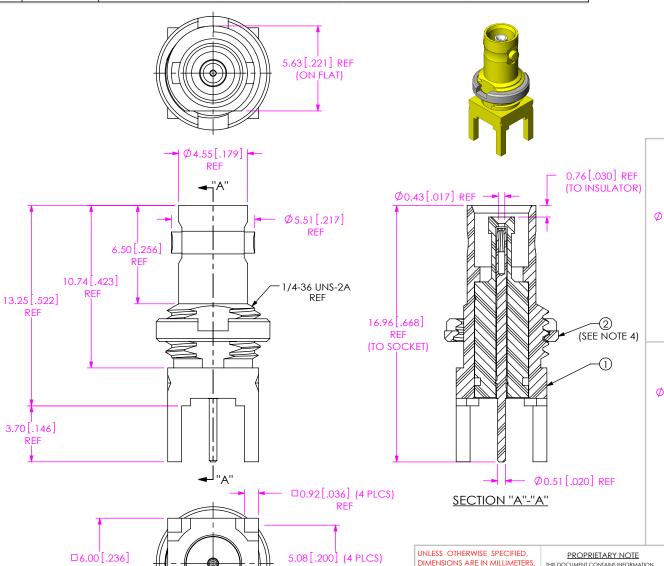
TYPE -P: PCB PLATING SPECIFICATION

-HF: 30µ" GOLD CENTER CONTACT, 3µ" GOLD OUTER CONTACT -HN: 30µ" GOLD CENTER CONTACT,

100μ" NICKEL OUTER CONTACT -GF: 10µ" GOLD CENTER CONTACT, 3µ" GOLD OUTER CONTACT

-GN: 10µ" GOLD CENTER CONTACT, 100µ" NICKEL OUTER CONTACT

(SEE TABLE 1)



1.50 [.059] (8 PLCS)

REF

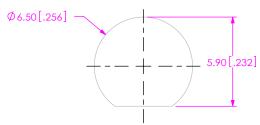
F:\DWG\MISC\MKTG\HDBNC-J-P-XX-ST-BH1-MKT.SLDDRW

TABLE 1

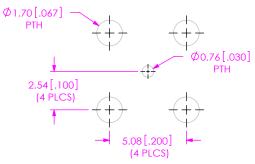
HDBNC-NUT-001-N

-HN SUB ASSEMLBY SUB-HDBNC-J-P-HF-ST-BH1 SUB-HDBNC-J-P-HN-ST-BH1 SUB-HDBNC-J-P-GF-ST-BH1 SUB-HDBNC-J-P-GN-ST-BH1

RECOMMENDED MOUNTING HOLE 2.20 [.079] MAX PANEL THICKNESS



RECOMMENDED PCB LAYOUT



NOTES:

- 3. PRODUCT TO BE PACKAGED PER PACKING STANDARD CO-RF-WI-3040-M. TRAY: TY-SMA001-1
- 2. NOTE DELETED.
- COVER: TY-SMA001-2 4. NUT TO BE PACKAGED SEPARATELY.
- 1. REPRESENTS A CRITICAL DIMENSION.

SHELL, NUT: BRASS INSULATOR: PTFE

TOLERANCES ARE:

X.X: ±0.3 [.01] X.XX: ±0.13 [.005]

X.XXX: ±0.051 [.0020]

DECIMALS

MATERIAL:

THIS DOCUMENT CONTAINS INFORMATION CONFIDENTIAL AND PROPRIETARY TO SAMTEC, INC. AND SHALL NOT BE REPRODUCED OR TRANSFERRED TO OTHER DOCUMENTS OR DISCLOSED TO OTHERS OR USED FOR ANY PURPOSE OTHER THAN THAT WHICH IT WAS OBTAINED WITHOUT THE EXPRESSED WRITTEN

SHEET SCALE: 4:1

DO NOT SCALE DRAWING

ANGLES

SOCKET: BeCu



520 PARK EAST BLVD, NEW ALBANY, IN 47150 PHONE: 812-944-6733 FAX: 812-948-5047 e-Mail info@SAMTEC.com

HD BNC 75 OHM, ST JACK BULKHEAD

HDBNC-J-P-XX-ST-BH1

BY: ALVIN W 02/11/2011 SHEET 1 OF 1