

NOTES:

- REPRESENTS A CRITICAL DIMENSION.
- 2. PARTS TO BE MOLDED TO POSITION.
- 3. MINIMUM TERMINAL RETENTION: 1 LB[4.45 N]
- 4. POST MUST BE WITHIN .005[.13] OF EACH OTHER.
- 5. PARTS TO BE TUBE PACKAGED, SEE PACKAGING VIEWS SHT 3.
- 6. THIS FEATURE NOT PRESENT ON -02-S AND -03-S POSITIONS.
- ONLY CORNER RIBS (4 PLCS) ARE PRESENT.

 7. ORDERS WILL BE PACKAGED ACCORDING TO THE SAMTEC PACKAGING EFFICIENCY STANDARDS (SPES) FOUND ON WWW.SAMTEC.COM.

TABLE 1				
PART NUMBER	BODY	TERMINAL	"A" REF	
IPBT-1XX-H1-XX-S	IPBT-XX-S	T-1S55-01-X-2	.5100	
IPBT-1XX-H2-XX-S	IPBT-XX-S	T-1S55-02-X-2	.6071	
IPBT-1XX-H1-XX-S-RA	IPBT-XX-S	T-1S55-03-X-2	.6861	
IPBT-1XX-H1-XX-S-RA-GP	IPBT-XX-S-GP	T-1S55-03-X-2	.6861	
IPBT-1XX-H1-XX-S-GP	IPBT-XX-S-GP	T-1S55-01-X-2	.5100	
IPBT-1XX-H2-XX-S-GP	IPBT-XX-S-GP	T-1S55-02-X-2	.6071	

IPBT-108-H1-XX-S SHOWN FIG 1

UNLESS OTHERWISE SPECIFIED,

DIMENSIONS ARE IN INCHES. TOLERANCES ARE: DECIMALS .XX: ±.01[0.3]

ANGLES .XXX: ±.005[0.13] .XXXX: ±.0020[0.051]

THIS DOCUMENT CONTAINS CONFIDENTIAL AND PROPRIETARY INFORMATION AND ALL DESIGN, MANUFACTURING, REPRODUCTION, USE, PATENT RIGHTS AND SALES RIGHTS ARE EXPRESSLY RESERVED BY SAMTEC, INC. THIS DOCUMENT SHALL NOT BE DISCLOSED, IN WHOLE OR PART, TO ANY UNAUTHORIZED PERSON OR ENTITY NOR REPRODUCED, TRANSFERRED OR INCORPORATED IN ANY OTHER PROJECT IN ANY MANNER WITHOUT THE EXPRESS

PROPRIETARY NOTE

SECTION "A"-"A"

DO NOT SCALE DRAWING SHEET SCALE: 2:1

INSULATOR: LCP, UL 94 VO COLOR: BLACK TERMINAL: HIGH COPPER ALLOY

F:\DWG\SW\Exisprod\Assembly\165\IPBT-1XX-XX-XX-XX-ASM.SLDDRW



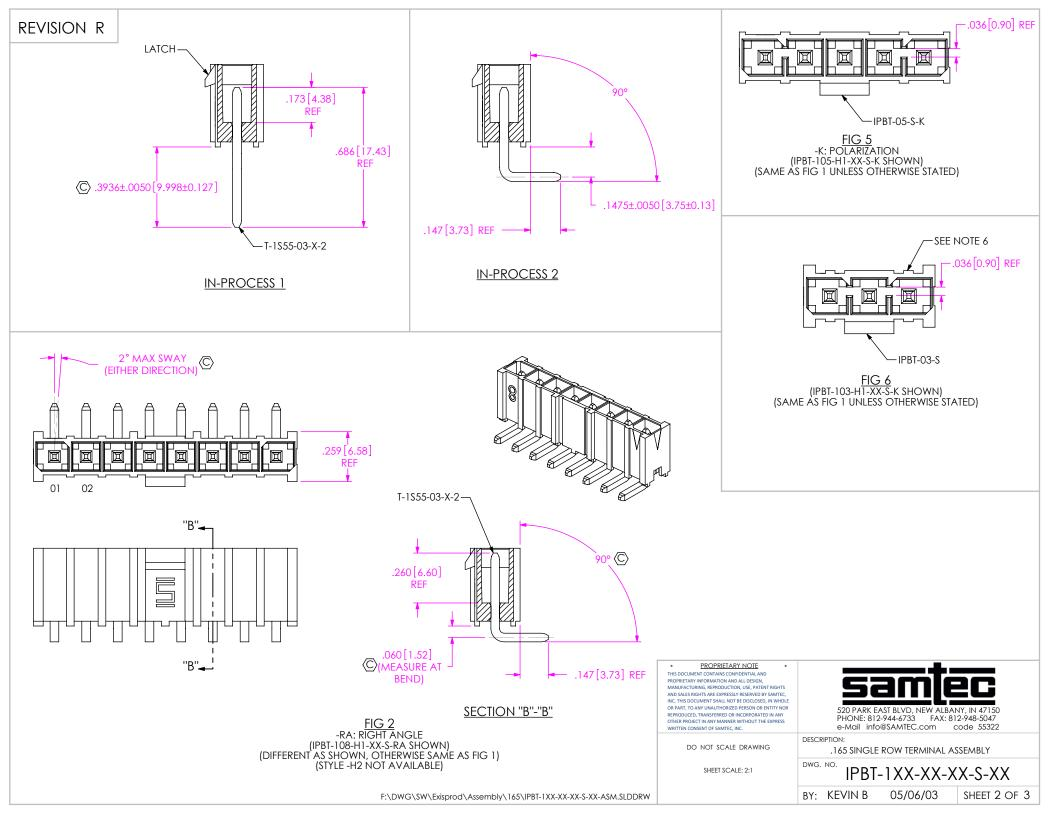
PHONE: 812-944-6733 FAX: 812-948-5047 e-Mail info@SAMTEC.com code 55322

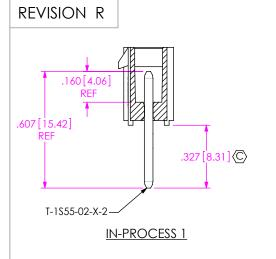
.165 SINGLE ROW TERMINAL ASSEMBLY

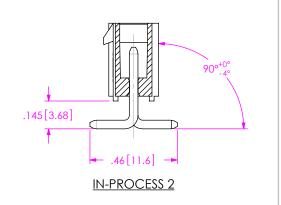
BT-1XX-XX-XX-S-XX

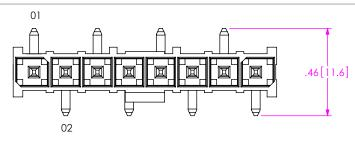
BY: KEVIN B 05/06/03

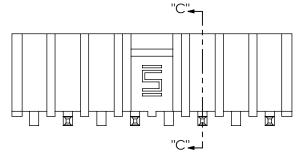
SHEET 1 OF 3

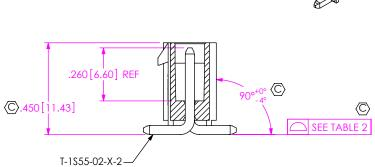








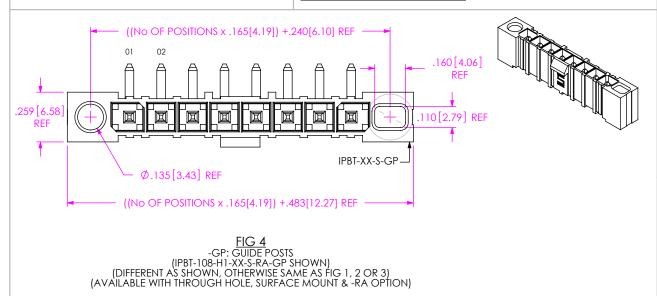




SECTION "C"-"C"

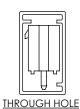
<u>FIG 3</u> STYLE -H2: SURFACE MOUNT (IPBT-108-H2-XX-S SHOWN) (DIFFERENT AS SHOWN, OTHERWISE SAME AS FIG 1)

TABLE 2			
No OF POSITIONS	COPLANARITY		
-02 THRU -08	.004[.10]		
-09 & -10	.006[.15]		

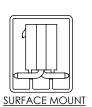








TUBE: PT-1-24-06-51 PLUG: TP-07



TUBE: PT-1-24-01-58 PLUG: TP-13

PACKAGING VIEW [PARTS TO HAVE POSITION #1 LOADED IN SAME DIRECTION AS ARROW ON TUBE]

PROPRIETARY NOTE THIS DOCUMENT CONTAINS CONFIDENTIAL AND PROPRIETARY INFORMATION AND ALL DESIGN MANUFACTURING REPRODUCTION USE PATENT RIGHTS AND SALES RIGHTS ARE EXPRESSLY RESERVED BY SAMTEC INC. THIS DOCUMENT SHALL NOT BE DISCLOSED. IN WHOLE OR PART, TO ANY UNAUTHORIZED PERSON OR ENTITY NOR REPRODUCED, TRANSFERRED OR INCORPORATED IN ANY OTHER PROJECT IN ANY MANNER WITHOUT THE EXPRESS WRITTEN CONSENT OF SAMTEC, INC.

520 PARK EAST BLVD, NEW ALBANY, IN 47150

PHONE: 812-944-6733 FAX: 812-948-5047 e-Mail info@SAMTEC.com code 55322

DO NOT SCALE DRAWING

SHEET SCALE: 2:1

DWG. NO.

DESCRIPTION

.165 SINGLE ROW TERMINAL ASSEMBLY

IPBT-1XX-XX-XX-S-XX BY: KEVIN B

F:\DWG\SW\Exisprod\Assembly\165\IPBT-1XX-XX-XX-S-XX-ASM.SLDDRW

05/06/03

SHEET 3 OF 3