

SEE SHEET 2 FOR IN-PROCESS VIEWS

NOTES:

REPRESENTS A CRITICAL DIMENSION.

2. COPLANARITY: POSITIONS 02-24= .006[.15], POSITIONS 25-36= .008[.20]

3. BURR ALLOWANCE: .003[.08] MAX.

4. ONE POSITION WILL BE LOST FOR EVERY CUT MADE ON A SOCKET STRIP: CUT FLASH TO BE .010 [.25] MAX WITH NO FLASH ALLOWED IN HOLES OR EXTENDING BELOW LEADS

5. MINIMUM PUSHOUT FORCE: 1.5 LB.

6. MAXIMUM ALLOWABLE BOW: .003[.08] INCH/INCH AFTER ASSEMBLY. 7. ENDWALLS AFTER CUTTING: .045 +/-.003.

7. ENDWALLS AT TER COTTING. 033 Y)-003.

8. SHEAR TAILS TO DIMENSION SHOWN.
9. CONTACT TAILS TO BE FLUSH TO .003[.08] ABOVE OR BELOW A DATUM LINE MADE BY THE INSULATOR. (-)H ONLY)
10. ORDERS WILL BE PACKAGED ACCORDING TO THE SAMTEC PACKAGING EFFICIENCY

STANDARDS (SPES) FOUND ON WWW.SAMTEC.COM.

11. POSITIONS 4 OR LESS SHOULD BE LAYER PACKAGED UNLESS OTHERWISE NOTED IN THE PART CALLOUT.

12. ATTACH LABEL TO EACH REEL.

UNLESS OTHERWISE SPECIFIED. DIMENSIONS ARE IN INCHES. TOLERANCES ARE:

DECIMALS **ANGLES** .XX: ±.01[.3] .XXX: ±.005[.13] 2° .XXXX: ±.0020[.051]

PROPRIETARY NOTE THIS DOCUMENT CONTAINS CONFIDENTIAL AND PROPRIETARY INFORMATION AND ALL DESIGN, MANUFACTURING, REPRODUCTION, USE, PATENT RIGHTS AND SALES RIGHTS ARE EXPRESSLY RESERVED BY SAMTEC, INC. THIS DOCUMENT SHALL NOT BE DISCLOSED, IN WHOLE OR PART, TO ANY UNAUTHORIZED PERSON OR ENTITY NOR REPRODUCED. TRANSFERRED OR INCORPORATED IN ANY

OTHER PROJECT IN ANY MANNER WITHOUT THE EXPRESS

DO NOT SCALE DRAWING

INSULATOR: LCP, UL 94 VO, COLOR: BLACK CONTACT: PHOSPHOR BRONZE

SHEET SCALE: 2:1

520 PARK FAST BLVD, NEW ALBANY, IN 47150 PHONE: 812-944-6733 FAX: 812-948-5047 e-Mail: info@SAMTEC.com

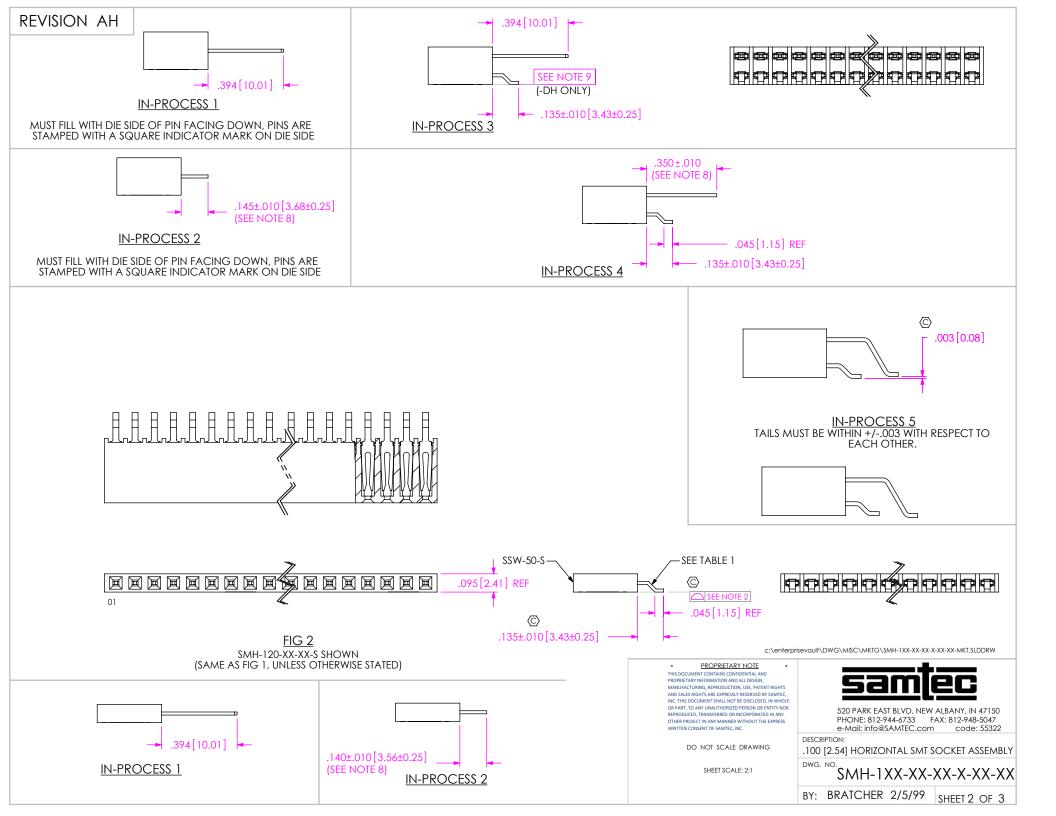
.100 [2.54] HORIZONTAL SMT SOCKET ASSEMBLY

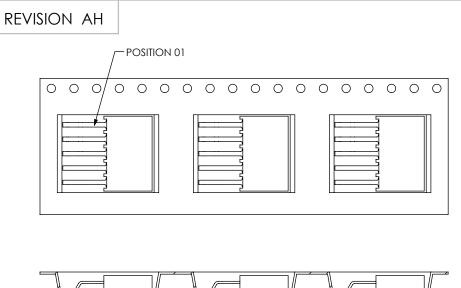
SMH-1XX-XX-XX-XX-XX

c:\enterprisevault\DWG\MISC\MKTG\SMH-1XX-XX-XX-XX-XX-MKT.SLDDRW

BY: BRATCHER 2/5/99

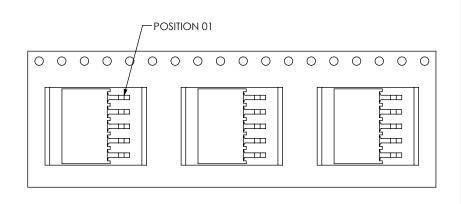
SHEET 1 OF 3

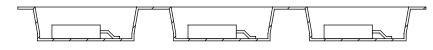




USER DIRECTION OF REELING POCKET NOT DETAILED

SHM-105-XX-XX-D-TR SHOWN






USER DIRECTION OF REELING POCKET NOT DETAILED

SHM-105-XX-XX-S-TR SHOWN

-TR PACKAGING VIEW



SEE NOTE 11

| TABLE 2 | | |
|---------|---------------|-------|
| ROW | TUBE | PLUG |
| -S | PT-1-24-01-30 | TP-07 |
| -D | PT-1-24-03-29 | TP-07 |

PROPRIETARY NOTE

THIS DOCUMENT CONTAINS CONFIDENTIAL AND PROPRIETARY INFORMATION AND ALL DESIGN, MANUFACTURING, REPRODUCTION, USE, PATENT RIGHTS AND SALES RIGHTS ARE EXPRESSLY RESERVED BY SAMITEC, INC. THIS DOCUMENT SHALL NOT BE DISCLOSED, IN WHOLE OR PART, TO ANY UNANFERSHED ON RECORPORATE IN ANY OTHER PROJECT IN ANY MANNER WITHOUT THE EXPRESS WRITTEN CONSENT OF SAMITEC, INC.

DO NOT SCALE DRAWING

SHEET SCALE: 2:1



520 PARK EAST BLVD, NEW ALBANY, IN 47150 PHONE: 812-944-6733 FAX: 812-948-5047 e-Mail: info@SAMTEC.com code: 55322

DESCRIPTION:

.100 [2.54] HORIZONTAL SMT SOCKET ASSEMBLY

DWG NO

SMH-1XX-XX-XX-XX-XX

BY: BRATCHER 2/5/99

SHEET 3 OF 3

c:\enterprisevault\DWG\MISC\MKTG\SMH-1XX-XX-XX-XX-XX-MKT.SLDDRW