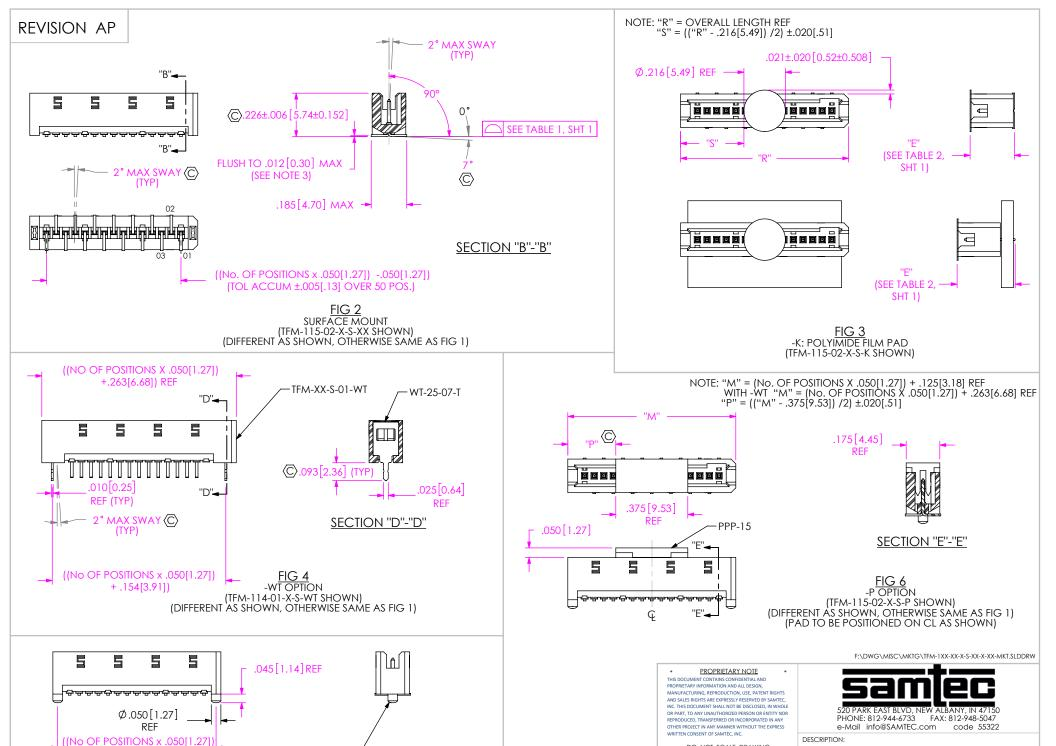
TFM-1XX-XX-X-S-XX-X-XX REVISION AP NOTES: **PACKAGING** . © REPRESENTS A CRITICAL DIMENSION. BLANK: TUBES (SEE NOTE 7)
-TR: TAPE & REEL (SEE NOTES 8 & 9) © 2. MINIMUM PUSHOUT FORCE: 16 OZ FOR TERMINALS, 12 OZ FOR WELD TABS, No OF POSITIONS AND 8 OZ FOR LOCKING CLIPS. ALL POSITIONS AVAILABLE (SEE SHT 3, TAPE & REEL VIEW) 3. MEASURED FROM BEND. -02 THRU -50 4. MAXIMUM TERMINAL BURR: .003 [.08] -FR: FULL REEL QTY TAPE & REEL DO NOT (SEE NOTES 8 & 9) 5. MAXIMUM HEIGHT VARIATION BÈTWÉEN ANY TWO PINS: .005 [.13]. 6. DUE TO THE HIGH AMOUNT OF INSERTION FORCE NEEDED, THE -LC OPTION SCALE FROM (SEE SHT 3, TAPE & REEL VIEW) THIS PRINT IS NOT COMPATIBLE WITH AUTO PLACEMENT. SAMTEC RECOMMENDS MANUAL PLACEMENT FOR ALL ASSEMBLIES WITH THE -LC OPTION. **LEAD STYLE** PICK & PLACE OPTION -01: T-1R16-01-X-2 TUBES ARE STANDARD PACKAGING. -P: PICK AND PLACE PAD (USE PPP-15) THROUGH HOLE 8. ORDERS WILL BE PACKAGED ACCORDING TO THE SAMTEC PACKAGING EFFICIENCY SEE FIG 6, SHT 2) -02: T-1R16-01-X-2 STANDARDS (SPES) FOUND ON WWW.SAMTEC.COM. ONLY AVAILABLE ON -08 THRU -50 POSITIONS SURFACE MOUNT 9. ATTACH LABÈL TO EACH REEL. -07 THRU -50 POSITIONS WITH -WT OPTION) -03: T-1R16-10-X -K: POLYIMIDE FILM (SEE FIG 3, SHT 2) THROUGH HOLE (USE K-DOT-.217-.313-.005) ((No OF POSITIONS x .050[1.27]) + .125[3.18])REF **PLATING SPECIFICATIONS OPTION** -S: 30µ" SELECTIVE GOLD IN CONTACT AREA, -A: ALIGNMENT PIN (USE TFM-XX-S-01-A) ((No OF POSITIONS x .050[1.27]) MÂTTE TIN ON TAIL (NOT AVAILABLE WITH -WT OPTION) (SEE FIG 5, SHEET 2)
-LC: LOCKING CLIP (USE LC-05-TM) -F: 3µ" FLASH GOLD IN CONTACT AREA + .025[.64])REF MATTE TIN ON TAIL -L: 15µ" LIGHT GOLD IN CONTACT AREA, (NOT AVAILABLE WITH -WT OPTION) .100 [2.54] REF (SEE FIG 7, SHEET 3) (SEE NOTE 6)
-WT: WELD TABS (USE WT-25-07-T) MATTE TIN ON TAIL -H: 30µ" HEAVY GOLD IN CONTACT AREA, 3u" GOLD ON TAIL (SEE FIG 4, SHEET 2) AVAILABLE ON -02 THRU -30 POS ONLY .105 [2.67] REF .065 [1.65 NOT AVAILABLE WITH -A OR -LC OPTIONS) ** -SN: \$OLDER NAIL (USE WT-27-03) (NOT AVAILABLE WITH -A, -LC, OR 01 **BODY SPECIFICATION** -WT OPTIONS) (SEE FIG 8, SHEET 3) -S: SINGLE ROW .083 [2.11] (USE TFM-XX-S-XX-XX) .050 [1.27] REF .175 [4.45] REF ** NOT TOOLED ((No OF POSITIONS \times .050[1.27]) - .050[1.27]) 2° MAX SWAY 2° MAX SWAY (TYP) $\emptyset.018[0.46]$ REF "A"**⊸** 1635 [4.153] REF .2200 [5.588] "B" REF "A"±.003["A"±0.08] 🖒 .010[0.25] REF "C"±.003 (C) .014[0.36] REF MAX SWAY 2° MAX SWAY (TYP) $\langle C \rangle$ ((No OF POSITIONS \times .050[1.27]) - .050[1.27]) SECTION "A"-"A" TABLE 1 $\langle \mathbb{C} \rangle$ **IN-PROCESS POSITION COPLANARITY** -02 THRU -29 .004 [.10] FIG 1 PROPRIETARY NOTE UNLESS OTHERWISE SPECIFIED. -030 THRU -39 .006 [.15] (TFM-115-01-X-S-XX SHOWN) THIS DOCUMENT CONTAINS CONFIDENTIAL AND DIMENSIONS ARE IN INCHES. PROPRIETARY INFORMATION AND ALL DESIGN. -40 THRU -50 .008 [.20] MANUFACTURING, REPRODUCTION, USE, PATENT RIGHTS TOLERANCES ARE: AND SALES RIGHTS ARE EXPRESSLY RESERVED BY SAMTEC, INC. THIS DOCUMENT SHALL NOT BE DISCLOSED, IN WHOLI DECIMALS **ANGLES** OR PART TO ANY LINAUTHORIZED PERSON OR ENTITY NOR .XX: ±.01 [.3] .XXX: ±.005 [.13] 2° 520 PARK EAST BLVD, NEW ALBANY, IN 47150 REPRODUCED, TRANSFERRED OR INCORPORATED IN ANY PHONE: 812-944-6733 FAX: 812-948-5047 OTHER PROJECT IN ANY MANNER WITHOUT THE EXPRESS TABLE 2 .XXXX: ±.0020 [.051] WRITTEN CONSENT OF SAMTEC, INC. e-Mail info@SAMTEC.com code 55322 LEAD STYLE "F" **BODY** "A' "B" "C" DO NOT SCALE DRAWING SHEET SCALE: 1:0.4 -01 TFM-XX-S-01-XX .078 [1.98] .131 [3.33] .428 [10.87] .303 [7.70] INSULATOR: LCP, UL 94 V0, COLOR: BLACK .050 C.L. SINGLE ROW SHROUDED TERMINAL STRIP TERMINAL: PHOSPHOR BRONZE

F:\DWG\MISC\MKTG\TFM-1XX-XX-X-S-XX-X-XX-MKT.SLDDRW

-02 TFM-XX-S-01-XX .131 [3.33] .428 [10.87] .231 [5.87] N/A -03 TFM-XX-S-01-XX .111 [3.33] .139 [3.53] .645 [16.83] .356 [9.04]

TFM-1XX-XX-X-S-XX-X-XX

BY: D. SCHMELZ 8/21/2008 SHEET 1 OF 3



R.025 [0.64]

FIG 5 -A OPTION

(TFM-115-02-X-S-A SHOWN) (DIFFERENT AS SHOWN, OTHERWISE SAME AS FIG 1)

+ .075[1.91])

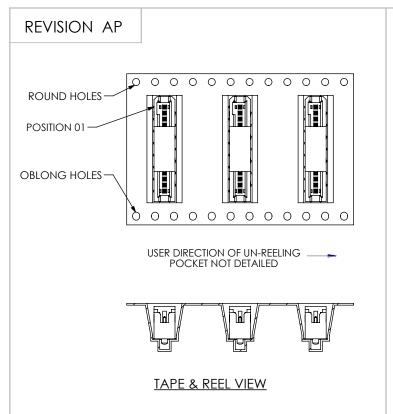
DO NOT SCALE DRAWING

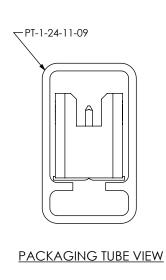
SHEET SCALE: 2:1

.050 C.L. SINGLE ROW SHROUDED TERMINAL STRIP

BY: D. SCHMELZ 8/21/2008 SHEET 2 OF 3

TFM-1XX-XX-X-S-XX-X-XX



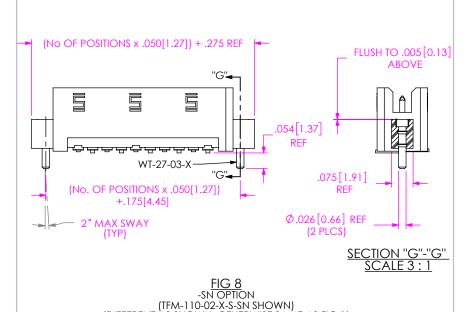


NOTES:

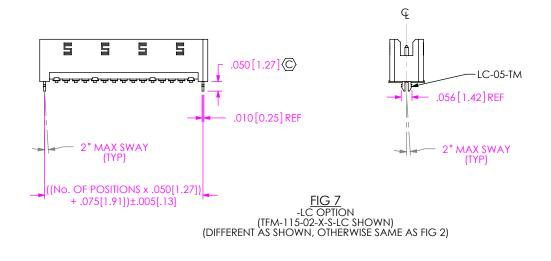
- 1. USE PT-1-24-11-09 TUBE AND (2) TP-09. 2. USE PT-1-24-03-09 TUBE AND (2) TP-09 FOR -P AND -K OPTIONS.

 3. LOAD TUBE WITH 1ST POSITION
- IN SAME DIRECTION AS ARROW

F:\DWG\MISC\MKTG\TFM-1XX-XX-X-S-XX-X-XX-MKT.SLDDRW



(DIFFERENT AS SHOWN, OTHERWISE SAME AS FIG 1)



* INSPECT ONLY WHEN APPLICABLE WITH RESPECT TO ASSEMBLY OPTION PROPRIETARY NOTE THIS DOCUMENT CONTAINS CONFIDENTIAL AND PROPRIETARY INFORMATION AND ALL DESIGN, MANUFACTURING, REPRODUCTION, USE, PATENT RIGHTS AND SALES RIGHTS ARE EXPRESSLY RESERVED BY SAMTEC. INC. THIS DOCUMENT SHALL NOT BE DISCLOSED, IN WHOLE OR PART, TO ANY UNAUTHORIZED PERSON OR ENTITY NOR REPRODUCED, TRANSFERRED OR INCORPORATED IN ANY 520 PARK EAST BLVD, NEW ALBANY, IN 47150 PHONE: 812-944-6733 FAX: 812-948-5047 OTHER PROJECT IN ANY MANNER WITHOUT THE EXPRESS e-Mail info@SAMTEC.com code 55322 WRITTEN CONSENT OF SAMTEC, INC. DESCRIPTION DO NOT SCALE DRAWING .050 C.L. SINGLE ROW SHROUDED TERMINAL STRIP SHEET SCALE: 2:1 TFM-1XX-XX-X-S-XX-X-XX BY: D. SCHMELZ 8/21/2008 SHEET 3 OF 3