

REVISION AK

TABLE 1				
No OF POS	ROW SPEC	COPLANARITY		
-20	-05	.004[.10]		
-30	-05	.006[.15]		
-20 & -30	-08, -10	.006[.15]		
-40	-05, -08, -10	.008[.20]		
-50	-05	.008[.20]		
-50	-08, -10	.010[.25]		

TABLE 2					
STACK HEIGHT	"A" REF	"B" REF	"C"	"D"	MATED HEIGHT w / YFS
-07	.258[6.55]	.221[5.61]	.228[5.79]	.246[6.25]	.276[7.00]
-09	.335[8.51]	.299[7.59]	.306[7.77]	.324[8.23]	.354[9.00]
-12	.453[11.51]	.417[10.59]	.424[10.77]	.442[11.23]	.472[12.00]
-19	.728[18.49]	.692[17.58]	.699[17.75]	.717 +.005 [18.21 +.13]	.748[19.00]
-25	.964[24.49]	.928[23.57]	.935[23.75]	.953 +.005 [24.21 +.13]	.984[25.00]

		TABLE 3		
STACK HEIGHT	TERMINAL	USE YFTS	USE YFTM	USE YFTHS
-07	T-1R24-07B-X-1	YFTS-XX-01-XX	N/A	YFTHS-XX-XX-X
-09	T-1R24-09B-X-1	YFTS-XX-02-XX	N/A	YFTHS-XX-XX-X
-12	T-1R27-12B-X-1	YFTS-XX-03-XX	N/A	YFTHS-XX-XX-X
-19	T-1R27-19B-X-1	YFTS-XX-01-XX	YFTM-XX-19-XX	YFTHS-XX-XX-X
-25	T-1R27-25B-X-1	YFTS-XX-01-XX	YFTM-XX-25-XX	YFTHS-XX-XX-X

TABLE 4				
ROW	USE YFTS	USE YFTM	USE YFTHS	
-05	YFTS-XX-XX-05	YFTM-XX-XX-05	YFTHS-XX-05-X	
-08	YFTS-XX-XX-08		YFTHS-XX-08-X	
-10	YFTS-XX-XX-10	YFTM-XX-XX-10	YFTHS-XX-10-X	

* PROPRIETARY NOTE

THIS DOCUMENT CONTAINS CONFIDENTIAL AND
PROPRIETARY INFORMATION AND ALL DESIGN,
MANUFACTURING, REPRODUCTION, USE, PATENT RIGHTS
AND SALES RIGHTS ARE EXPRESSLY RESERVED BY SAMPLE,
INC. THIS DOCUMENT SHALL NOT BE DISCLOSED, IN WHOLE
OR PART, TO ANY UNAUTHORIZED PERSON OR ENTITY NOR
REPRODUCED, TRANSFERRED OR INCORPORATED IN ANY
OTHER PROJECT IN ANY MANNER WITHOUT THE EXPRESS
WRITTEN CONSENT OF SAMPLE.

DO NOT SCALE DRAWING

SHEET SCALE: 1.875:1



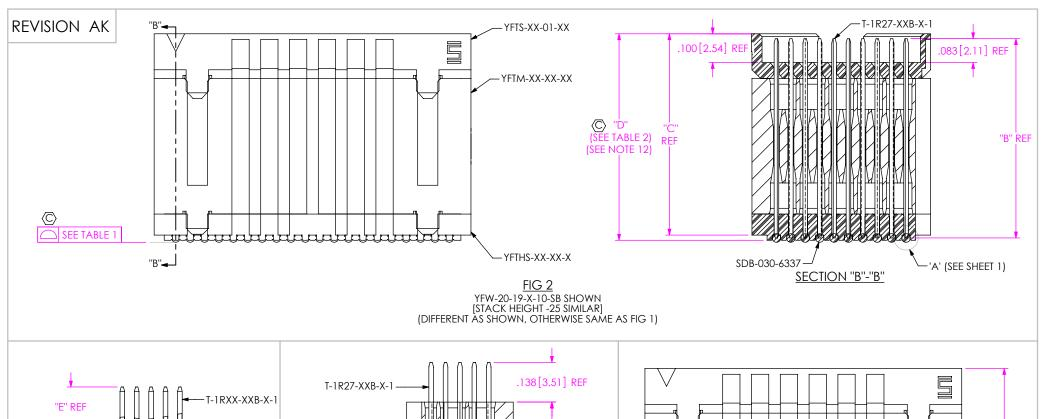
520 PARK EAST BLVD, NEW ALBANY, IN 47150 PHONE: 812-944-6733 FAX: 812-948-5047 e-Mail: info@SAMTEC.com code: 55322

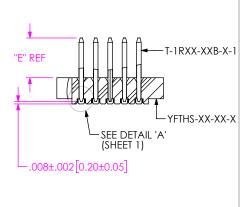
DESCRIPTION:

FIEX, Y, Z, .050 CENTERLINE TERMINAL ASSEMBLY

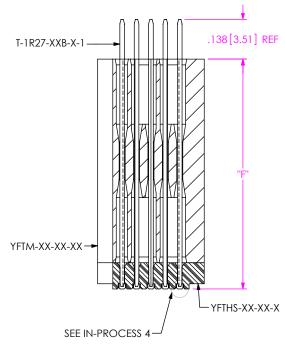
YFW-XX-XX-X-XX-XSB-X-XX

BY: DEAN P 5/11/2001 SHEET 2 OF 5

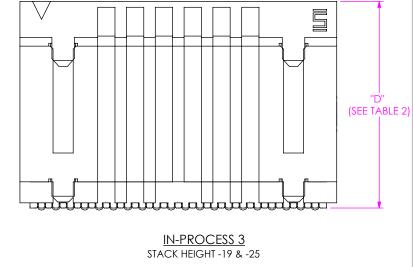








IN-PROCESS 1 & 2 STACK HEIGHT -19 & -25



PROPRIETARY NOTE

THIS DOCUMENT CONTAINS CONFIDENTIAL AND
PROPRIETARY WFORMATION AND ALL DESIGN,
MANUFACTURING, REPRODUCTION, USE, PATENT RIGHTS
AND SALES RIGHTS ARE EXPRESTLY RESERVE BY SAMITE,
INC. THIS DOCUMENT SHALL NOT BE DISCLOSED, IN WHOLE
OR PART, TO ANY UNAUTHORIZED PERSON DE REITTY MOR
REPRODUCED, TRANSFERBED OR INCORPORATED IN ANY
OTHER PROJECT IN ANY MANURER WITHOUT THE EXPRESS
WRITTEN CONSENT OF SAMITE, INC.

DO NOT SCALE DRAWING

SHEET SCALE: 1.875:1



520 PARK EAST BLVD, NEW ALBANY, IN 47150 PHONE: 812-944-6733 FAX: 812-948-5047 e-Mail: info@SAMTEC.com code: 55322

DESCRIPTION:

FIEX, Y, Z, .050 CENTERLINE TERMINAL ASSEMBLY

G. NO.

YFW-XX-XX-X-XX-XSB-X-XX

BY: DEAN P

5/11/2001

SHEET 3 OF 5

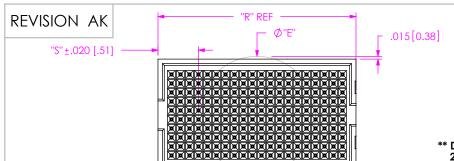
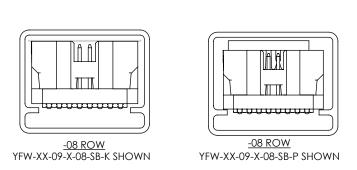


TABLE 7			
ROW OPTION	"E"	KAPTON TAPE	
-05	.404 [10.25]	K-DOT404500005	
-08	.550 [13.97]	K-850-650	
-10**	.650 [16.50]	K-1000-800	

** DO NOT DESIGN IN FOR 10-ROW VERSION. ONLY EXISTING CUSTOMERS, AS OF 2/10/06, WILL BE SUPPORTED. -P OPTION SHOULD BE USED FOR 10-ROW VERSION.

"R" = (No OF POSITIONS x .0500[1.270]) + .100[2.54] "S" = ("R" - "E" / 2)

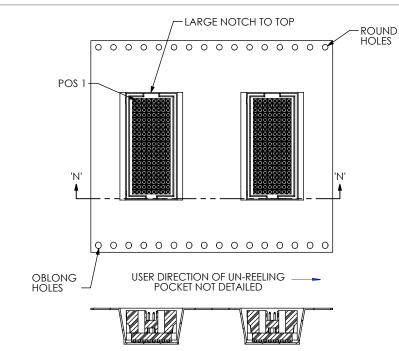
<u>FIG 3</u>
-K: PAD OPTION
YFW-20-XX-X-10-SB-K SHOWN
[PAD = .005 THICK]



PACKAGING TUBE (SEE NOTE 10)

(PARTS TO HAVE POSITION #1 LOADED IN SAME DIRECTION AS ARROW ON TUBE)

	PACKAGING TUBES					
ROW	STACK HEIGHT	TUBE W/ NONE, -K	TUBE W/ -P	PLUG		
-05	-07	PT-1-24-07F-109	PT-YFW-07F-P	TP-29		
-05	-09	PT-1-24-09F-109	PT-YFW-09F-P	TP-29		
-05	-12	PT-YFW-12F-P	PT-YFW-12F-P	TP-13		
-05	-19	PT-1-24-19F-109	PT-1-24-01-131	TP-13		
-05	-25	PT-1-24-25F-109	PT-YFW-25F-P	TP-29		
-08	-07	PT-YFW-07E-P	PT-YFW-07E-P	TP-13		
-08	-09	PT-1-24-09E-109	PT-YFW-09E-P	TP-29		
-08	-12	PT-1-24-12E-109	PT-YFW-12E-P	TP-29		
-10	-07	PT-1-24-07T-109	PT-1-24-07T-109	TP-13		
-10	-09	PT-1-24-09T-109	PT-YFW-09T-P	TP-13		
-10	-12	PT-1-24-12T-109	PT-YFW-12T-P	TP-28		
-10	-19	PT-1-24-19T-109	PT-YFW-19T-P	TP-26		
-10	-25	PT-1-24-25T-109	PT-YFW-25T-P	TP-28		





TAPE AND REEL VIEW

F:\DWG\MISC\MKTG\YFW-XX-XX-X-XX-XSB-X-XX-MKT.SLDDRW

PROPRIETARY NOTE THIS DOCUMENT CONTAINS CONFIDENTIAL AND PROPRIETARY INFORMATION AND ALL DESIGN, MANUFACTURING, REPRODUCTION, U.S., PATENT RIGHTS AND SALES RIGHTS ARE EXPRESS WESTEVED BY SAMTEC, INC. THIS DOCUMENT SHALL NOT BE DISCLOSED, IN WHOLE OR PART, TO ANY UNAUTHORIZED PERSON OR ENTITY NOR REPRODUCED, TRANSFERRED OR INCORPORATED IN ANY OTHER PROJECT IN ANY MANNER WITHOUT THE EXPRESS WHITTEN CONSENT OF SAMTER.

DO NOT SCALE DRAWING

SHEET SCALE: 1.875:1

Samlec
520 PARK EAST BLVD, NEW ALBANY, IN 47150

520 PARK EAST BLVD, NEW ALBANY, IN 47150 PHONE: 812-944-6733 FAX: 812-948-5047 e-Mail: info@SAMTEC.com code: 55322

DESCRIPTION:

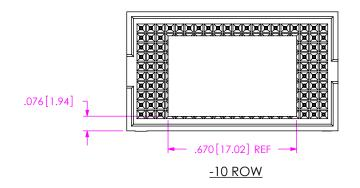
FIEX. Y. Z. .050 CENTERLINE TERMINAL ASSEMBLY

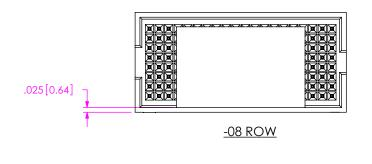
WG NO

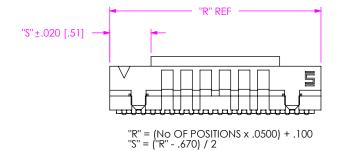
YFW-XX-XX-XX-XX-XSB-X-XX

BY: DEAN P 5/11/2001 SHEET 4 OF 5

REVISION AK







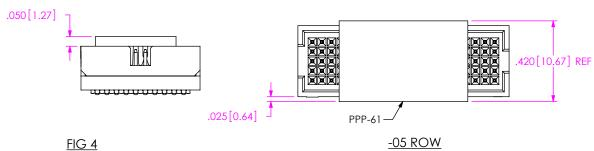


FIG 4
-P: PICK AND PLACE OPTION

* PROPRIETARY NOTE

THIS DOCUMENT CONTAINS CONFIDENTIAL AND PROPRIETARY INFORMATION AND ALL DESIGN, MANUFACTURING, REPRODUCTION, USE, PATENT RIGHTS AND SALES RIGHTS ARE DYRESSLY RESERVED BY SAMITEC, INC. THIS DOCUMENT SHALL NOT BE DISCLOSED, IN WHOLE OR PART, TO ANY UNAUTHORIZED PRISON OR ENTITY NOR REPRODUCED, TRANSFERRED OR INCORPORATED IN ANY OTHER PROJECT IN ANY MANUFER WITHOUT THE EXPRESS WRITTEN CONSENT OF SAMITE, IN

DO NOT SCALE DRAWING

SHEET SCALE: 2:1



520 PARK EAST BLVD, NEW ALBANY, IN 47150 PHONE: 812-944-6733 FAX: 812-948-5047 e-Mail: info@SAMTEC.com code: 55322

DESCRIPTION:

FIEX, Y, Z, .050 CENTERLINE TERMINAL ASSEMBLY

DWG. NO.

°. YFW-XX-XX-X-XX-XSB-X-XX

BY: DEAN P 5/11/2001 SHEET 5 OF 5