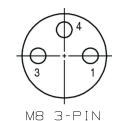


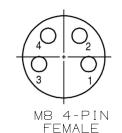
THIS COPY IS PROVIDED ON A RESTRICTED BASIS AND IS NOT TO BE USED IN ANY WAY DETRIMENTAL TO THE INTERESTS OF PANDUIT CORP.

## A-CODED Wire mapping

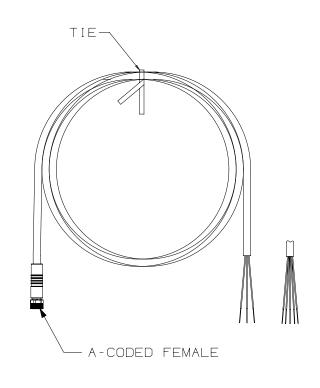


FEMALE

 $\mathsf{B}$ 



1 = BROWN 2 = WHITE 3 = BLUE 4 = BLACK



## NOTES:

- 1. SEE CURRENT CATALOG FOR ADDITIONAL PRODUCT DETAILS.
- 2. 22 AWG CONDUCTORS.
- 3. PUR SHEATH & HOUSING BODY
- 4. UNSHIELDED
- 5. SCREW CONNECTOR LOCKING SYSTEM
- 6. AVAILABLE IN 2M, 5M, 10M LENGTH.

PART NUMBER	END 1	END 2
ICA3E35P2BL*M	3 PIN - FEMALE	UNTERMINATED
ICA4E35P2BL*M	4 PIN - FEMALE	UNTERMINATED

A								INDUSTRIALNET, M8 A-CODED, 3 OR 4 PIN FEMALE STRAIGHT TO UN-TERMINATED	
								CUSTOMER DRAWING	
								00423NBM/00  DATASET FILE NAME  00423NBM DC/00A	
								00423NBWI_DC/00A	
								UNLESS OTHERWISE SPECIFIED, DIMENSIONAL TOLERANCES ARE: IN [mm]	
								.x ± .xxx ± BLACK PUR SHEATH & BODY .xx ± ANGLES ±	
JA/20	00A	5/28/19	JB0	MW	EOS	INITIAL RELEASE	ECN-INI-0014	THIRD ANGLE PROJECTION DRAWING NUMBER: 00423NBM	
D10100E	REV	DATE	BY	CHK	APR	DESCRIPTION	ECN	DRAWN BY DATE CHK SCALE  JBO 5/28/19 MW NONE SHT 1 OF 1	
-									-