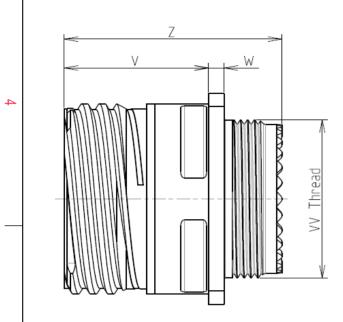
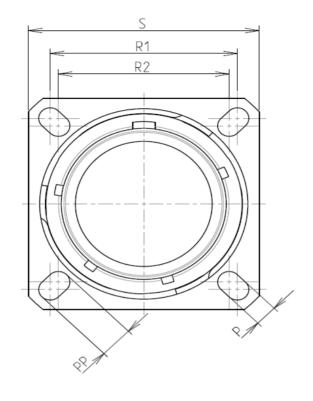
| T G | TT | m | C |
|-----|----|---|---|







LAYOUT SHOWN AS

Keying Shown as example

CHARACTERISTICS

ယ

 \sim

-Mass

BASIC SERIES:

SHELL SIZE : 17

SHELL TYPE : Square Flange Receptacle

PLATING : Z = Black Zinc Nickel

Н

CONTACT TYPE : Standard Crimp Contact

-Standard : Based on MIL-DTL-38999 Series III

| -Shell Material | : Aluminium | | | |
|--|--|--|--|--|
| -Shell Plating | : Black Zinc Nickel | | | |
| -Insulator | : Thermoplastic | | | |
| -Contacts | : Copper Alloy | | | |
| -Seals & Grommet | : Silicon Elastomer | | | |
| -Contact Plating | : Gold over copper Alloy 0.8µm minimum | | | |
| -Durability | : 500 Mating cycles | | | |
| -Delivered with Souriau contacts and Accessories | | | | |
| -Temperature Range | : -65°C to +175°C | | | |
| -Salt Spray | : 500 hours | | | |

: 27.2 g ± 10%

8D 0

G

17

Ζ

08

Ρ

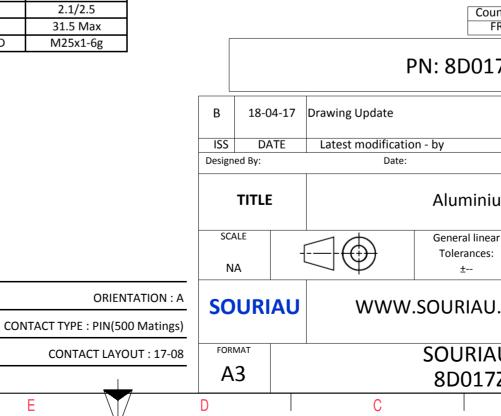
F

А

| Connector dimension | | | |
|---------------------|---------------|--|--|
| Dim | Nominal | | |
| Р | 3.25±0.2 | | |
| PP | 4.93±0.2 | | |
| R1 | 26.97 | | |
| R2 | 24.61 | | |
| S | 33.3±0.3 | | |
| V | 20.83+0/-1.25 | | |
| W | 2.1/2.5 | | |
| Z | 31.5 Max | | |
| VV THREAD | M25x1-6g | | |
| | | | |

Е

SOURIAU shall not be liable for due to a use of the Products the Specifications issued by either (professional recomment



| | Φ | | A | | |
|---|--|--|-----------|--------------|---|
| | | | | | |
| | | | | | 4 |
| | | | | | |
| AS EX4 | AMPLE | | | | 3 |
| s whic er of t idatio | non-conformit h does not co he Parties or t on, technical n | mply with by a third par otice.) | rty | | |
| Intry R | Jurisd | liction & Con Not Listed | |] | 2 |
| 7Z(| 08PA | | | | |
| | 1 | | | MOD N° | |
| um | Receptacl | | R DRAWING | | |
| ar | | NPRDS | / PROJECT | | |
| | | ٤ | 359 | | 1 |
| J.COM This document is the property of SOURIAU it must not be reproduced or communicated without permission | | | | | |
| | DRG N° 8PA-C | | | SHEET 1/2 | |
| 200 | BPA-C | | A | - <i>,</i> - | J |
| | | | | | |

| | | | G | гт – | m | | 0 | |
|---|----------|--|---|------|---|----------|--|----------------------------|
| c | | | Contact Layout | | | | | Panel Cutor |
| | 4 | -x (| $ \begin{array}{c} \bullet \\ \oplus \\$ | | | Å | | |
| Image: Constraint of the second of the se | _ | A B C D | Contacts (Insert arrangement 17-8) act Location X-axis Y-axis (mm) (mm) +.000 (0.00) +.236 (5.99) +.128 (3.25) +.096 (2.18) +.230 (5.84) 078 (1.98) +.094 (2.39) 216 (5.49) | | | 4 | \ØA_ | |
| No Image: Sourial interview of the specification issued by either specification issued by either specification issued by either (professional recommendation) No Image: Sourial interview of the specification issued by either | ω | F G H Shell Arrangement Num size no. cor | -230 (5.84) 078 (1.98) 128 (3.25) +.086 (2.18) +.000 (0.00) 052 (1.32) mber of ntacts Size contacts rating location | | | | ØA ØAA R1 | |
| N PN: 8D01 PN: 8D01 B 18-04-17 Drawing Update ISS DATE Latest modification - by Designed By: Date: TITLE Aluminit SCALE NA Ceneral linea 1- SOURIAU WWW.SOURIAU FORMAT SOURIAU | | | | | | | due to a use of the F the Specifications issued | Products wi by either o |
| ISS DATE Latest modification - by Designed By: Date: TITLE Aluminity SCALE General linea NA Image: Designed By: SOURIAU WWW.SOURIAU FORMAT SOURIAU | N | | | | | | PN: 8 | Counti FR 3D0172 |
| SCALE NA SOURIAU FORMAT SOURIAU SOURIAU SOURIAU | _ | | | | | ISS DATE | Latest modification - by | |
| FORMAT SOURIA | <u> </u> | | | | | SCALE | Gen | eral linear lerances: |
| דוחת A3 בווחא | | | | | | FORMAT | | |
| H G F E D C | | H | G | F | E | 1 | | D017Z |

