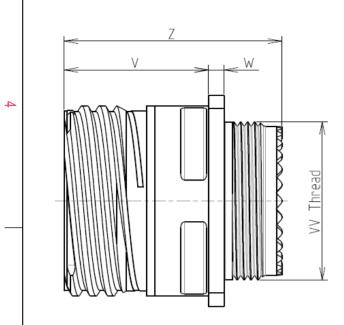

т	D	н т		0







LAYOUT SHOWN AS

Keying Shown as example

CHARACTERISTICS

BASIC SERIES:

SHELL SIZE : 21

PLATING : F = Nickel

Н

SHELL TYPE : Square Flange Receptacle

CONTACT TYPE : Standard Crimp Contact

ယ

-Standard : Based on MIL-DTL-38999 Series III

	-Shell Material	: Aluminium			
	-Shell Plating	: Nickel			
	-Insulator	: Thermoplastic			
	-Contacts	: Copper Alloy			
	-Seals & Grommet	: Silicon Elastomer			
N	-Contact Plating	: Gold over copper Alloy 0.8µm minimum			
	-Durability	: 500 Mating cycles			
	-Delivered with Souriau contacts and Accessories				
	-Temperature Range	: -65°C to +200°C			
	-Salt Spray	: 48 hours			
	-Mass	: 36.41 g ± 10%			

8D 0

G

21

-

F

16

Ρ

F

А

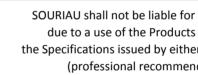
Dim	Nominal
Р	3.25±0.2
PP	4.93±0.2
R1	31.75
R2	29.36
S	39.7±0.3
V	20.07+0/-1.25
W	2.1/3.2
Z	31.5 Max
VV THREAD	M31x1-6g


ORIENTATION : A

CONTACT TYPE : PIN(500 Matings)

Е

CONTACT LAYOUT : 21-16





	Φ		А		
	ŀ				4
AS EXA	AMPLE				3
	non-conformit				
er of t	ch does not co he Parties or b on, technical no	oy a third par			
FR	16PA	Not Listed			2
				MOD N°	
um	Receptacl		r drawing es		
ar :		8	[/] PROJECT 59		1
	COM This document is the property of SOURIAU it must not be reproduced or communicated without permission				
	DRG N° 6PA-C			SHEET 1/2	
	В		А		

	T	۵	н г	m	D	0	
		Contact Layout				Ρ	anel Cutou
4	-x	$ \begin{array}{cccccccccccccccccccccccccccccccccccc$			E M	SQUARE FLANGE RECEPTACLE (TYPE 0) REAR MOUNTING	
	Contact position ID Locat A +.118 (3.00) B +.271 (6.88) C +.341 (8.66) D +.308 (7.82) E +.182 (4.62) F +.000 (0.00) G 182 (4.62) H 308 (7.82)	Contacts (Insert arrangement 21-16) ion Location Y-axis position Y-axis Joint arrangement 21-16) ion Dontact Y-axis Joint arrangement 21-16) Y-115 (3.81) M Joint arrangement 21-16 Joint arrangement 21-16 Joint arrangement 21-16 Joint arrangement 21-16 <			¥		ØT_
ω	size no. cor	nber of Size Service Contact Supersedes natacts contacts rating location 16 16 II All MS20055-16				ØA ØAA R1 ØT	
						SOURIAU shall not be lia due to a use of the Pr the Specifications issued b (professional reco	roducts wh by either of ommendati
2					A 02-11-2	PN: 8	Country FR D021F
					ISS DAT Designed By: TITLE	E Latest modification - by Date:	minium
<u> </u>					SCALE NA SOURIA		eral linear erances: ± RIAU.C
					FORMAT A3	80	JRIAU 021F1
	Н	G	l F	E \	D	C	

