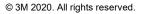
3M Technical Brief: Rolling Flex Life of Common 3M Flat Ribbon Cables

Product Specification: 78-5102-0192-0

Revised Date: 2/19/2020





This document is aimed to discuss the results of flex testing of various 3M cables. The ability of a cable to withstand repeated flexing without conductor failure is determined by the severity of the flexing (radius of flex) and by the composition and /or constructions of each conductor. The products included in the experimentation are shown below and the test conditions and environment are also discussed. Final product selection should be chosen correctly by a system designer, under proper conditions.

2.0 Products and Documentation

The specimens used in the rolling flex test all consisted of polyvinyl chloride(PVC) or halogen-free (HF), either 1mm or 0.50" pitch, 28 AWG stranded, 50 position, flat ribbon cables. The cables tested and their technical data sheets are shown below in Table 2.1.

2.1 Products and Documentation Table

3M Part Number	3M Tech. Sheet Number
3365/50	TS-0080
HF365/50	TS-2334
3539/50	TS-0058
HF539/50	TS-2565
3319/50	TS-0059
HF319/50	TS-2342
3250/50	TS-2694

3.0 Test Conditions and Environment

The rolling flex test is done by using an automated system shown in Figure 3.1. Test specimens, being all 50 positions, are soldered together in series and wired into the flex machine system. The cable specimens are attached to the two plates and a motor powered system drives the top plate shown in Figure 3.2 in a horizontal motion that creates a 180° bend at the adjusted radius. While the machine oscillates, a counter records the number of times flexed. When failure occurs in one of the wires, the machine stops oscillating and the counter stops until reset by the operator.

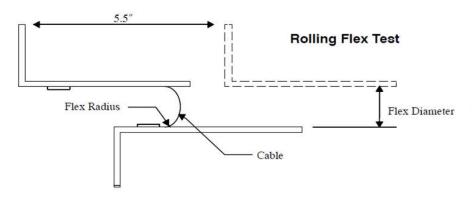
The plates also normally oscillate at around 50 cycles per minute. When failure is detected, the cable specimens are removed and the failure is found to ensure that it occurred in the flex zone and not where the cable was clamped or in the system-specimen interface. The values that were met by all samples are shown by the plot in Figure 3.3.

3.1 Rolling Flex Test System

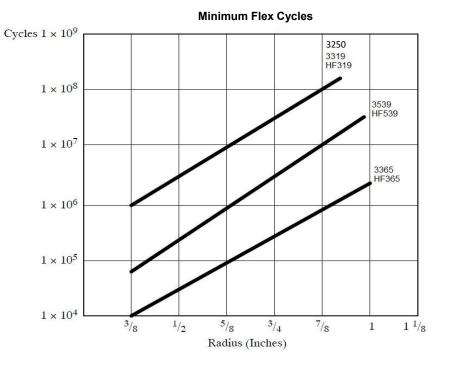


© 3M 2020. All rights reserved.

3.2 Rolling Flex Test (Plate Diagram)



```
3.3 Flex Cycles vs. Bend Radius
```





Halogen Free is defined as both 1) no halogen compounds that are intentionally added to the product or used less than 900 ppm chlorine and/or less than 1500ppm total bromine and chlorine. The latter are the levels set forth in certain industry standards for printed circuit boards, such as the International Electrotechnical Commission (IEC) 61249-2-21 standard. This information represents 3M's knowledge and belief which may be based in whole or in part on information provided by 3rd party suppliers to 3M.

3M is a trademark of 3M Company.

Unless otherwise noted, references to industry specifications are intended to indicate substantial compliance to the material elements of the specification. Such references should not be construed as a guarantee of compliance to all requirements in a given specification.

Important Notice

All statements, technical information, and recommendations related to 3M's products are based on information believed to be reliable, but the accuracy or completeness is not guaranteed. Before using this product, you must evaluate it and determine if it is suitable for your intended application. You assume all risks and liability associated with such use. Any statements related to the product which are not contained in 3M's current publications, or any contrary statements contained on your purchase order shall have no force or effect unless expressly agreed upon, in writing, by an authorized officer of 3M.

Warranty; Limited Remedy; Limited Liability

This product will be free from defects in material and manufacture for a period of one (1) year from the time of purchase. **3M MAKES NO OTHER WARRANTIES INCLUDING, BUT NOT LIMITED TO, ANY IMPLIED WARRANTY OF MERCHANTABILITY OR FITNESS FOR A PARTICULAR PURPOSE.** If this product is defective within the warranty period stated above, your exclusive remedy shall be, at 3M's option, to replace or repair the 3M product or refund the purchase price of the 3M product. **Except where prohibited by law, 3M will not be liable for any indirect, special, incidental or consequential loss or damage arising from this 3M product, regardless of the legal theory asserted.**

