This document contains data proprietary to PUI Audio Inc. Any use or reproduction, in any form, without prior written permission of PUI Audio Inc. is prohibited. ©2021, PUI Audio Inc.



Data Sheet

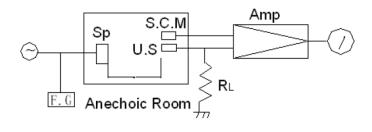
SMUR-1040K-TT

Specifications

Parameters	Values	Units
Maximum Input Voltage	30	Vrms
Capacitance @ 1kHz	10,000 ± 25%	pF
Nominal Frequency	40 ± 0.7	kHz
Directivity	80 ± 40	0
Receiving Sensitivity	-65 ± 3	dBA
Detectable Range	0.2 - 1.5	m
Housing Material	LCP Plastic	-
Terminal Material	Tin Plated Brass	-
Environmental Compliances	ROHS/REACH	-
Operating Temperature	-30 ~ +80	°C
Storage Temperature	-40 ~ +85	°C

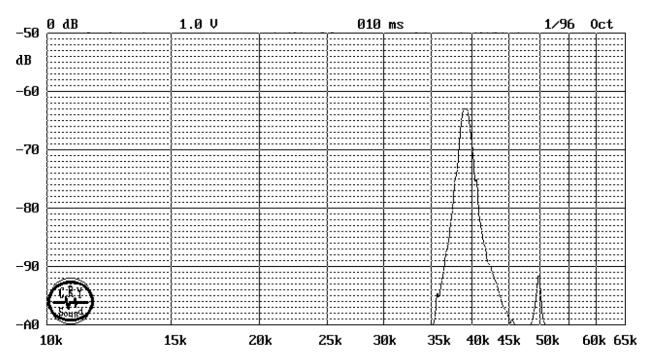
Measurement Method (Temperature: 25 ± 2 °C; Humidity: 45-65%)

Receiver

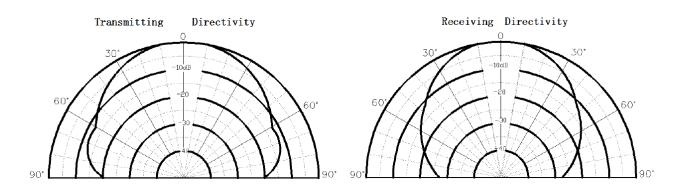


RL: 3.9K Ω U.S :Ultrasonic Sensor S.C.M:Standard Cappacitor Microphone Amp. :Ampifier OSC. :Oscillator Sp :Tweeter F.C :Frequency Counter

Typical Frequency Response



Directivity



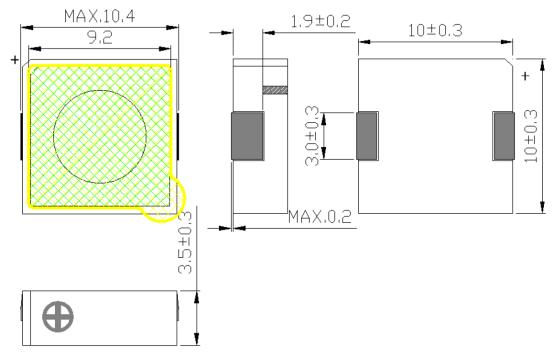
Reliability Testing

Type of Test	Test Specifications	
High Temperature Test	100 hours at 85 ± 2°C	
Low Temperature Test	100 hours at -40 ± 2°C	
Humidity Test	100 hours at 60 ± 2°C with relative humidity at 90-95%	
	The part is subject to 50 cycles consisting of: +85%	
	+25°C +25°C	
Temperature Cycle Testing	- 40°C	
	0.5hr 0.5 0.25 0.5 0.5 0.5 0.25 3hours	
Vibration Test	After being applied vibration of amplitude of 1.5mm with 10 to 55 Hz band of vibration frequency to each of 3 perpendicular directions for 2 hours.	
Drop Test	Drop on a hard wood board of 4cm thick, any directions ,6 times, at the height of 75cm.	

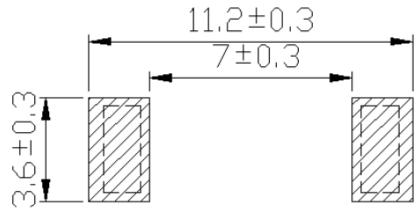
After each test, the SPL shall be ±6 dB of the original SPL after 2 hours of rest in normal conditions

This document contains data proprietary to PUI Audio Inc. Any use or reproduction, in any form, without prior written permission of PUI Audio Inc. is prohibited. ©2021, PUI Audio Inc.

Dimensions

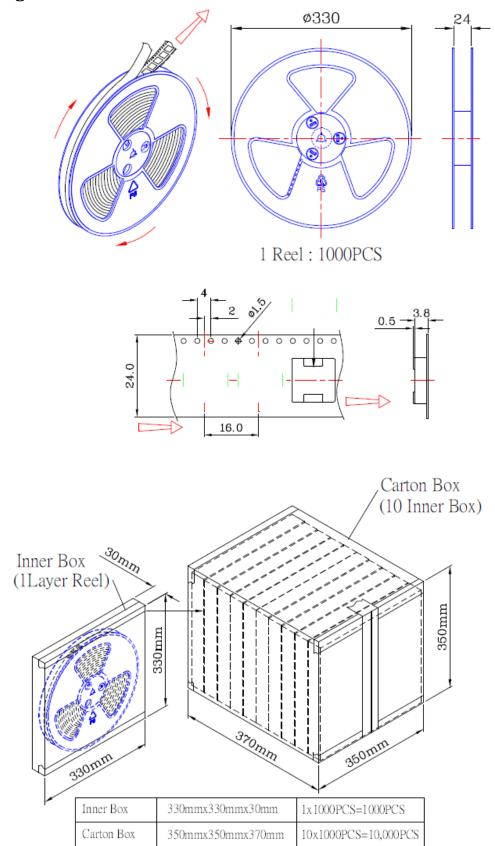


Suggested Land Pattern*



*This land pattern is advisory only and its use or adaptation is entirely voluntary. PUI Audio disclaims all liability of any kind associated with the use, application, or adaptation of this land pattern. This document contains data proprietary to PUI Audio Inc. Any use or reproduction, in any form, without prior written permission of PUI Audio Inc. is prohibited. ©2021, PUI Audio Inc.

Packaging



This document contains data proprietary to PUI Audio Inc. Any use or reproduction, in any form, without prior written permission of PUI Audio Inc. is prohibited. ©2021, PUI Audio Inc.

Specifications Revisions Revision Description		Date
А	Released from Engineering	9/30/2022
В	Revised Capacitance, Sensitivity, and Temperature	10/24/2022

Note:

- 1.
- Unless otherwise specified:A. All dimensions are in millimeters.B. Default tolerances are ±0.5mm and angles are ±3°.
- 2. Specifications subject to change or withdrawal without notice.