

DAISY-28X1-W

~50° wide beam. Variant with 4X1 lenses.

SPECIFICATION:

Dimensions 1140.0 x 40.0 mm

Height 20.2 mm

Fastening pin, screw, clips

ROHS compliant yes 1



MATERIALS:

| Component | Type | Material | Colour | Finish |
|--------------------------------|-------------|----------|--------|--------|
| C16588_DAISY-4X1-W | Linear lens | PMMA | clear | |
| C17482_DAISY-28X1-SHD-WHT-MATT | Shade | PC | white | matt |
| C17481_DAISY-28X1-SHD-MATT | Shade | PC | black | matt |
| C16783_DAISY-28X1-SHD-WHT | Shade | PC | white | gloss |
| C16585 DAISY-28X1-SHD | Shade | PC-ABS | black | gloss |

ORDERING INFORMATION:

Quantities for one set:

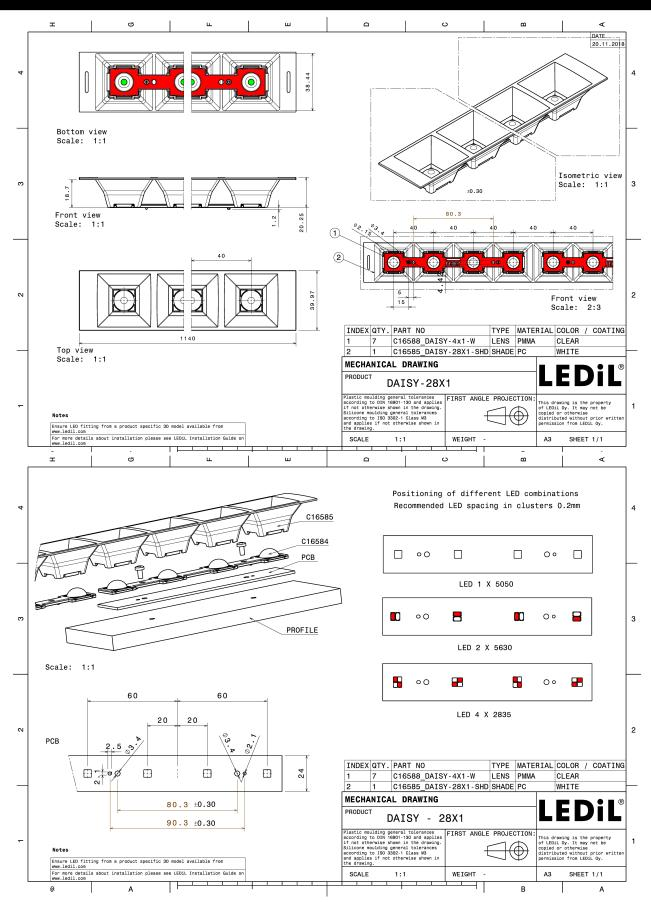
Linear lens 7
Shade 1





| Component | | Qty in box | MOQ | MPQ | Box weight (kg) |
|---|-------------|------------|-----|-----|-----------------|
| C16588_DAISY-4X1-W » Box size: 480 x 280 x 300 mm | Linear lens | 504 | 336 | 21 | 6.3 |
| C16783_DAISY-28X1-SHD-WHT » Box size: 1185 x 385 x 125 mm | Shade | 48 | 48 | 48 | 8.8 |
| C17481_DAISY-28X1-SHD-MATT » Box size: 1185 x 385 x 125 mm | Shade | 48 | 48 | 48 | 8.6 |
| C16585_DAISY-28X1-SHD » Box size: 1185 x 385 x 125 mm | Shade | 48 | 48 | 48 | 8.4 |
| C17482_DAISY-28X1-SHD-WHT-MATT » Box size: 1185 x 385 x 125 mm | Shade | 48 | 48 | 48 | 8.7 |





See also our general installation guide: www.ledil.com/installation_guide



LED LIGHT ENGINE DAISY 112 LEDs 1,140mm x 20mm FWHM / FWTM 63.0° / 77.5° Efficiency 88 % Peak intensity 0.9 cd/lm LEDs/each optic Light colour White Required components: C17481_DAISY-28X1-SHD-MATT AUDAX LED LIGHT ENGINE DAISY 112 LEDs 1,140mm x 20mm FWHM / FWTM 64.0° / 78.0° Efficiency 94 % Peak intensity 0.9 cd/lm LEDs/each optic 4 White Light colour Required components: C17482_DAISY-28X1-SHD-WHT-MATT AUDAX LED LIGHT ENGINE DAISY 112 LEDs 1,140mm x 20mm $\mathsf{FWHM}\,/\,\mathsf{FWTM}$ 63.0° / 77.0° Efficiency 88 % Peak intensity 0.9 cd/lm LEDs/each optic 4 Light colour White Required components: C16585_DAISY-28X1-SHD AUDAX LED LIGHT ENGINE DAISY 112 LEDs 1,140mm x 20mm FWHM / FWTM 63.0° / 78.0° Efficiency 94 % Peak intensity 1 cd/lm LEDs/each optic 4

White

C17527_DAISY-28X1-SHD-MET

Light colour

Required components:



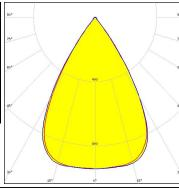
LED LIGHT ENGINE DAISY 112 LEDs 1,140mm x 20mm FWHM / FWTM 64.0° / 78.0° Efficiency 94 %

Peak intensity 0.9 cd/lm LEDs/each optic 4

Light colour White Required components:

C16783_DAISY-28X1-SHD-WHT





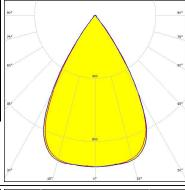
AUDAX III

LED LIGHT ENGINE DAISY 112 LEDs 1,140mm x 20mm

FWHM / FWTM 63.0° / 78.0°
Efficiency 93 %
Peak intensity 1 cd/lm
LEDs/each optic 4
Light colour White
Required components:

C17537_DAISY-28X1-SHD-MET-MATT





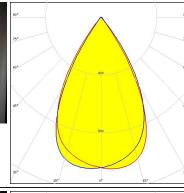
Helvar

LED LDL-iC-562-827-2000lm

FWHM / FWTM 60.0° / 77.0°
Efficiency 93 %
Peak intensity 1.1 cd/lm
LEDs/each optic 1
Light colour White
Required components:

C16783_DAISY-28X1-SHD-WHT



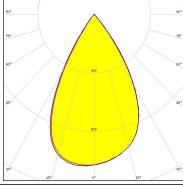


Helvar

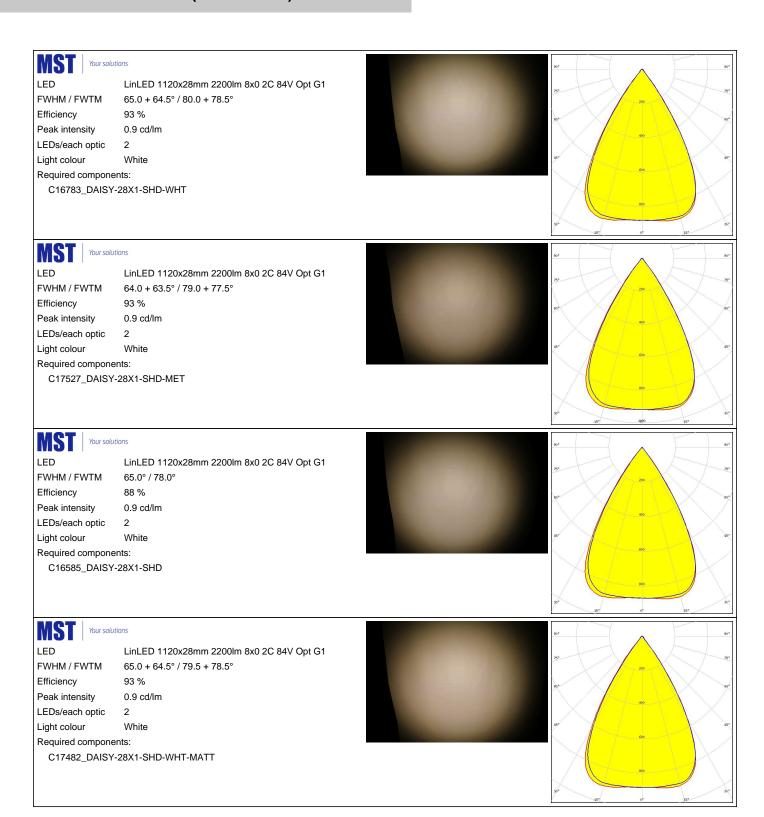
LED LDL-iC-562-827-2000lm

FWHM / FWTM 60.0° / 76.0°
Efficiency 88 %
Peak intensity 1 cd/lm
LEDs/each optic 1
Light colour White
Required components:
C16585_DAISY-28X1-SHD

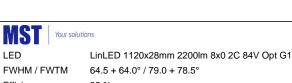






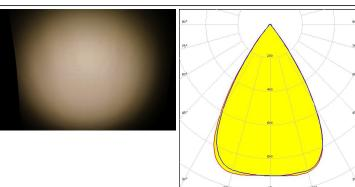






Efficiency 92 % Peak intensity 0.9 cd/lm LEDs/each optic Light colour White Required components:


C17537_DAISY-28X1-SHD-MET-MATT

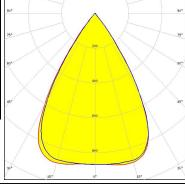


LED LinLED 1120x28mm 2200lm 8x0 2C 84V Opt G1

FWHM / FWTM 64.0° / 78.0° Efficiency 87 % Peak intensity 0.9 cd/lm LEDs/each optic 2 White Light colour Required components:

C17481_DAISY-28X1-SHD-MATT





LED LinLED 1120x28mm 2x2200lm 827-865 2x2C 84V DAISY G1

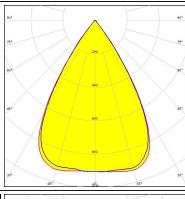
 $\mathsf{FWHM}\,/\,\mathsf{FWTM}$ $64.5^{\circ} / 79.0 + 78.5^{\circ}$

Efficiency 93 % Peak intensity 0.9 cd/lm LEDs/each optic

Light colour Tunable White

Required components:

C17527_DAISY-28X1-SHD-MET



Your solutions

LinLED 1120x28mm 2x2200lm 827-865 2x2C 84V DAISY

FWHM / FWTM 65.0 + 64.5° / 80.0 + 78.5°

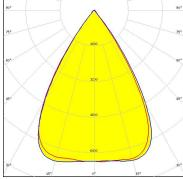
Efficiency 94 % Peak intensity 0.9 cd/lm LEDs/each optic

Tunable White Light colour

Required components:

C16783_DAISY-28X1-SHD-WHT









LinLED 1120x28mm 2x2200lm 827-865 2x2C 84V DAISY

FWHM / FWTM $65.0 + 64.5^{\circ} / 80.0 + 78.5^{\circ}$

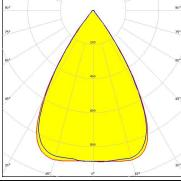
Efficiency 93 % Peak intensity 0.9 cd/lm LEDs/each optic

Light colour Tunable White

Required components:

C17537_DAISY-28X1-SHD-MET-MATT





LED LinLED 1120x28mm 2x2200lm 827-865 2x2C 84V DAISY

FWHM / FWTM 65.0 + 64.5° / 79.0 + 78.0°

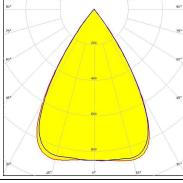
Efficiency 88 % Peak intensity 0.9 cd/lm LEDs/each optic 4

Tunable White Light colour

Required components:

C17481_DAISY-28X1-SHD-MATT





LED LinLED 1120x28mm 2x2200lm 827-865 2x2C 84V DAISY

 $\mathsf{FWHM}\,/\,\mathsf{FWTM}$ $65.0 + 64.5^{\circ} / 80.0 + 78.5^{\circ}$

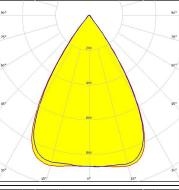
Efficiency 94 % Peak intensity 0.9 cd/lm LEDs/each optic

Light colour Tunable White

Required components:

C17482_DAISY-28X1-SHD-WHT-MATT





Your solutions

LinLED 1120x28mm 2x2200lm 827-865 2x2C 84V DAISY

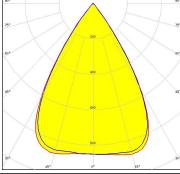
FWHM / FWTM 65.0 + 64.5° / 79.0 + 78.0°

Efficiency 88 % Peak intensity 0.9 cd/lm LEDs/each optic

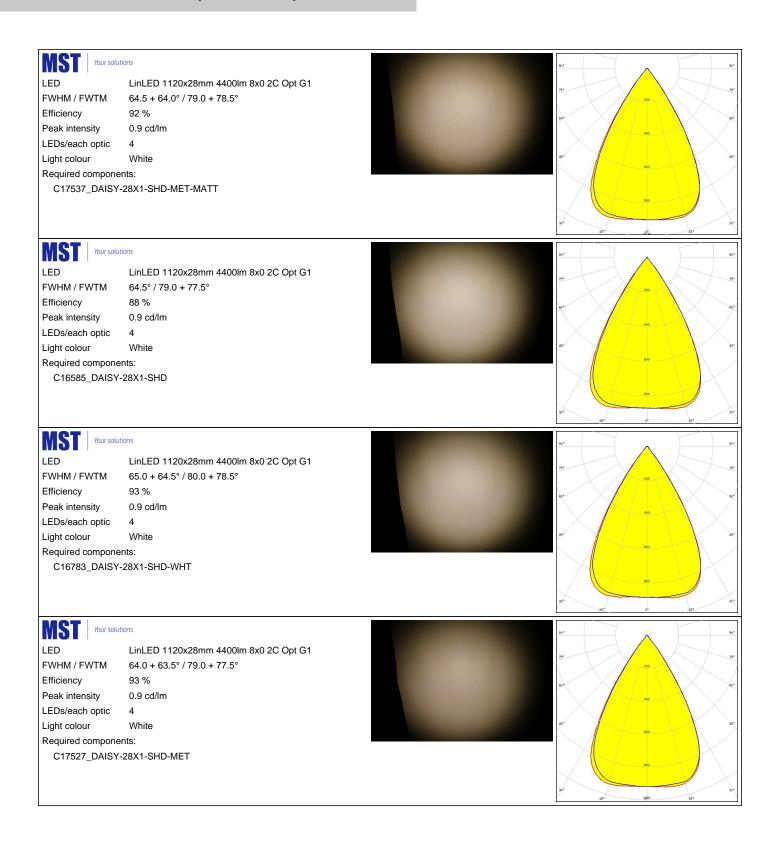
Tunable White Light colour

Required components: C16585_DAISY-28X1-SHD

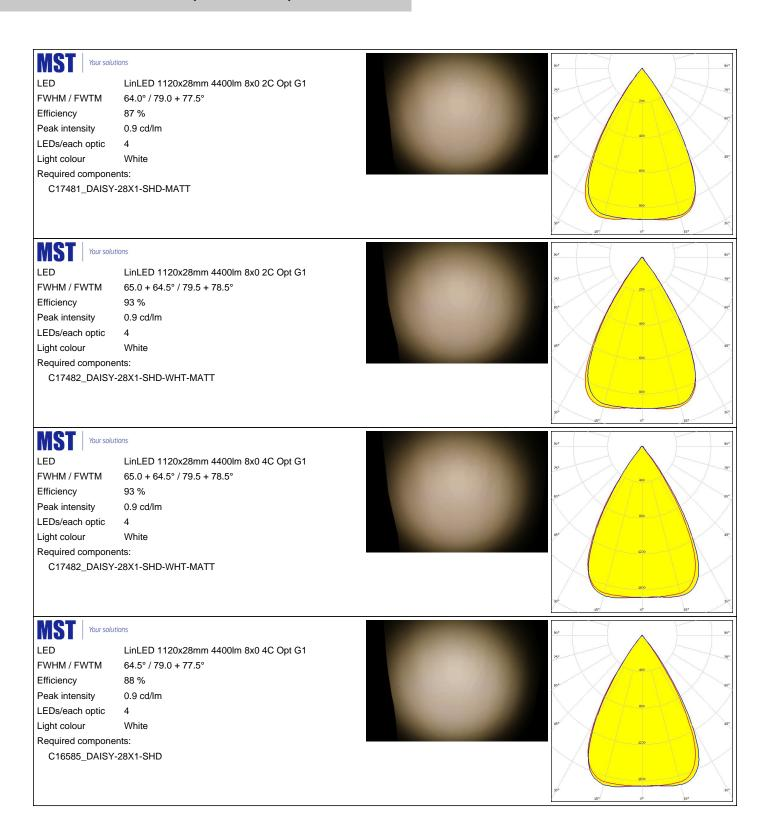




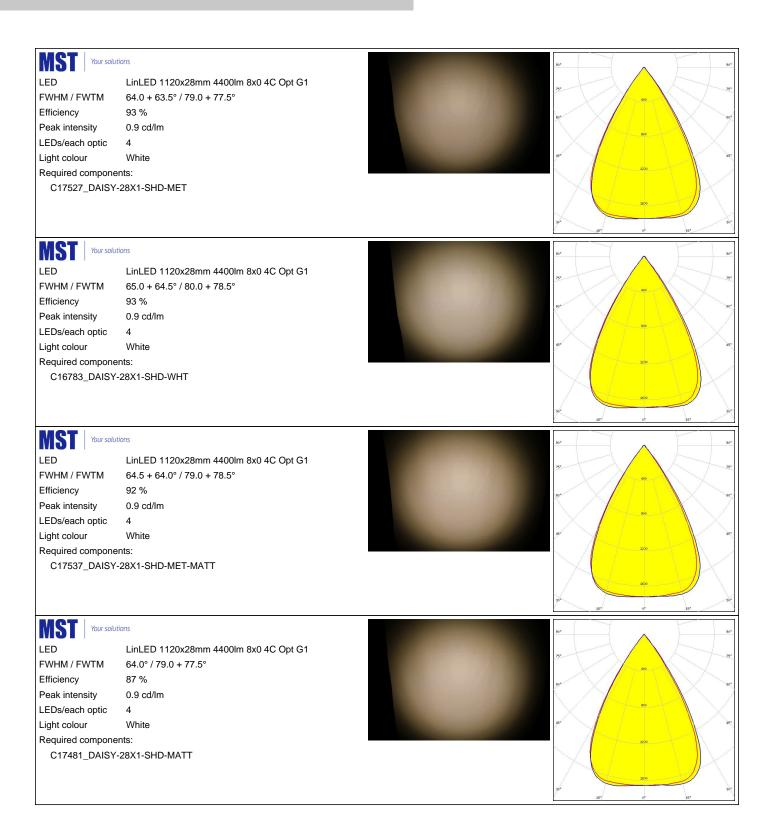









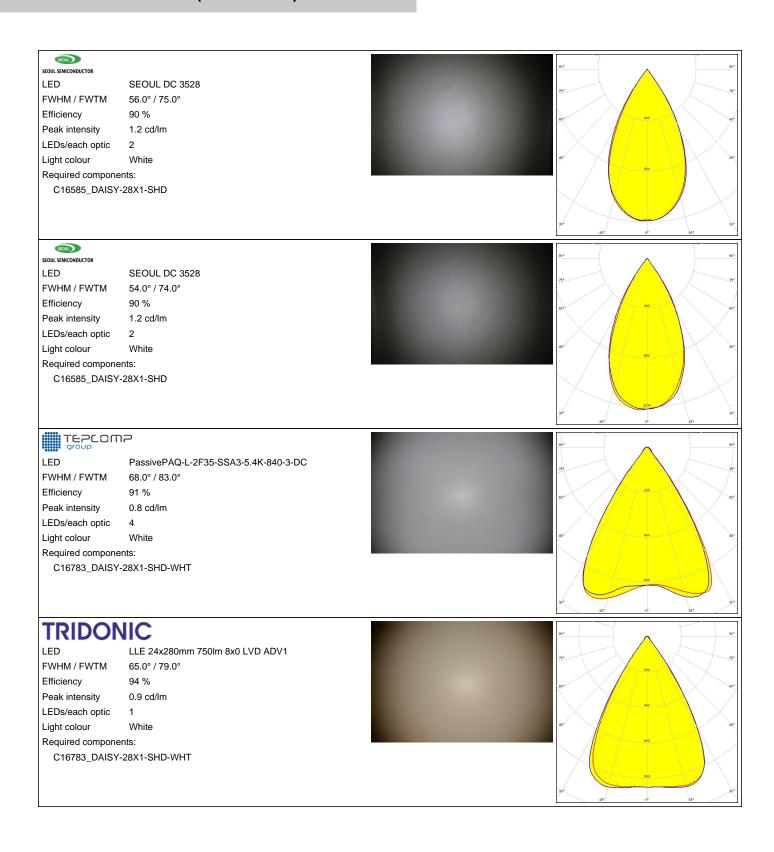














OPTICAL RESULTS (SIMULATED):

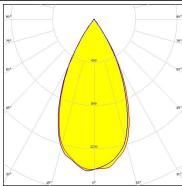


LED LUXEON 2835 Line

 $\mathsf{FWHM}\,/\,\mathsf{FWTM}$ 51.0° / 72.0° Efficiency 94 % Peak intensity 1.4 cd/lm LEDs/each optic Light colour White

Required components:

C16783_DAISY-28X1-SHD-WHT

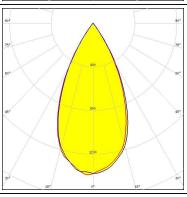


LUMILEDS

LED LUXEON 2835 Line

FWHM / FWTM 51.0° / 72.0° Efficiency 91 % Peak intensity 1.4 cd/lm LEDs/each optic 1 White Light colour

Required components: C16585_DAISY-28X1-SHD



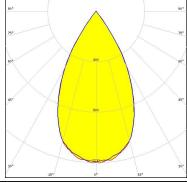
WNICHIA

LED NF2W757G-MT (Tunable White)

FWHM / FWTM 56.0° / 76.0° Efficiency 91 % Peak intensity 1.2 cd/lm LEDs/each optic 2

Light colour Tunable White

Required components: C16585_DAISY-28X1-SHD



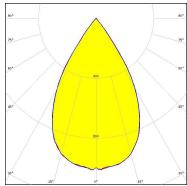
WNICHIA

LED NF2W757G-MT (Tunable White)

FWHM / FWTM 62.0° / 78.0° Efficiency 90 % Peak intensity 1 cd/lm LEDs/each optic

Tunable White Light colour

Required components: C16585_DAISY-28X1-SHD





GENERAL INFORMATION:

NOTE: The typical beam angle will be changed by different color, chip size and chip position tolerance. The typical total beam angle is the full angle measured where the luminous intensity is half of the peak value.

MATERIALS:

As part of our continuous research and improvement processes, and to ensure the best possible quality and availability of our products, LEDiL reserves the right to change material grades without notice.

PRODUCT DATA USER AGREEMENT AND DISCLAIMER:

The measured data in the provided downloadable LEDiL Product Datasheets and Mechanical 2D-Drawings is rounded and provided as reference for planning. LEDiL Oy's optical specifications have been verified by conducting performance testing of the products in accordance with the company's quality system. The reported data are averaged results of multiple measurements with typical variation. LEDiL Oy reserves the right to without prior notification make changes and improvements to its products.

LEDiL Oy assumes neither warranty, nor guarantee nor any other liability of any kind for the contents and correctness of the provided data. The provided data has been generated with highest diligence but the provided data may in reality not represent the complete possible variation range of all intrinsic parameters. Therefore, in certain cases a deviation from the provided data could occur.

LEDiL Oy reserves the right to undertake technical changes of its products without further notification which could lead to changes in the provided data. LEDiL Oy assumes no liability of any kind for the possible deviation from any provided data or any other damage resulting from the usage of the provided data.

The user agrees to this disclaimer and user agreement with the download or usage of the provided files.

LEDIL Oy

Joensuunkatu 13 FI-24240 SALO Finland

LEDiL Inc.

228 West Page Street Suite D Sycamore IL 60178 USA

Ledil Optics Technology (Shenzhen) Co., Ltd.

405, Block B Casic Motor Building Shenzhen 518057 P.R.CHINA

Local sales and technical support

www.ledil.com/ where_to_buy

Shipping locations

Salo, Finland Hong Kong, China

Distribution Partners

www.ledil.com/ where_to_buy