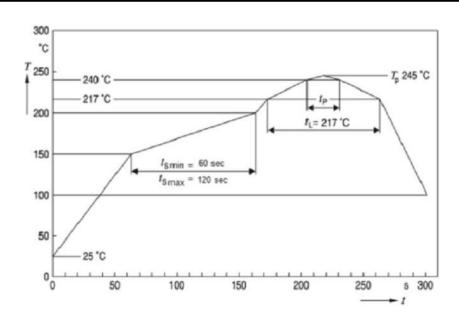
LED CHARACTERISTICS	COLOR	MIN.	TYP.	MAX.	UNITS	TEST CONDITIONS
LUMINOUS INTENSITY	YELLOW	4.5		18	mad	l⊧ = 2 mA
	GREEN	2.8		11.2	mcd	IF = 2 IIIA
FORWARD VOLTAGE	YELLOW		1.8	2.2	V	l⊧ = 2 mA
	GREEN		1.8	2.2] v	IF = 2 IIIA
REVERSE CURRENT	YELLOW		.01	10		V _R = 5 V
	GREEN		.01	10	μA	VR = 5 V
PEAK WAVELENGTH	YELLOW		591		nm	
	GREEN		572		nm	
DOMINANT WAVELENGTH	YELLOW	580	587	595	nm	
	GREEN	566	570	575	nm	
VIEWING ANGLE (2 θ 1/2)	YELLOW		120		DEG.	IF = 2 mA
	GREEN		120		DEG.	IF -ZINA

ABSOLUTE MAXIMUM RATINGS AT 25 °C AMBIENT	YELLOW GREEN	UNITS
CONTINUOUS FORWARD CURRENT	15	mA
REVERSE VOLTAGE	12	V
OPERATING TEMPERATURE	-40 TO +100	°C
STORAGE TEMPERATURE	-40 TO +100	°C

RECOMMENDED ROHS SOLDER PROFILE

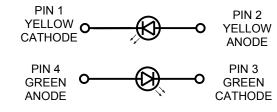
ABSOLUTE MAXIMUM RATINGS AT 25 °C AMBIENT	RED/GRN	YLW/GRN	UNITS	
CONTINUOUS FORWARD CURRENT	15		mA	
REVERSE VOLTAGE	1	V		
SURGE CURRENT	1	mA		
PEAK SOLDERING TEMPERATURE	2	°C		
OPERATING TEMPERATURE	-40 TO	D +100	°C °C	
STORAGE TEMPERATURE	-40 TO	-40 TO +100		
TIME ABOVE LIQUIDUS TEMPRATURE (t ,)	80 Second	ls Minimum	S	
<u>_</u>	100 Second	100 Seconds Maximum		
TIME WITHIN 5° C OF SPECIFIED PEAK TEM	10 Seconds Minimum		S	
(T _P -5°C)	30 Second			
PEAK TEMPRATURE T _D	245 Recommended		°C	
Р	260 Ma			
RAMP-UP RATE TO PREHEAT (25° C TO 150° C)	2° C/s Rec - 3° C/s	° C/S		
RAMP-UP RATE TO PEAK (T $_{ m SMAX}$ to T $_{ m P}$)				
RAMP-DOWN RATE (T _P to 100°C)	3° C/s Rec	Recommended ° C/S		
	6° C/s	U/S		
TIME (25° C to T $_{P}$)	480 Second	s		
·				

- 1. EPOXY COLOR: WATER CLEAR.
- 2. DIE: InGaAIP FOR BOTH YELLOW AND GREEN
- 3. LEADS: TIN (Sn) OVER NICKEL (Ni) WITH COPPER ALLOY (Cu) LEAD FRAME
- 4. SOLDER ADHERANCE: BOTH LEADS PER MIL-STD-202E, METHOD 208C.
- 5. PART TAPED AND REELED PER EIA-RS-481-1.
- 6. SUFFIX -202F FOR 20 PCS ON A SAMPLE TAPE STRIP.
- 7. SUFFIX -207F FOR 7" DIAMETER REEL, PACKAGED 2000 PCS PER REEL.
- 8. LABELING FOR REEL AND OUTSIDE OF ALUMINUM FOIL BAG: DIALIGHT P/N, Y/G BICOLOR, QUANTITY PER REEL, DATE CODE,
- INTENSITY BIN CODE, LOT NUMBER AND COUNTRY OF ORIGIN. 9. DIALIGHT P/N:597-7721-202F, 597-7721-207F.
- 10. TAPE AND REEL LEDS MAY REQUIRE RE-TAPING AFTER TWELVE MONTHS.
- 11. PRODUCT P/N WITH "F" SUFFIX ENDING IS RoHS COMPLIANT.



IR REFLOW SOLDERING PROFILE FOR LEAD FREE SOLDERING

REV	ECN NO	REVISIONS	DRN	CKD	APP	DATE
Α		NEW RELEASE	TWC			
В		.130146 WAS ".125142"	AJF	KLJ	NO	4-2-10
С		UPDATED REVERSE CURRENT, PEAK WAVELENGTH FOR GREEN, AND REVERSE VOLTAGE. ALSO UPDATED NOTE 8	BP		NO	5-16-17
D		CHANGED LED SPECS LOW CURRENT TO 2MA MORE EFFICIENT LED	LD			



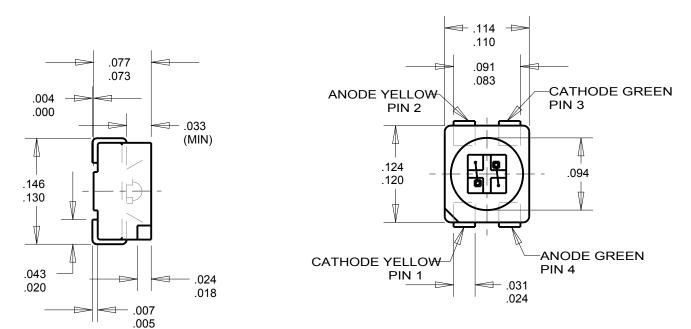
LED SCHEMATIC

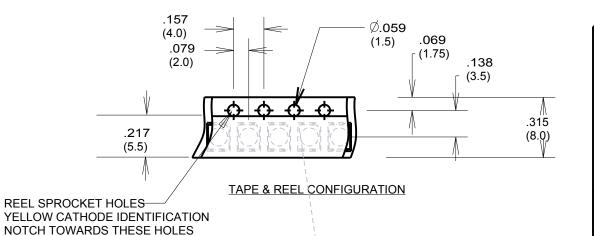
.043

[1,09]

.102

[2,59]





THIS DRAWING AND THE CONTENTS HEREIN ARE CONFIDENTIAL AND THE SOLE PROPERTY OF DIALIGHT. REPRODUCTION OF THIS DRAWING OR CONSTRUCTION OF ANY PARTS WITHIN THIS DRAWING ARE FORRIDDEN WITHOUT THE WRITTEN CONSENT OF DIALIGHT

.059 [1,5]

RECOMMENDED SOLDER PAD LAYOUT

.177

[4,5]

FORBIDDEN WITHOUT THE WRITTEN CONSENT OF DIALIGHT.								
SCALE: DRAWING SCALE	DRAWING NUMBER	REV						
ALL DIM'S IN: INCHES (MM)	0.47004	_						
TOLERANCES: UNLESS OTHERWISE SPECIFIED	C-17261	D						
FRACTIONS: ±1/64 DECIMALS (.XX): ±.01 DECIMALS (.XXX): ±.005	TITLE PLCC-4, Y/G BI-COLOR RoHS COMPLIANT							
DECIMALS (.XXXX): ±.0005 ANGLES: ±1°	MATERIAL							
FINISH:	Dialight 1501 ROUTE 3							
FSCM 83330	SHEET 1 OF 2 FAMILY TABLE:							

REV ECN NO	REVISIONS	DRN CKI	APP C	QA CM	DATE
Α	NEW RELEASE				
		I			
Ī	THIS DRAWING AND	THE CONTENTS HEREIN	ARE CON	FIDENTIAL	AND
	THE SOLE PROPERTY OR CONSTRUCTION	OF DIALIGHT. REPROD ON OF ANY PARTS WITH	UCTION OF IN THIS DE	THIS DRA' RAWING AR	.WING E
	FORBIDDEN WIT	HOUT THE WRITTEN CC	NSENT OF	DIALIGHT.	
	SCALE: DRAWING SCALE	DRAWING NUMBER			REV
	ALL DIM'S IN: INCHES (MM) TOLERANCES:				
	TOLERANCES: UNLESS OTHERWISE SPECIFIED				
	FRACTIONS: ±1/64 DECIMALS (.XX): ±.01	TITLE	1		
	DECIMALS (.XXX): ±.005	MATERIAL	J		
	ANGLES: ±1°	MATERIAL			
	FINISH:	Dialiala	+	L DOUTE 6	1.001.17
		Dialigh	III 1501 FARN	I ROUTE 34 IINGDALE,	+ SOUTH NJ 07727
F	FSCM 83330	SHEET 2 OF 2			
	00000	JILLI Z OF Z	I CANNET I A	ULL.	