

3500 Series

Flat Coil SM Power Inductors



FE/			

RoHS	comi	nliant
nuiio	COILL	JIIAIIL

■ Inductance range from 0.25µH to 1.5µH

■ Small footprint

■ Ultra-low profile

■ UL 94V-0 packaging materials

■ Custom inductance values available

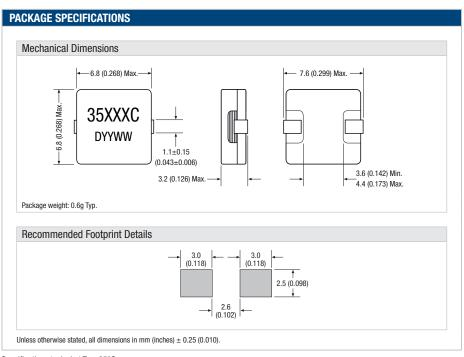
PRODUCT OVERVIEW

The 3500 series is a range of flat-coil power inductors. They are ideal for high power designs which demand reliability in high temperature environments. Used to provide filtering or energy storage, they are suited to many power applications including portable devices, computers and telecom equipment.

SELECTION GUIDE					
Order Code	Inductance, L	DC Current ²	DC Resistance		
	±25%	Max.	Max.		
	μН	Α	mΩ		
Discontinued					
35251C	0.25	15.5	4.5		
35501C	0.50	11.5	7.0		
35801C	0.80	9.5	10		
35112C	1.10	8.0	15		
35152C	1.50	6.5	19		

ABSOLUTE MAXIMUM RATINGS	
Operating temperature range	-40°C to 125°C
Storage temperature range	-40°C to 150°C

SOLDERING INFORMATION ¹		
Peak reflow solder temperature	250°C	
Pin finish	Tin dip	
Moisture sensitivity level	1	



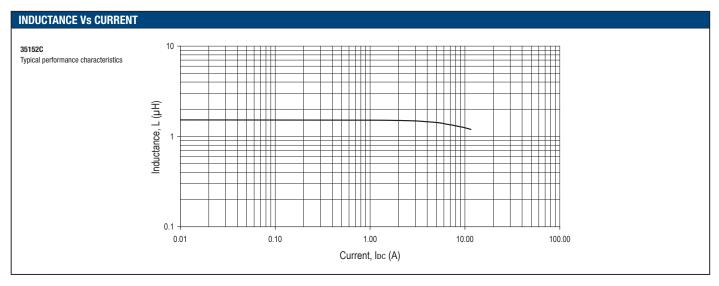
Specifications typical at T_A = 25°C

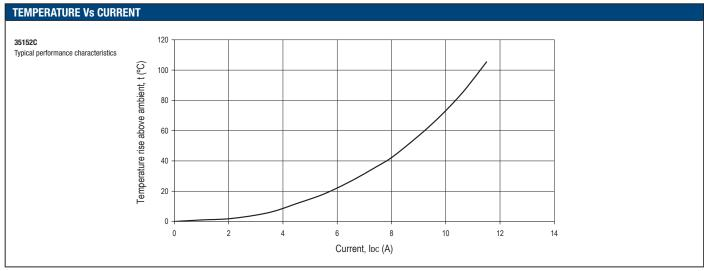
- 1 For further information, please visit www.murata-ps.com/rohs
- 2 The maximum DC current is the value at which the inductance falls to 75% of its nominal value or when its temperature rise reaches 40°C, whichever is sooner.

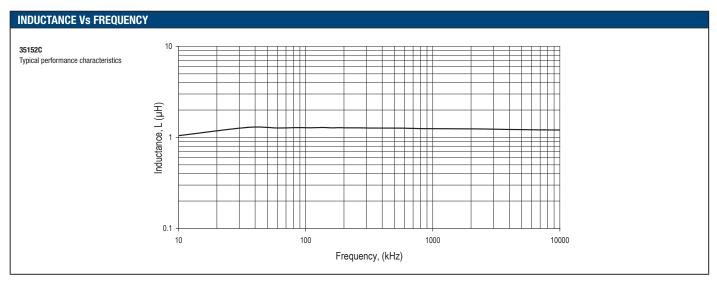




Flat Coil SM Power Inductors

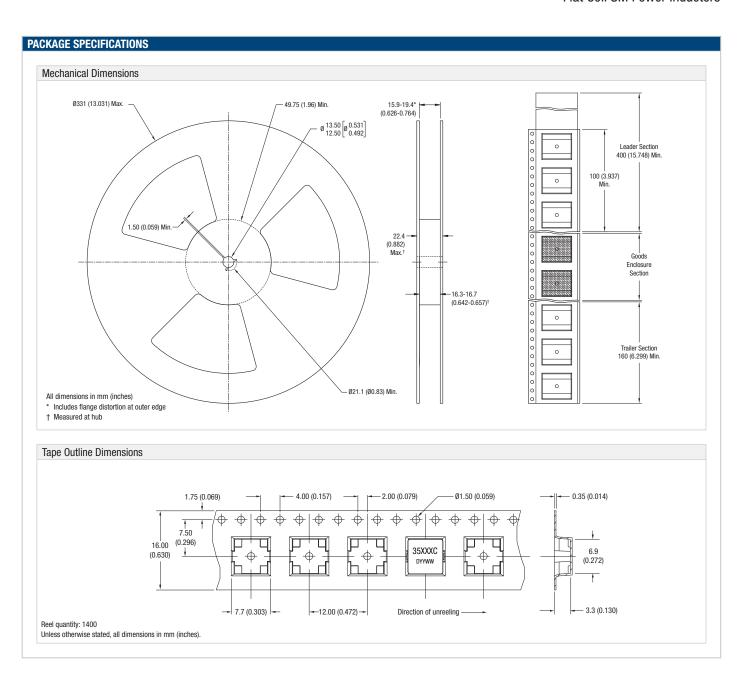








Flat Coil SM Power Inductors



Murata Power Solutions, Inc.
11 Cabot Boulevard, Mansfield, MA 02048-1151 U.S.A. ISO 9001 and 14001 REGISTERED

Murata Power Solutions, Inc. makes no representation that the use of its products in the circuits described herein, or the use of other technical information contained herein, will not infringe upon existing or future patent rights. The descriptions contained herein do not imply the granting of licenses to make, use, or sell equipment constructed in accordance therewith. Specifications are subject to change without notice.

© 2018 Murata Power Solutions, Inc.