LED Heat Sinks

DUAL LED Heat Sink- Active & Passive w/ Fan Attachment

Wakefield- Vette's DUAL LED Series heat sinks are extremely versatile for a customer's application whether they require either an active or passive solutions. Each DUAL LED Heat Sink has a built-in option which lets the customer add a standard, silent fan in less than a minute, with just four screws, and get more than a *five-times improvement* in thermal resistance and wattage rating up to 750 watts.

Features:

- Single-Piece Forged-Aluminum Construction For Low Thermal Resistance & Compact Form-Factor
- Eleven Models Ranging from 58 mm to 225 mm Diameter with Thermal Resistance As Low As 0.35 Deg C/W For Passive Cooling up to 150 Watts
- Compatible with all SMD LED arrays, COBs, and "Driverless" AC-LED's From All Major LED manufacturers

| WKV Part Number | Diameter (mm) | Height (mm) | Passive Thermal Resistance (C/W) | Maximum LED Watts (@25C Ambient) | Active Thermal Res (C/W)* | Active Watts (@25C Ambient) |
|-----------------|------------------|----------------|-------------------------------------|----------------------------------------|------------------------------|-----------------------------------|
| DUALLED-5830 | 58 | 30 | 5.90 | 6 | 1.18 | 48 |
| DUALLED-5850 | 58 | 50 | 3.90 | 13 | 0.78 | 70 |
| DUALLED-5880 | 58 | 80 | 3.35 | 15 | 0.67 | 85 |
| DUALLED-6830 | 68 | 30 | 4.00 | 12 | 0.80 | 72 |
| DUALLED-6850 | 68 | 50 | 3.20 | 16 | 0.64 | 90 |
| DUALLED-6880 | 68 | 80 | 2.70 | 19 | 0.54 | 105 |
| DUALLED-13030 | 130 | 30 | 2.80 | 18 | 0.56 | 102 |
| DUALLED-13050 | 130 | 50 | 1.05 | 33 | 0.21 | 260 |
| DUALLED-13080 | 130 | 80 | 0.83 | 60 | 0.17 | 340 |
| DUALLED-19037 | 190 | 37 | 0.70 | 75 | 0.14 | 400 |
| DUALLED-22560 | 225 | 60 | 0.35 | 150 | 0.08 | 750 |

*Contact Wakefield-Vette for Active Cooling Conditions and Recommendations

See following pages for High Performance Active Solutions









DUAL LED Heat Sink- Active & Passive w/ Fan Attachment

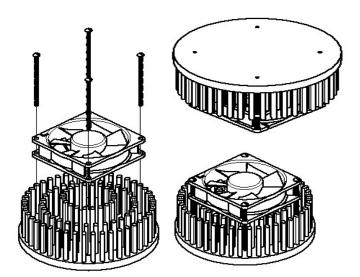


All DUAL LED heatsinks have pre-drilled and tapped holes in the baseplate so that a fan can be attached to the pin side (blowing air <u>into</u> the pins) with just four 6-62 screws of proper length (or longer screws with appropriate washers or spacers. Wakefield-Vette lists the DUAL LED heat sinks and suggested fan type to achieve silent operation and life expectancy approaching 100,000 hours. Please note that we recommend fans with dualball-bearing and DC brushless type motors.

For Use in Active Cooling Mode ...

The heat sinks are manufactured to accept four 6-32 screws, which can be inserted through the four fanmounting holes and into the four tapped holes in the baseplate. Fan power to achieve the rated thermal resistance should be < 1 Watt. Please contact Wakefield-Vette to discuss power supply and fan options.

Please take into consideration the heat sink total height and fan thickness when selecting the length of 6-32 screws to be used. If slightly longer screws are purposely used to ensure extension beyond the heat sink baseplate (>1/4"), then standard 6-32 hex standoffs can be employed to enable a variety of enclosure attachment/mounting methods.



Recommended hardware for fan mounting in active-cooling mode:

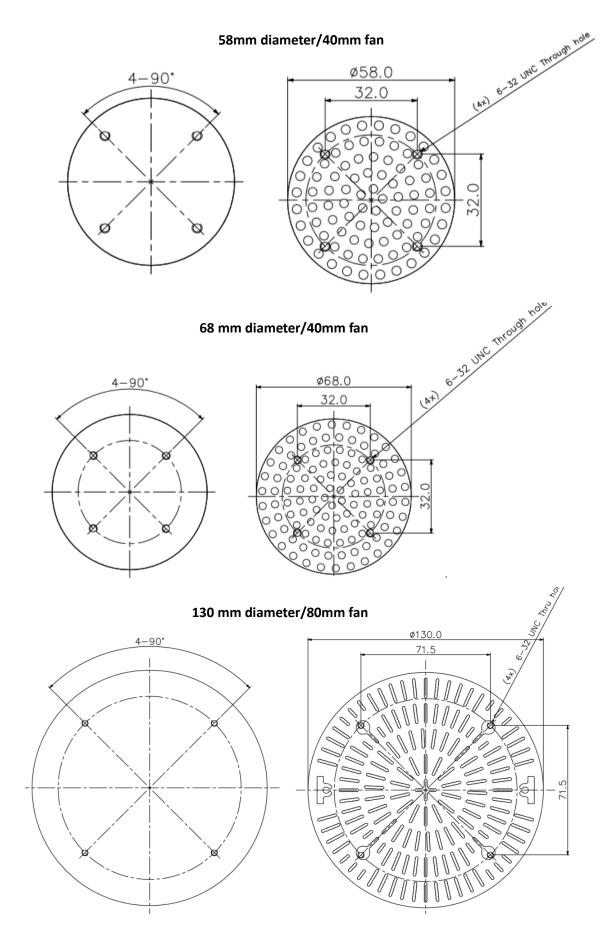
| WKV Part Number | Diameter (mm) | Height (mm) | Base Thickness (mm) | Fan Diameter (mm) | Active Thermal Res (C/W)* | Active Watts (@25C Ambient) |
|-----------------|------------------|----------------|------------------------|----------------------|------------------------------|-----------------------------------|
| DUALLED-5830 | 58 | 30 | 5 | 40 | 1.18 | 48 |
| DUALLED-5850 | 58 | 50 | 5 | 40 | 0.78 | 70 |
| DUALLED-5880 | 58 | 80 | 5 | 40 | 0.67 | 85 |
| DUALLED-6830 | 68 | 30 | 5 | 40 | 0.80 | 72 |
| DUALLED-6850 | 68 | 50 | 5 | 40 | 0.64 | 90 |
| DUALLED-6880 | 68 | 80 | 5 | 40 | 0.54 | 105 |
| DUALLED-13030 | 130 | 30 | 10 | 80 | 0.56 | 102 |
| DUALLED-13050 | 130 | 50 | 10 | 80 | 0.21 | 260 |
| DUALLED-13080 | 130 | 80 | 10 | 80 | 0.17 | 340 |
| DUALLED-19037 | 190 | 37 | 5 | 120 | 0.14 | 400 |
| DUALLED-22560 | 225 | 60 | 10 | 120 | 0.08 | 750 |

www.wakefield-vette.com



DUAL LED Heat Sink- Active & Passive w/ Fan Attachment

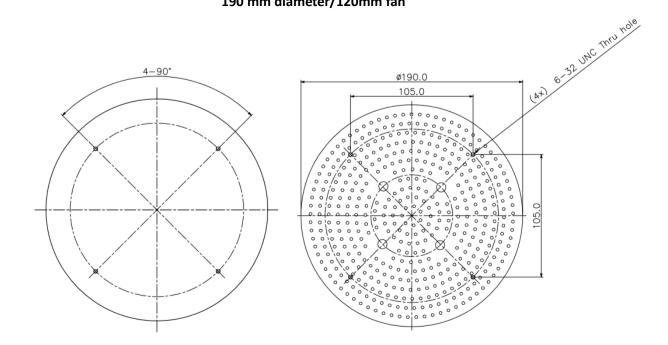
Fan-attachment -- Hole locations::





DUAL LED Heat Sink- Active & Passive w/ Fan Attachment

Fan-attachment -- Hole locations (holes tapped for 6-32 thread:



190 mm diameter/120mm fan



