Buccaneer 4000 Series Waterproof Connector

Thermoplastic Body







GB

Wiring and Assembly instructions

IMPORTANT - PLEASE READ

It is important that these instructions are fully complied with to ensure this product is completely watertight and electrically safe - IF IN DOUBT CONSULT A QUALIFIED ELECTRICIAN. NEVER UNMATE OR MATE THE PRODUCT WHILE STILL UNDER LOAD.

Always wire socket insert to supply, wire plug insert to appliance.

However plug/socket inserts can be fitted into any style of main body to give correct plug/socket combination for your application.

Cable Glands

Cable diameter

accommodation:

metric equivalents:

To ensure the correct cable sealing pairs of cable glands and collets are available to accurately fit cable diameters from 3.0mm to $7.0\,\text{mm}$. It is important to match the correct gland to the cable used, these are:

Gland Colour

3.0-3.5mm 3.5-4.0mm 4.0-4.5mm 4.5-5.0mm 5.0-5.5mm 6.0-6.5mm		Light Grey						
		Dark Grey Green Red Yellow Blue White						
					6.5-7.0mm		Black	
					Ratings			
					Poles:	2 & 3	4,6&8	10 & 12
					Current Rating:	13A	8A	2A
					Voltage Rating: Conductor	600V	320V	160V

For full technical specification visit: www.bulgin.com *Only for solid core cable

18*-20AWG

0.82-0.52mm

22-24AWG

0.33-0.20mm

16-18AWG

1.31-0.82mm

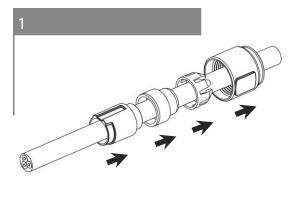


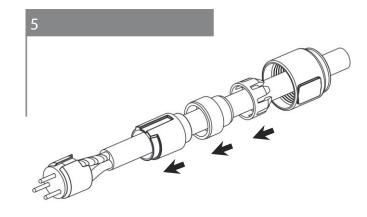
www.bulgin.com

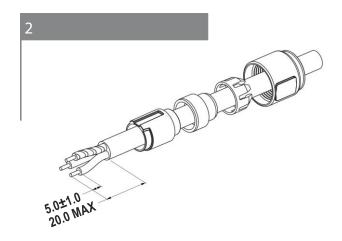


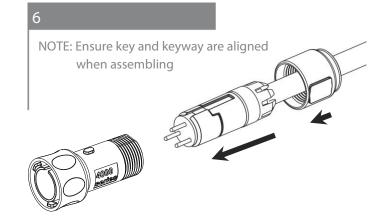
rur your protection all mains (250V) equipment used out of doors, in damp or wet conditions should be supplied from a correctly fused source and protected by an approved R.C.D. to BS7071, BS728, BS4293, BS EN 61008-1, BS EN 1008-2-2

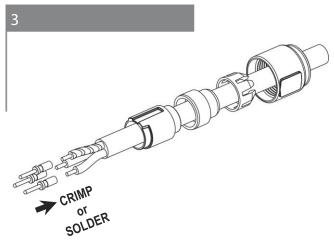
IF IN DOUBT SEEK ADVICE

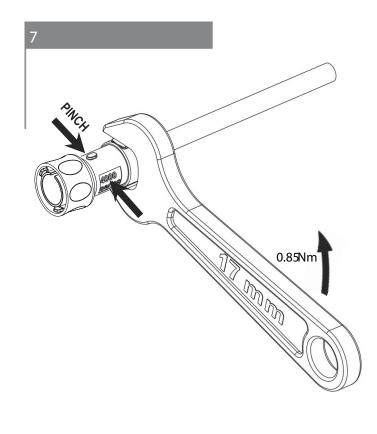


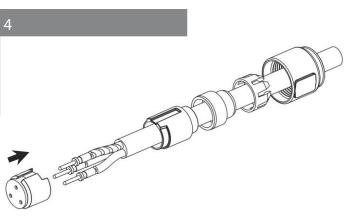


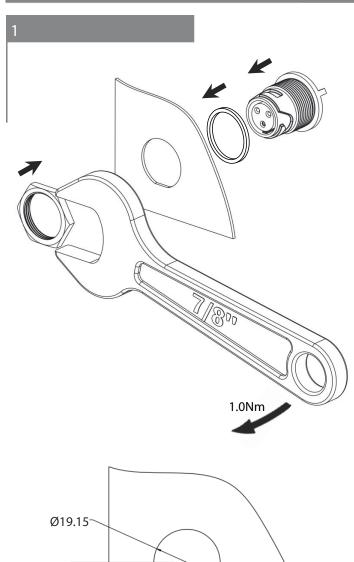


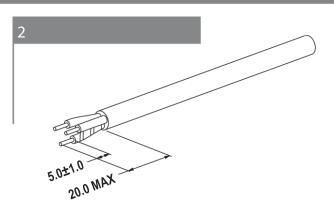


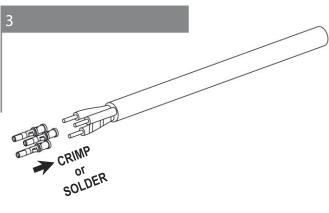


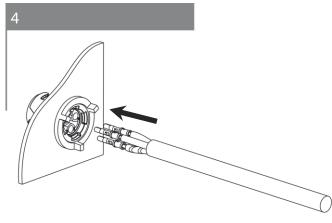


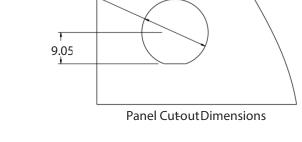




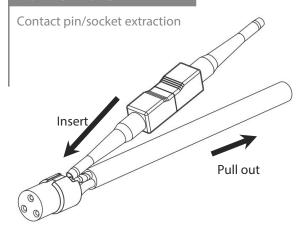








14944 & 14945



WARNING-PXP4010

Ensure coupling seal is seated in flex connector

