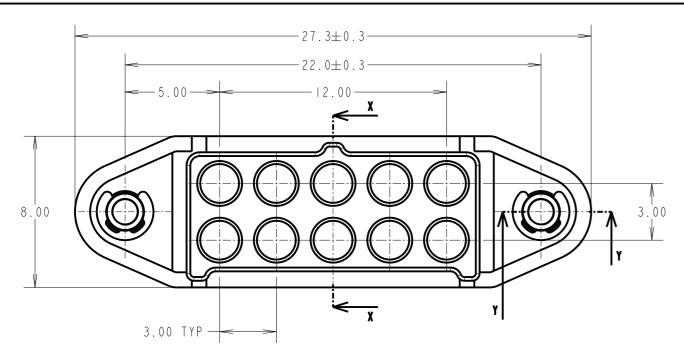
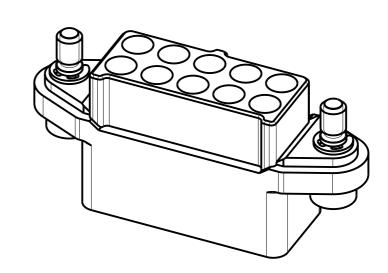
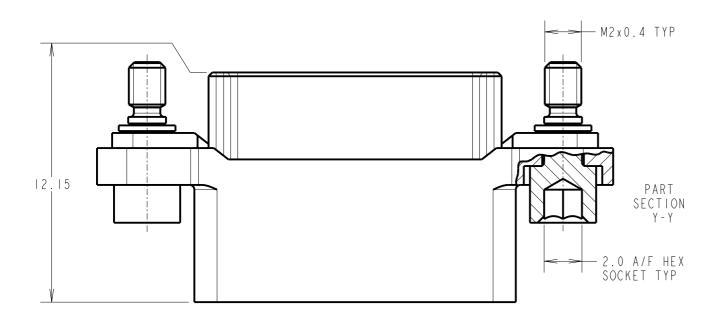
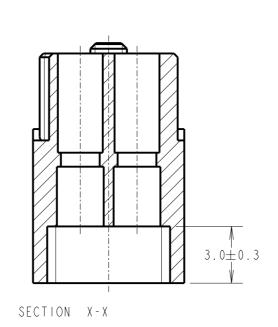
Customer Information Sheet

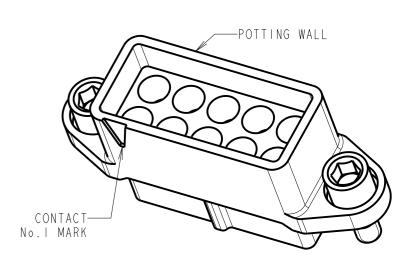
NOT TO SCALE DRAWING No.: M300-2241096F2 THIRD ANGLE PROJECTION ALL DIMENSIONS IN mm











APPROVED: R.PORTLOCK

CHECKED: M.RUDKIN

DRAWN: MARK G PLESTED

CUSTOMER REF.:

ASSEMBLY DRG:

- I. FOR USE WITH M300-0010045 & M300-0020045 CONTACTS (NOT INCLUDED).
- 2. SEE COMPONENT SPECIFICATION CO48XX (LATEST ISSUE) FOR PRODUCT SPECIFICATION AND WIRING/CRIMPING ASSEMBLY INSTRUCTIONS.



www.harwin.com

technical@harwin.com

THIS DRAWING AND ANY
INFORMATION OR DESCRIPTIVE
MATTER SET OUT HEREON ARE
CONFIDENTIAL AND COPYRIGHT
PROPERTY OF THE HARWIN
GROUP AND MUST NOT BE
DISCLOSED, LOANED, COPIED
OR USED FOR MANUFACTURING,
TENDERING OR FOR ANY
OTHER PURPOSE WITHOUT
THEIR WRITTEN PERMISSION.

TOLERANCES X. = ±1mm X.X = ±0.50mm X.XX = ±0.20mm

 $X.XXX = \pm 0.01$ mn FINISH: SEE ABOVE ANGLES = $\pm 5^{\circ}$ UNLESS STATED

MATERIAL: TITLE: Imm POWER CONNECTOR DIL CRIMP HOUSING WITH SEE ABOVE POTTING WALL FEMALE ASSEMBLY

DRAWING NUMBER:

M300-2241096F2