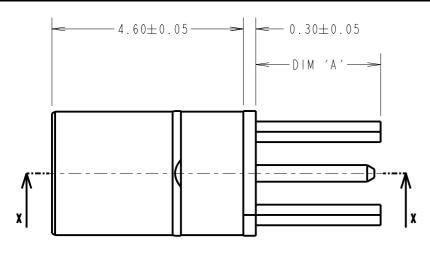
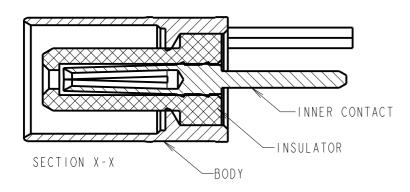
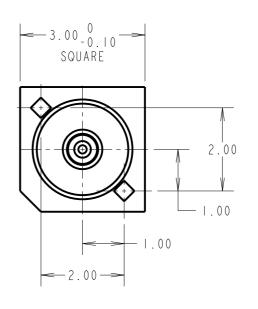
Customer Information Sheet

DRAWING No.: M80-301 TO M80-302 IF IN DOUBT - ASK NOT TO SCALE THIRD ANGLE PROJECTION ALL DIMENSIONS IN mm







PART No.	DIM 'A'	
M80-301	3.00	
M80-302	4.50	

MGP	7	05.07.22	31678
NAME	ISS.	DATE	CN/CO

APPROVED: MGP

CHECKED: RTP DRAWN: B. M. KENT

CUSTOMER REF.:

ASSEMBLY DRG:

NOTES:

- I. CONNECTORS COMES SUPPLIED ASSEMBLED.
- 2. RECOMMENDED PCB HOLE SIZE = ∅0.60mm MIN.
- 3. FOR FULL SPECIFICATION SEE COMPONENT SPECIFICATION COOSXX (LATEST ISSUE)

www.harwin.com technical@harwin.com

THIS DRAWING AND ANY INFORMATION OR DESCRIPTIVE MATTER SET OUT HEREON ARE CONFIDENTIAL AND COPYRIGHT PROPERTY OF THE HARWIN GROUP AND MUST NOT BE DISCLOSED, LOANED, COPIED OR USED FOR MANUFACTURING, TENDERING OR FOR ANY OTHER PURPOSE WITHOUT

THEIR WRITTEN PERMISSION

TOLERANCES $X = \pm 1$ mm

 $X.X = \pm 0.50 \text{mm}$ $X.XX = \pm 0.20$ mm $X.XXX = \pm 0.01$ mm

ANGLES = ±5° UNLESS STATED MATERIAL:

COPPER ALLOY WITH PTFE INSULATOR

FINISH: GOLD DRAWING NUMBER:

TITLE:

M80-301 TO M80-302

DATAMATE MIX-TEK

COAX CONTACT

FEMALE VERTICAL PC-TAIL

SHT

S/AREA: