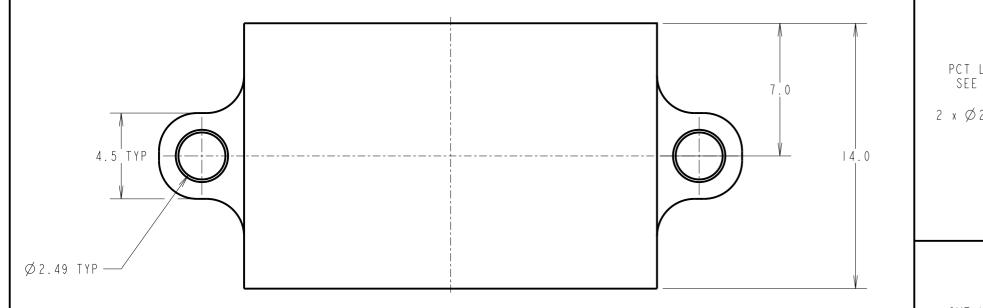
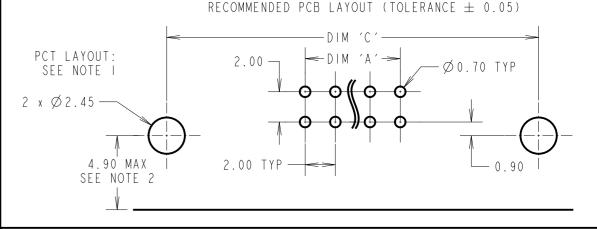
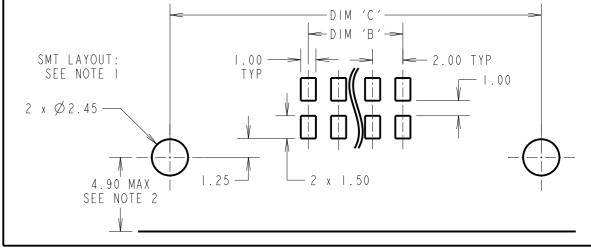
Customer Information Sheet

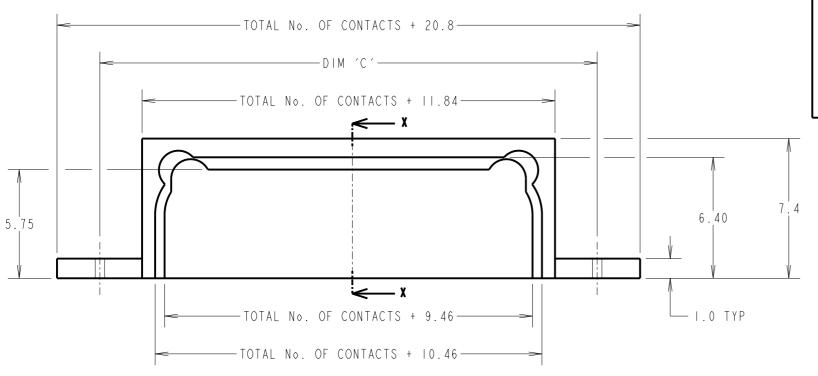


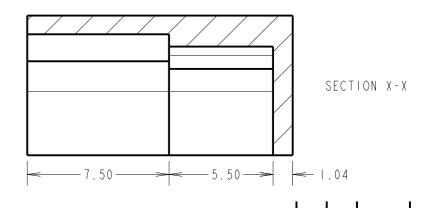


THIRD ANGLE PROJECTION

NOT TO SCALE







ORDER CODE: M80-904XX02

EVEN NUMBERS ONLY

TOTAL No. OF CONTACTS -

APPROVED: R.ALEXANDER M.RUDKIN

08.02.22

DATE

ALL DIMENSIONS IN mm

R.ALEXANDER ORAWN:

CUSTOMER REF.:

ASSEMBLY DRG:

SPECIFICATIONS:

DRAWING No.: M80-904XX02

MATERIAL = ALUMINIUM ALLOY FINISH = ELECTROLESS NICKEL

ENVIRONMENTAL:

TEMPERATURE RANGE = -55°C TO +125°C

DIAMETER RECOMMENDED. BOLT FROM ABOVE.

I. ALL PCB LAYOUTS DRAWN WITH MATING FACE BELOW PINS/PADS. LAYOUTS ONLY FOR

BACKSHELL MOUNTING, FOR CONNECTOR PCB LAYOUT SEE COMPONENT DRAWING.

2. MAXIMUM DISTANCE FROM EDGE OF BOARD WHEN PAIRING WITH SHIELDED CABLE. 3. MOUNTING HARDWARE NOT PROVIDED, M2 FIXINGS WITH 4.5mm MAX BOLT HEAD

DIMENSION	CALCULATION
DIM 'A'	TOTAL No. OF CONTACTS - 2
DIM 'B'	TOTAL No. OF CONTACTS - 2
DIM 'C'	TOTAL No. OF CONTACTS + 16.3

www.harwin.com

technical@harwin.com

THIS DRAWING AND ANY
INFORMATION OR DESCRIPTIVE
MATTER SET OUT HEREON ARE
CONFIDENTIAL AND COPYRIGHT
PROPERTY OF THE HARWIN
GROUP AND MUST NOT BE
DISCLOSED, LOANED, COPIED
OR USED FOR MANUFACTURING,
TENDERING OR FOR ANY
OTHER PURPOSE WITHOUT

X. = ±1mm X.X = ±0.50mm $X.XX = \pm 0.20$ mn X.XXX = ±0.01mn ANGLES = $\pm 5^{\circ}$ OTHER PURPOSE WITHOUT THEIR WRITTEN PERMISSION UNLESS STATED

TOLERANCES

MATERIAL: SEE ABOVE FINISH:

SEE ABOVE

DATAMATE J-TEK MALE HORIZONTAL SMT BOARD MOUNT BACKSHELL

DRAWING NUMBER:

M80-904XX02