

#### HiTemp ETX Series Thermoelectric Cooler


The ETX8-28-F2-5252-TA-RT-W6 high temperature, high-performance thermoelectric cooler uses Laird Thermal Systems' enhanced thermoelectric module construction preventing performance degrading diffusion, which is common in standard grade thermoelectric coolers operating in high temperature environments exceeding 80 °C. It has a maximum Qc of 190.5 Watts when  $\Delta T=0$  and a maximum  $\Delta T$  of 83.2 °C at Qc = 0.

#### **Features**

- High-temperature operation
- Reliable solid-state
- No sound or vibrationEnvironmentally-friendly
- RoHS-compliant

#### **Applications**

- Peltier Cooling for Refrigerated Centrifuges
- Peltier Cooling for Machine Vision
- Thermoelectric Cooling for CMOS Sensors
- Cooling Solutions for Autonomous Systems
- Peltier Cooling for Digital Light ProcessorsHeating and Cooling for Liquid Chromatography Systems
- Thermoelectric Cooling for Security Cameras



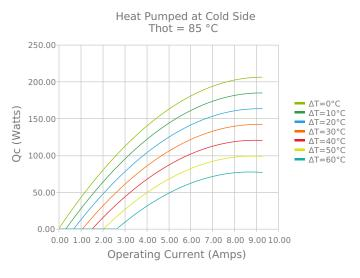
CERAMIC MATERIAL: Al₂O₃ SOLDER CONSTRUCTION: 232°C, SbSn

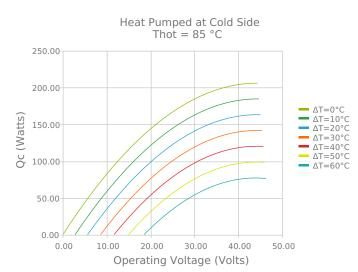
INCHES [ MM ]

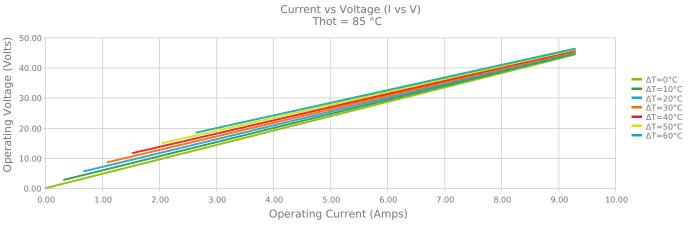
Note: Allow 0.020 in [0.5 mm] around perimeter of the thermoelectric cooler and lead wire attachment to accommodate sealant

#### **ELECTRICAL AND THERMAL PERFORMANCE**

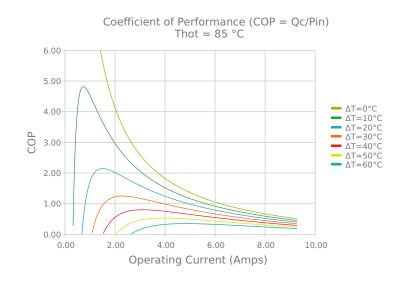
For maximum performance, be sure to orient the CONTROL side of the TEC against the application to be managed and the HEATSINK side against the heat sink or other heat rejection method. The CONTROL side is always opposite the side with lead attachments. Lead attachment is a passive heat loss and less impactful if located on the side that attaches to the heat exchanger.

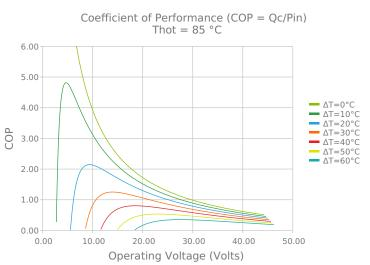


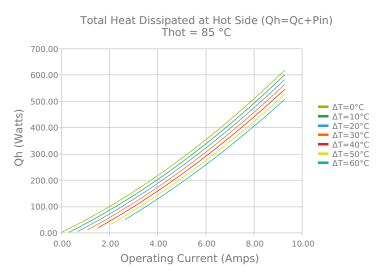


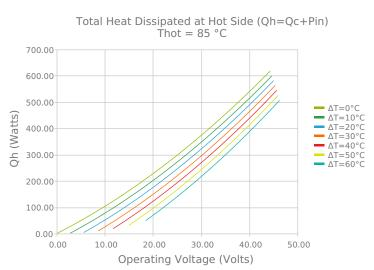


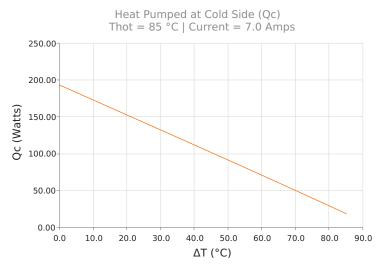


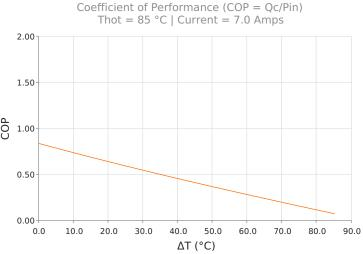














## **SPECIFICATIONS\***

**Hot Side Temperature** 

 $Qcmax (\Delta T = 0)$ 

 $\Delta T max (Qc = 0)$ 

Imax (I @ \Darmax)

Vmax (V @  $\Delta$ Tmax)

**Module Resistance** 

**Max Operating Temperature** 

Weight

50.0 °C	85.0 °C	110.0 °C
190.5 Watts	206.0 Watts	212.5 Watts
83.2°C	95.3°C	102.0°C
8.6 Amps	8.3 Amps	8.1 Amps
37.6 Volts	43.3 Volts	47.1 Volts
4.09 Ohms	4.77 Ohms	5.22 Ohms
150 °C		
52.0 gram(s)		

# **FINISHING OPTIONS**

Suffix	Thickness	Flatness / Parallelism	<b>Hot Face</b>	Cold Face	<b>Lead Length</b>
TA 3.810 ±0.025 mm 0.150 ± 0.0010 in		0.025 mm / 0.025 mm 0.001 in / 0.001 in	Lapped	Lapped	152.4 mm 6.00 in

## **SEALING OPTIONS**

Suffix	Sealant	Color	<b>Temp Range</b>	Description
RT	RTV	Translucent or White	-60 to 204°C	Non-corrosive, silicone adhesive

# **NOTES**

- 1. Max operating temperature: 150°C
- 2. Do not exceed Imax or Vmax when operating module
- 3. Reference assembly guidelines for recommended installation

Any information furnished by Laird and its agents, whether in specifications, data sheets, product catalogues or otherwise, is believed to be (but is not warranted as being) accurate and reliable, is provided for information only and does not form part of any contract with Laird. All specifications are subject to change without notice. Laird assumes no responsibility and disclaims all liability for losses or damages resulting from use of or reliance on this information. All Laird products are sold subject to the Laird Terms and Conditions of sale (including Laird's limited warranty) in effect from time to time, a copy of which will be furnished upon request.

© Copyright 2019-2022 Laird Thermal Systems, Inc. All rights reserved. Laird ™, the Laird Ring Logo, and Laird Thermal Systems ™ are trademarks or registered trademarks of Laird Limited or its subsidiaries.

Revision: 00 Date: 06-01-2022 Print Date: 06-13-2022

<sup>\*</sup> Specifications reflect thermoelectric coefficients updated March 2020