

### 28 mm Miniature Speaker - 8 Ohm Part No:

SPKM.28.8.A

#### **Description:**

28mm Miniature Speaker - 8 Ohm 500mW RMS Compact design for integration in a wide range of products

#### **Features:**

8 Ohm Impedance Rated Input Power 1W RMS Max Input Power 1.5W peak Dimensions: Ø28 x 4mm Connector: Wire Lead RoHS & Reach Compliant

#### www.taoglas.com



1.	Introduction	
2.	Specifications	4
3.	Speaker Measurement Conditions	6
4.	Speaker Characteristics	7
5.	Mechanical Drawing	8
6.	Packaging	9
	Changelog	10

Taoglas makes no warranties based on the accuracy or completeness of the contents of this document and reserves the make changes to specifications and product descriptions at any time without notice. Taoglas reserves all rights to this rd the information contained herein. Reproduction, use or disclosure to third parties without express permission is strictly prohibited.

Copyright © Taoglas Ltd.





### 1. Introduction



Featuring a compact design, enabling ease of integration in a wide range of electronics products, including IoT devices, with high levels of long-term reliability and best in class performance Taoglas products are known for.

Our 28 mm Miniature Speaker offers a frequency response of 100 Hz - 10 kHz and high sensitivity, with 8 Ohm impedance and power handling of 1 W RMS and 1.5 W peak. Proven performance in demanding applications where the accurate reproduction of voice communications is required. Taoglas added miniature speakers to our product portfolio to provide both reliable connectivity and high-quality audio solutions from one trusted company.

Please contact your regional Taoglas customer support team for more information or installation guidelines.

The table below shows a guide to help select the best speaker for your application based on size requirements:

Part Number	Dimensions
SPKM.10.8.A	Ø10 x 3.5 mm
SPKM.15.8.A	Ø15 x 3.7 mm
SPKM.17.8.A	Ø17 x 4.4 mm
SPKM.20.8.A	Ø20 x 4.3 mm
SPKM.23.8.A	Ø23 x 6 mm
SPKM.28.8.A	Ø28 x 5.1 mm
SPKM.2030.8.A	30 x 20 x 5.1 mm
SPKM.2413.8.A	24 x 13 x 8.7 mm
SPKM.289.8.A	28 x 9 x 3.8 mm
SPKM.50.8.A	Ø50 x 8.3 mm



## Specifications

Electroacoustic			
Sound Pressure Level	93 dB SPL (±3) @ 1000 Hz (0 dB SPL = 20 $\mu Pa)$ Measuring Condition: 0.5 W (Sine wave) @ 0.1 m measured with baffle		
Impedance	$8\Omega(\pm 15\%)$ @ 2 kHz with 1 V input signal and without baffle in place		
Frequency Response	100 Hz- 10 kHz		
Resonant Frequency	580 Hz (±30 %) Typical frequency @ 1 V		
Nominal Input Power	1 Watt		
Maximum Input Power	1.5 Watts		
Distortion	Less than 10% @ 1KHz, with input levels up to 2 V RMS		
Mechanical			
Height	5.1 mm		
Diameter	28 mm		
Connector	Wire leads - AWG#32 (UL1571)		
Material	PEI diaphragm with Neodymium Magnet, (without enclosure)		
Environmental			
Temperature Range	-40°C to 80°C		
Humidity	Non-condensing up to 95% Relative Humidity @ up to 65°C		



Reliability Testing			
High Temperature Test	High Temp	+80°C (±2°C)	
night temperature test	Duration	96 Hours	
<del>.</del>	Low Temp	-40°C (±2°C)	
Low Temperature Test	Duration	96 Hours	
	High Temp	+75°C (±2°C)	
	Low Temp	-40°C (±2°C)	
Heat Shock Test	Changeover time	<30 Seconds	
	Duration	1 Hour	
	Cycle	100 cycles	
	Temp	+40°C (±2°C)	
Humidity Test	Relative humidity	90 - 95 %	
	Duration	96 Hours	
	Temp	-40°C to +75°C	
Temperature Cycle Test	Duration	45 minutes	
Temperature Cycle Test	Temperature gradient	1°C to 3°C / minute	
	Cycle	25 cycles	
	Mounted with dummy set mass	10 g	
Drop Test	Height	1 m	
	Cycle	6 cycles	
Load Test	White noise (EIA filter) for 96 hours @ 0.5 W (2 V) input power		
LUdu Test	White noise (EIA filter) for 96 hours @ 0.5 W (2.5 V) input power		

\* SPL (Sound Pressure Level) as specified did not deviate more than ±3 dB from initial value, with no significant damage after testing.



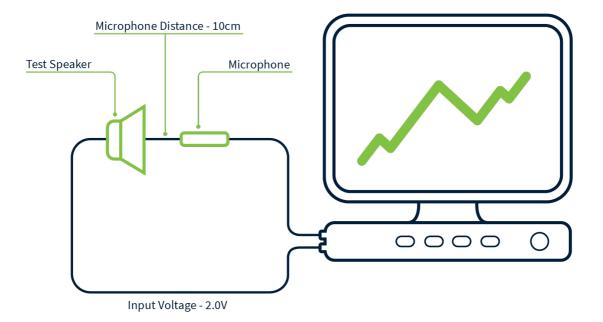


### Speaker Mesurement Conditions




Standard Test Fixture Conditions		
Input Power	0.5W(2V)	
Mode	TSR	
Potentiometer Range	50 dB	
Sweep Time	0.5 seconds	

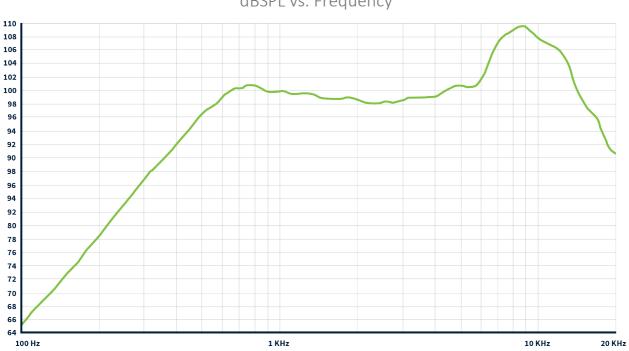
### 3.2 Measurement Fixture Diagram





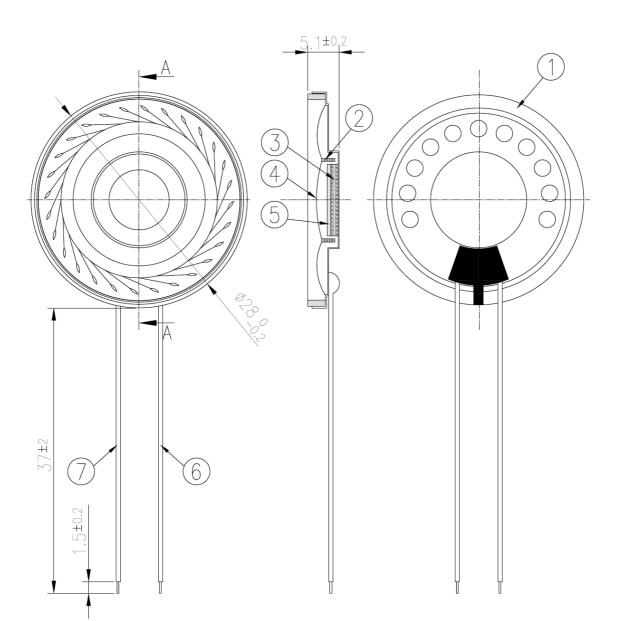






dBSPL vs. Frequency





	Name	Material	Finish	QTY
1	ø28mm Frame	Fe	Zinc Plated—Blue White	1
2	10.25mm 8Ω Voice coil	Cu	Natural	1
3	ø9.5x1.3mm Magnet	Nd-Fe-B	Zinc Plated	1
4	26.8x50 $\mu$ Diaphragm	PET	Natural	1
5	Gasket	T=1mm(Fe)	Zinc Plated—Blue White	1
6	UL1571 32AWG Lead wire	PVC	Black	1
7	UL1571 32AWG Lead wire	PVC	Red	1

5.



### 6. Packaging

1 pcs SPKM.28.8.A per Blister Dimensions – 95 x 42 x 14mm

200 pcs SPKM.28.8.A per EPE Tray 6 Trays SPKM.28.8.A per Carton 7 pcs SPKM.28.8.A per Layer Board

95mm 330mm

1200 pcs SPKM.28.8.A per Carton

Dimensions – 560 x 450 x 330mm

560mm



Changelog for the datasheet

SPE-22-8-006-A – SPKM.28.8.A		
Revision: D		
Date:	18-11-2022	
Changes:	Mechanical Drawings Updated to Rev D02	
Changes Made by:	Carlos Gomes	

#### **Previous Revisions**

Revision: A		Revision: B	
Date:	18-02-2022	Date:	17-05-2022
Changes:		Changes:	Sound Pressure Level Updated
Changes Made by:	Jack Conroy	Changes Made by:	Paul Doyle

Revision: C		
Date:	12-08-2022	
Changes:	Cover updated Introduction updated Specifications updated Reliability test updated Specifications updated	
Changes Made by:	Carlos Gomes	



# www.taoglas.com