



50 mm Miniature Speaker – 8 Ohm

Part No: SPKM.50.8.A

Description:

50mm Miniature Speaker - 8 Ohm 500mW RMS

Compact design for integration in a wide range of products

Features:

8 Ohm Impedance

Rated Input Power 500mW RMS

Max Input Power 800mW peak

High Sensitivity

Dimensions: Ø50 x 8mm

Connector: Wire Lead

RoHS & Reach Compliant



1.	Introduction	3
2.	Specifications	4
3.	Speaker Measurement Conditions	6
4.	Speaker Characteristics	7
5.	Mechanical Drawing	8
6.	Packaging	9
	Changelog	10

Taoglas makes no warranties based on the accuracy or completeness of the contents of this document and reserves the right to make changes to specifications and product descriptions at any time without notice. Taoglas reserves all rights to this document and the information contained herein. Reproduction, use or disclosure to third parties without express permission is strictly prohibited.

Copyright © Taoglas Ltd.











1. Introduction



Featuring a compact design, enabling ease of integration in a wide range of electronics products, including IoT devices, with high levels of long-term reliability and best in class performance Taoglas products are known for.

Our 50 mm Miniature Speaker offers a frequency response of 100 Hz - 10 kHz and high sensitivity, with 8 Ohm impedance and power handling of 0.5W RMS and 0.8W peak. They provide proven performance in demanding applications such as security alarm systems and IoT devices where the accurate reproduction of voice communications is required. Taoglas added miniature speakers to our product portfolio to provide both reliable connectivity and high-quality audio solutions from one trusted company.

Please contact your regional Taoglas customer support team for more information or installation guidelines.

The table below shows a guide to help select the best speaker for your application based on size requirements:

Part Number	Dimensions
SPKM.10.8.A	Ø10 x 3.5 mm
SPKM.15.8.A	Ø15 x 3.7 mm
SPKM.17.8.A	Ø17 x 4.4 mm
SPKM.20.8.A	Ø20 x 4.3 mm
SPKM.23.8.A	Ø23 x 6 mm
SPKM.28.8.A	Ø28 x 5.1 mm
SPKM.2030.8.A	30 x 20 x 5.1 mm
SPKM.2413.8.A	24 x 13 x 8.7 mm
SPKM.289.8.A	28 x 9 x 3.8 mm
SPKM.50.8.A	Ø50 x 8.3 mm



2. Specifications

Electroacoustic			
Sound Pressure Level	94 dB SPL (± 3 dB) @ 1000Hz (0 dB SPL = 20 μ Pa) Measuring Condition: 0.5W (Sine wave) @ 0.1 m with baffle		
Impedance	8Ω (±15%) @ 2 kHz with 1 V input signal and without baffle in place		
Frequency Response	100 Hz – 10 kHz		
Resonant Frequency	400 Hz (±20 %) Typical frequency @ 1 V		
Nominal Input Power	500 milliwatts		
Maximum Input Power	800 milliwatts		
Distortion	Less than 10% @ 1KHz, with input levels up to 2 V RMS		
	Mechanical		
Height	8 mm		
Diameter	50 mm		
Weight	0.022 Kg		
Connector	Wire leads - AWG#32 (UL1571)		
Material	PEI diaphragm with Neodymium Magnet, (without enclosure)		
Environmental			
Temperature Range	-40°C to 80°C		
Humidity	Non-condensing up to 95% Relative Humidity @ up to 65°C		



Reliability Testing			
High Temperature Test	High Temp	+80°C (±2°C)	
	Duration	96 Hours	
Low Temperature Test	Low Temp	-40°C (±2°C)	
Low remperature rest	Duration	96 Hours	
	High Temp	+75°C (±2°C)	
	Low Temp	-40°C (±2°C)	
Heat Shock Test	Changeover time	<30 Seconds	
	Duration	1 Hour	
	Cycle	100 cycles	
	Temp	+40°C (±2°C)	
Humidity Test	Relative humidity	90 - 95 %	
	Duration	96 Hours	
	Temp	-40°C to +75°C	
Temperature Cycle Test	Duration	45 minutes	
remperature cycle rest	Temperature gradient	1°C to 3°C / minute	
	Cycle	25 cycles	
	Mounted with dummy set mass	10 g	
Drop Test	Height	1 m	
	Cycle	6 cycles	
Load Test	White noise (EIA filter) for 96 h	White noise (EIA filter) for 96 hours @ 0.5 W (2 V) input power	
Lodu Test	White noise (EIA filter) for 1 minute @ 0.8 W (2.5 V) input power		

^{*} SPL (Sound Pressure Level) as specified did not deviate more than ±3 dB from initial value, with no significant damage after testing.

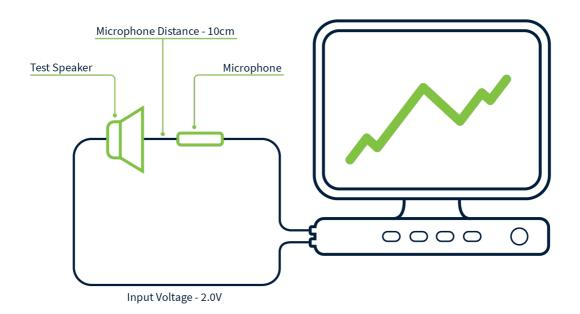


3. Speaker Mesurement Conditions

3.1 Conditions

Standard Test Fixture Conditions		
Input Power	0.5 Watts (2 V)	
Mode	TSR	
Potentiometer Range	50 dB	
Sweep Time	0.5 seconds	

3.2 Measurement Fixture Diagram



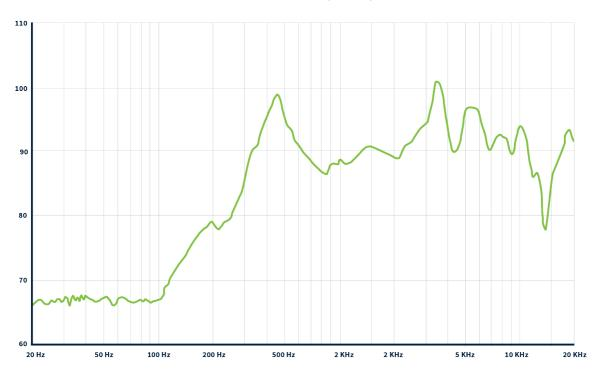


4. Speaker Characteristics

4.1

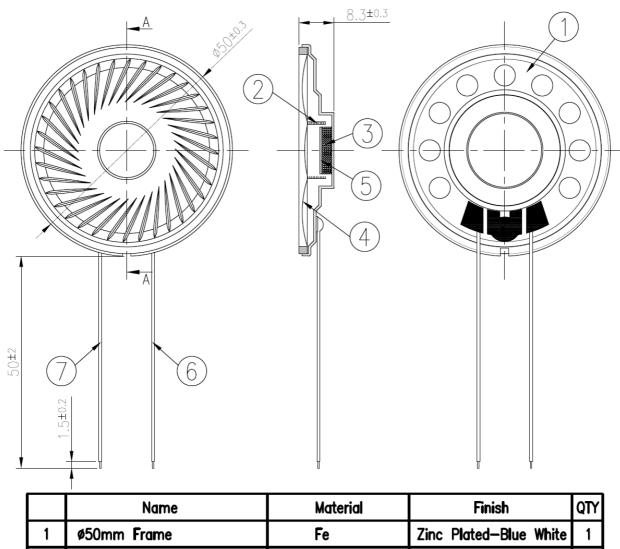
SPL

dBSPL vs. Frequency





5. Mechanical Drawing (Units: mm)



	Name	Material	Finish	QTY
1	ø50mm Frame	Fe	Zinc Plated—Blue White	1
2	8Ω Voice coil	Cu	Natural	1
3	ø12.5x1.0mm Magnet	Nd-Fe-B	Zinc Plated	1
4	48.4x75 μ Diaphragm	PET	Natural	1
5	Gasket	T=1mm(Fe)	Zinc Plated—Blue White	1
6	UL1571 30AWG Lead wire	PVC	Black	1
7	UL1571 30AWG Lead wire	PVC	Red	1

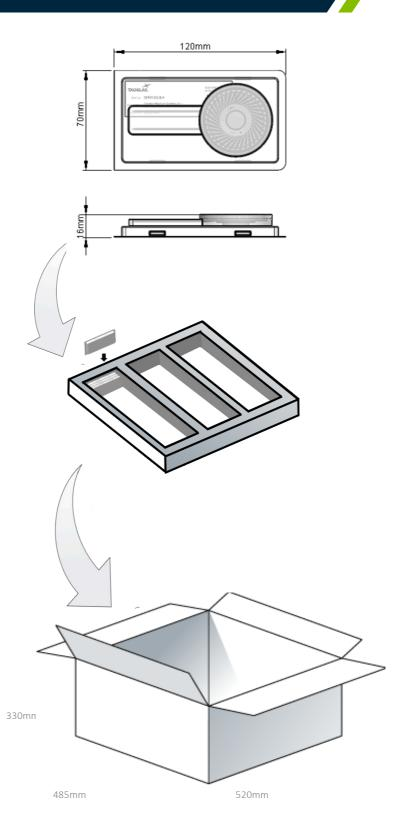


6. Packaging

1 pcs SPKM.50.8.A per Blister Dimensions – 120 x 70 x 16mm

135 pcs SPKM.50.8.A per EPE Tray 4 Trays SPKM.50.8.A per Carton 5 pcs SPKM.50.8.A per Layer Board

540 pcs SPKM.50.8.A per Carton Dimensions – 520 x 485 x 330mm





10

Changelog for the datasheet

SPE-22-8-001 - SPKM.50.8.A

Revision: D		
Date:	18-11-2022	
Changes:	Mechanical Drawings Updated to Rev D02	
Changes Made by:	Carlos Gomes	

Previous Revisions

Revision: A		
Date:	28-02-2022	
Changes:	Initial release.	
Changes Made by:	Jack Conroy	

Revision: B		
Date:	17-05-2022	
Changes:	Sound Pressure Level Updated	
Changes Made by:	Paul Doyle	

Revision: C		
Date:	12-08-2022	
Changes:	Cover updated Introduction updated Specifications updated Reliability test updated	
Changes Made by:	Carlos Gomes	



www.taoglas.com