



RJ45 ICM 10/100 Base-T Short Body

Part No: TMJ0026ABNL

Description:

RJ45 connector with integrated magnetics 10/100Base-T Single Port Tab-DOWN with right angle THT mount and LEDs

Features:

EMI Finger Auto Transformer Short Body RoHS & REACH Compliar

www.taoglas.com



1.	Introduction	3
2.	Specifications	4
3.	Mechanical	5
4.	Electrical	6
5.	Packaging & Storage	7
	Changelog	8

Taoglas makes no warranties based on the accuracy or completeness of the contents of this document and reserves the right to make changes to specifications and product descriptions at any time without notice. Taoglas reserves all rights to this document and the information contained herein. Reproduction, use or disclosure to third parties without express permission is strictly prohibited.





1. Introduction



Featuring a popular footprint and compatible package to industry RJ45 Integrated Connectors standards, the Taoglas TMJ0026ABNL is an RJ45 Integrated Connector 10/100Base-T Single Port Tab Down with EMI Finger, its shielded short body design offers extra space, and with a schematic that enables Auto Transformer feature that will provide better EMI performance.

Typical Applications Include:

- Industrial Automation
- Hubs
- Routers
- Switches
- Wireless Access Points

Taoglas Magnetics offer an extensive product line of RJ45 Integrated Connectors designed for commercial and industrial grade applications, supporting 10/100 Base-T (Atmos100 Series) and 1G Base-T (Atmos1000 series). These surface mount or through-hole components provide reliable performance and maintain signal integrity that meets IEEE 802.3 standards, and they are UL certified. The Power over Ethernet options are also available including PoE, PoE+ and PoE++.

The majority of Taoglas RJ45 ICMs are manufactured with fully automated winding, assembly & testing to ensure consistent performance, quality and reliability while ensuring cost competitiveness for its customers. These products are fully compliant with the REACH and RoHS directive, and compatible with all major PHY vendors.

For customized products or support with integration, contact your regional Taoglas customer support team for further information.



2. Specifications

El	ectrical Performance @2	5°C
Inductance OCL	350μH MIN @ 10	0KHz 0.1V 8mA DC Bias
Turns Ratio (±2%)	TX=1CT: 1CT	RX=1CT: 1CT
Insertion Loss	1-100 M	Hz: -1.0dBMax
	1-10) MHz: -20
	10-3	0 MHz: -16
Return Loss (dB Min)	30-6	0 MHz: -14
	60-8	0 MHz: -12
	80-10	00 MHz: -10
Cross talk (dB Min)	1-10	0 MHz: -35
Common Mode Rejection (dB Min)	1-10	0 MHz: -35
Hi-Pot	15	500Vrms

Environmental Specifications

Operating Temperature

0°C TO +70°C

Material Specifications		
Housing	Thermoplastic PBT+30%G. F UL94V-0	
Contact	Phosphor Bronze C5210R-EH	
	Thickness = 0.35mm	
	Gold	
Contact Plating	Thickness = 6μ " min.	
Pins	Brass C2680R-H	
	Thickness = 0.35mm	
Shield	Stainless Steel SUS 201-1-1/2H	
	Thickness = 0.2mm	

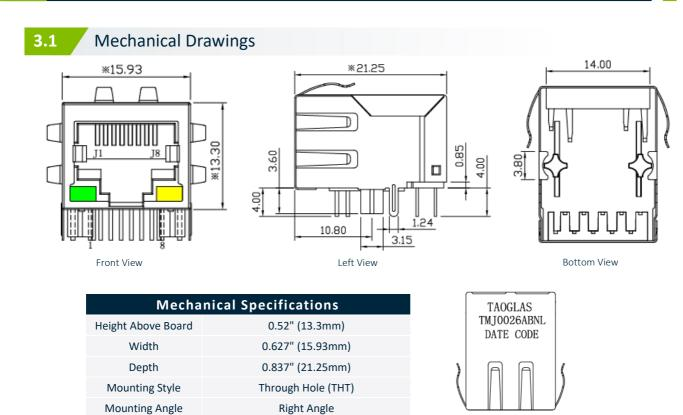
Compliance
UL recognized - FILE NO. E528697
RoHS Compliant

Storage requi	rements
Humidity	Storage Temperature
MSL - 1	-40°C TO +85°C



Mechanical

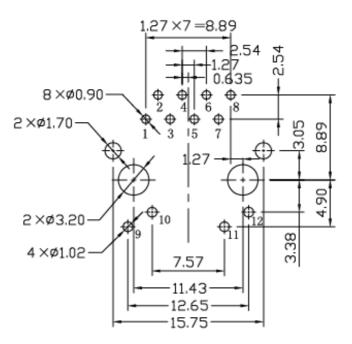
3.



Dimensions are in millimeters with the following tolerances: $X.XX = \pm 0.25$

PCB Layout

3.2



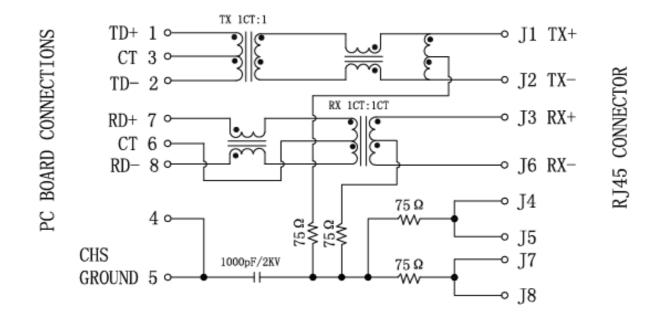
Top View

Suggested PCB Layout (Top View) Dimensions are in millimeters with the following tolerances: X.XX = ± 0.10



Electrical

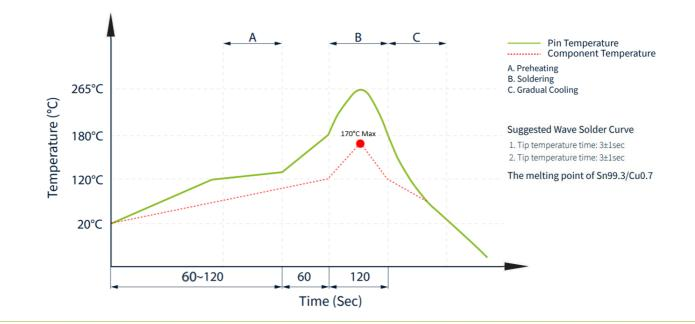
Electrical Drawings



	LED Electrica	I Specification		GREEN	YELLOW
Standard LED	Wavelength (nm)	V _F (I _F =20mA)	I _R (V _R =5v)	9 0É	12 O-Ó-
Green	565	1.8~2.6v	10 µA Max	10 0	11 0
Yellow	585	1.8~2.6v	10 µA Max	LEFT LED	RIGHT LED



Profile of Wave Solder



4.1





5.1 SPQ

50 pcs/tray

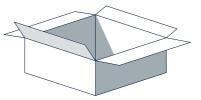
Tray dimension: 283*146*24 mm

Tray Weight: 347g

1CTN = 24 trays = 1200 pcs

Carton dimensions: 320*300*310 mm

Carton Weight: 9kg



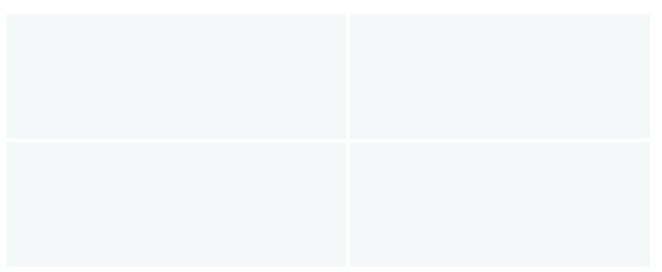


Changelog

Changelog for the datasheet SPE-22-8-054 – TMJ0026ABNL

Revision: A (Original First Release)	
Date:	2022-11-08
Notes:	
Author:	Javier Vasena

Previous Revisions







www.taoglas.com