



RJ45 ICM 10/100 Base-T

Part No:

TMJ1011BBNL

Description:

RJ45 connector with integrated magnetics 10/100Base-Single Port Tab-UP with right angle THT mount and LEDs

Features:

AutoMDIX

RoHS & REACH Compliant



1.	Introduction	3
2.	Specifications	4
3.	Mechanical	5
4.	Electrical	6
5.	Packaging & Storage	7
	Changelog	8

Taoglas makes no warranties based on the accuracy or completeness of the contents of this document and reserves the right to make changes to specifications and product descriptions at any time without notice. Taoglas reserves all rights to this document and the information contained herein. Reproduction, use or disclosure to third parties without express permission is strictly prohibited.













1. Introduction



Featuring a popular footprint and compatible package to industry RJ45 Integrated Connectors standards, the Taoglas TMJ1011BBNL is an RJ45 Integrated Connector 10/100Base-T Single Port Tab Up with shielded body and with a schematic that enables AutoMDIX feature.

Typical Applications Include:

- Industrial Automation
- Hubs
- Routers
- Switches
- Wireless Access Points

Taoglas Magnetics offer an extensive product line of RJ45 Integrated Connectors designed for commercial and industrial grade applications, supporting 10/100 Base-T (Atmos100 Series) and 1G Base-T (Atmos1000 series). These surface mount or through-hole components provide reliable performance and maintain signal integrity that meets IEEE 802.3 standards, and they are UL certified. The Power over Ethernet options are also available including PoE, PoE+ and PoE++.

The majority of Taoglas RJ45 ICMs are manufactured with fully automated winding, assembly & testing to ensure consistent performance, quality and reliability while ensuring cost competitiveness for its customers. These products are fully compliant with the REACH and RoHS directive, and compatible with all major PHY vendors.

For customized products or support with integration, contact your regional Taoglas customer support team for further information.

SPE-22-8-077-A www.taoglas.com



2. Specifications

Electrical Performance @25°C			
Inductance OCL	350μH MIN @ 100KHz 0.1V 8mA DC Bias		
Turns Ratio (±3%)	TX=1CT: 1CT	RX=1CT: 1CT	
Insertion Loss	-1.0dB MAX	@ 1-65Mhz	
Return Loss	-20dB MIN @ 1-10Mhz		
	-16dB MIN @ 10-30Mhz		
	-12dB MIN @ 30-60Mhz		
	-10dB MIN @ 60-100Mhz		
Cross talk	-40dB MIN @ 1-30Mhz		
	-35dB MIN @ 30-60Mhz		
	-30dB MIN @	9 60-100Mhz	
Common Mode Rejection	-30dB MIN @ 1-50Mhz		
	-20dB MIN @ 50-100Mhz		
Hi-Pot	1500	Vrms	

Environmental Specifications		
Operating Temperature	0°C TO +70°C	

Material Specifications		
Housing	Thermoplastic PBT+30%G. F UL94V-0	
Contact	Phosphor Bronze C5210R-EH Thickness = 0.35mm	
	Gold	
Contact Plating	Thickness = 6μ" min.	
Pins	Brass C2680R-H Thickness = 0.35mm	
Shield	Stainless Steel SUS 201-1-1/2H Thickness = 0.2mm	

Compliance		
UL recognized - FILE NO. E528697		
RoHS Compliant		

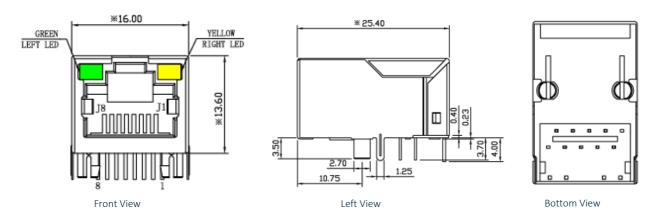
Storage requirements			
Humidity	Storage Temperature		
MSL - 1	-40°C TO +85°C		

SPE-22-8-077-A www.taoglas.com



Mechanical

Mechanical Drawings



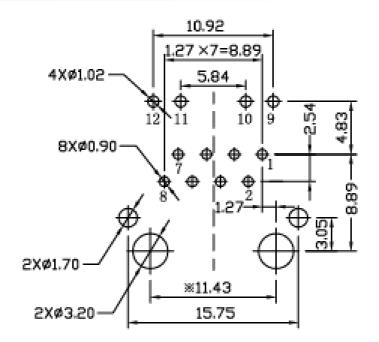
Mechanical Specifications		
Height Above Board	0.535" (13.6mm)	
Width	0.635" (16.15mm)	
Depth	1" (25.4mm)	
Mounting Style	Through Hole (THT)	
Mounting Angle	Right Angle	



Dimensions are in millimeters with the following tolerances: X.XX = ± 0.25

PCB Layout

3.2



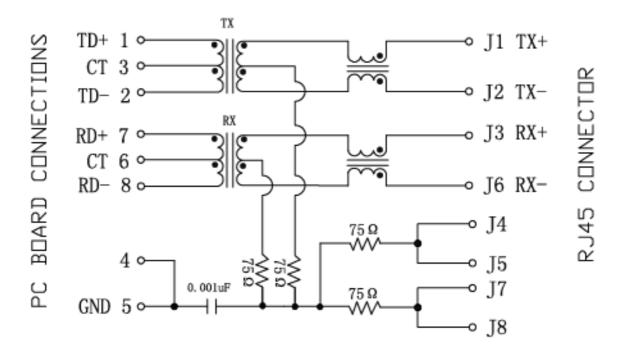
Suggested PCB Layout (Top View) Dimensions are in millimeters with the following tolerances: $X.XX = \pm 0.10$

www.taoglas.com SPE-22-8-077-A



4. Electrical

4.1 Electrical Drawings

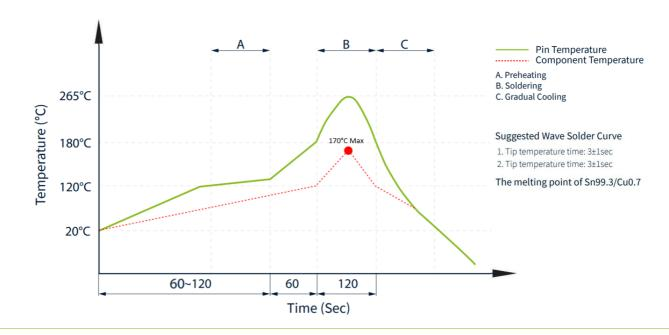


LED Electrical Specification			
Standard LED	Wavelength (nm)	V_F (I_F =20mA)	$I_R (V_R=5v)$
Green	565	1.8~2.6v	10 μA Max
Yellow	585	1.8~2.6v	10 μA Max





4.2 Profile of Wave Solder






5. Packaging and Storage

5.1 SPQ

50 pcs/tray

Tray dimension: 283*146*26 mm

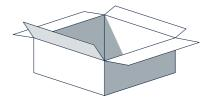
Tray Weight: 397g



1 CTN = 20 trays = 1000 pcs

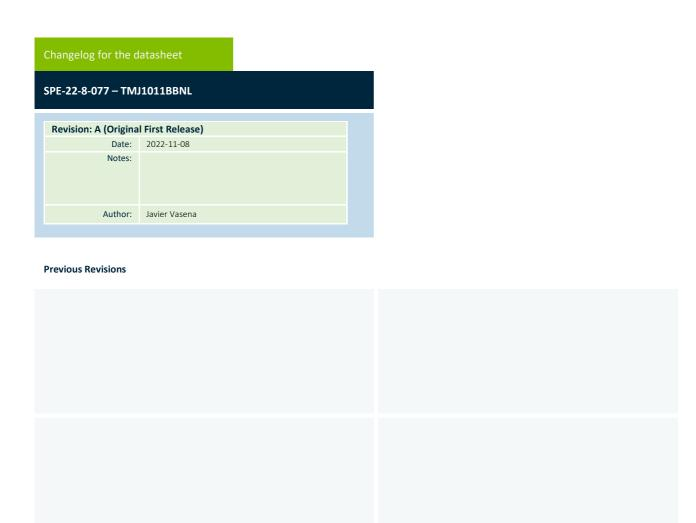
Carton dimensions: 320*300*301 mm

Carton Weight: 9kg





Changelog



SPE-22-8-077-A www.taoglas.com





www.taoglas.com

