



### RJ45 ICM 1G Base-T Short Body

Part No: TMJG0820GENL

#### **Description:**

RJ45 connector with integrated magnetics 1G Base-T Single Port Tab-DOWN with right angle THT mount and LEDs

#### Features:

EMI Finger AutoMDIX Short Body

RoHS & REACH Compliant



1.	Introduction	3
2.	Specifications	4
3.	Mechanical	5
4.	Electrical	6
5.	Packaging & Storage	7
	Changelog	8

Taoglas makes no warranties based on the accuracy or completeness of the contents of this document and reserves the right to make changes to specifications and product descriptions at any time without notice. Taoglas reserves all rights to this document and the information contained herein. Reproduction, use or disclosure to third parties without express permission is strictly prohibited.





### 1. Introduction



Featuring a popular footprint and compatible package to industry RJ45 Integrated Connectors standards, the Taoglas TMJG0820GENL is an RJ45 Integrated Connector 1G Base-T Single Port Tab Down with EMI Finger, its shielded short body design offers extra space, and with a schematic that enables AutoMDIX feature.

Typical Applications Include:

- Industrial Automation
- Hubs
- Routers
- Switches
- Wireless Access Points

Taoglas Magnetics offer an extensive product line of RJ45 Integrated Connectors designed for commercial and industrial grade applications, supporting 10/100 Base-T (Atmos100 Series) and 1G Base-T (Atmos1000 series). These surface mount or through-hole components provide reliable performance and maintain signal integrity that meets IEEE 802.3 standards, and they are UL certified. The Power over Ethernet options are also available including PoE, PoE+ and PoE++.

The majority of Taoglas RJ45 ICMs are manufactured with fully automated winding, assembly & testing to ensure consistent performance, quality and reliability while ensuring cost competitiveness for its customers. These products are fully compliant with the REACH and RoHS directive, and compatible with all major PHY vendors.

For customized products or support with integration, contact your regional Taoglas customer support team for further information.



## 2. Specifications

Electrical Performance @25°C			
Inductance OCL	350μH MIN @ 100KHz 0.1V 8mA DC Bias		
Turns Ratio (±2%)	TX=1CT: 1CT RX=1CT: 1CT		
Insertion Loss	-1.0dB MAX @ 1-65Mhz		
Return Loss	-20dB MIN @ 1-10Mhz		
	-16dB MIN @ 10-30Mhz		
	-12dB MIN @ 30-60Mhz		
	-10dB MIN @ 60-100Mhz		
Cross talk	-40dB MIN @ 1-30Mhz		
	-35dB MIN @ 20-60Mhz		
	-30dB MIN @ 60-100Mhz		
Common Mode Rejection	-30dB MIN @ 1-50Mhz		
	-20dB MIN @ 50-150Mhz		
Hi-Pot	1500Vrms		

Forces			
Insertion force with the latch depressed	22 N max		
Removal force with the latch depressed	44 N max		
Locking force of plug latch	50 N min.@60+/-5sec.		

### Environmental Specifications

**Operating Temperature** 

0°C TO +70°C

Material Specifications			
Housing	Thermoplastic PBT+30%G. F UL94V-0		
Contact	Phosphor Bronze C5210R-EH Thickness = 0.35mm		
	Gold		
Contact Plating	Thickness = $6\mu$ " min in contact area		
Pins	Brass C2680R-H Thickness = 0.35mm		
Shield	Stainless Steel SUS 201-1-1/2H Thickness = 0.2mm		

### Compliance

UL recognized - FILE NO. E528697

**RoHS** Compliant

Storage requirements		
Humidity	Storage Temperature	
MSL - 1	-40°C TO +85°C	

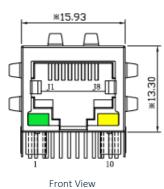


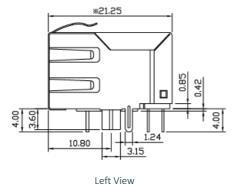
### Mechanical

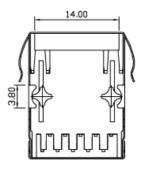
3.

3.1

### Mechanical Drawings







Bottom View

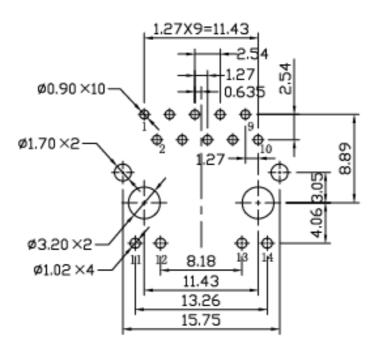
Mechanical Specifications			
Height Above Board	0.52" (13.3mm)		
Width	0.627" (15.93mm)		
Depth	0.837" (21.25mm)		
Mounting Style	Through Hole (THT)		
Mounting Angle	Right Angle		



Dimensions are in millimeters with the following tolerances: X.XX =  $\pm 0.25$ 

PCB Layout

3.2

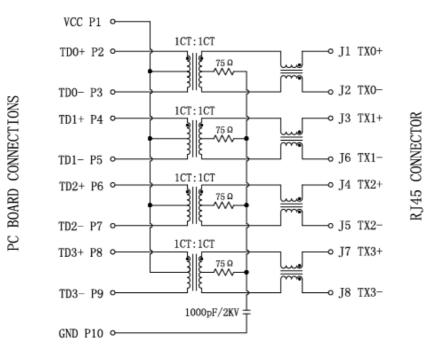


Suggested PCB Layout (Top View) Dimensions are in millimeters with the following tolerances: X.XX =  $\pm 0.10$ 



### Electrical

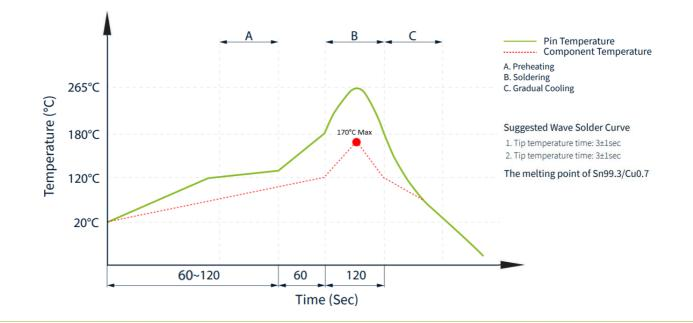




LED Electrical Specification			GREEN	YELLOW	
Standard LED	Wavelength (nm)	V <sub>F</sub> (I <sub>F</sub> =20mA)	$I_R (V_R=5v)$	110	13 <b>0−− □ −</b>
Green	565	1.8~2.6v	10 µA Max	12 0	14 0
Yellow	585	1.8~2.6v	10 µA Max	LEFT LED	RIGHT LE



Profile of Wave Solder



4.1

4.



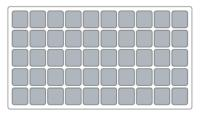


SPQ 5.1

#### 50 pcs/tray

Tray dimension: 299\*163\*23 mm

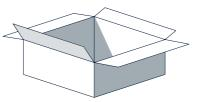
Tray Weight: 349g



1 CTN = 24 trays = 1200 pcs

Carton dimensions: 320\*300\*301mm

Carton Weight: 9kg

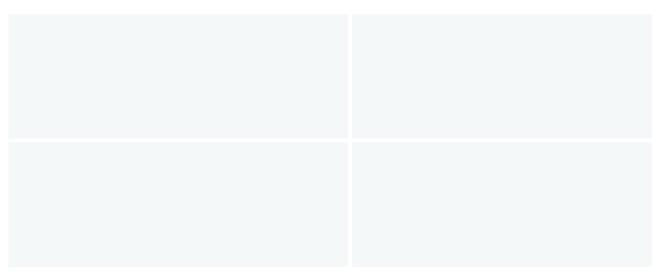




# Changelog

Changelog for the d			
SPE-22-8-049 – TMJ0820GENL			
Revision: A (Origina	l First Release)		
Date:	2022-11-08		
Notes:			
Author:	Javier Vasena		

#### **Previous Revisions**







# www.taoglas.com