



RJ45 ICM 1G Base-T Quad Ports

Part No:

TMJG46945AENL

Description:

Quad Ports Tab-DOWN with right angle THT mount and LEDs

Features:

EMI Fingers

Industrial grade

AutoMDIX

Short Body

RoHS & REACH Compliant



1.	Introduction	3
2.	Specifications	4
3.	Mechanical	5
4.	Electrical	6
5.	Packaging & Storage	7
	Changelog	8

Taoglas makes no warranties based on the accuracy or completeness of the contents of this document and reserves the right to make changes to specifications and product descriptions at any time without notice. Taoglas reserves all rights to this document and the information contained herein. Reproduction, use or disclosure to third parties without express permission is strictly prohibited.













1. Introduction



Featuring a popular footprint and compatible package to industry RJ45 Integrated Connectors standards, the Taoglas TMJG46945AENL is an RJ45 Integrated Connector 1G Base-T Quad Ports Tab Down with EMI Finger, its shielded short body design offers extra space, and with a schematic that enables AutoMDIX feature.

Typical Applications Include:

- Industrial Automation
- Hubs
- Routers
- Switches
- Wireless Access Points

Taoglas Magnetics offer an extensive product line of RJ45 Integrated Connectors designed for commercial and industrial grade applications, supporting 10/100 Base-T (Atmos100 Series) and 1G Base-T (Atmos1000 series). These surface mount or through-hole components provide reliable performance and maintain signal integrity that meets IEEE 802.3 standards, and they are UL certified. The Power over Ethernet options are also available including PoE, PoE+ and PoE++.

The majority of Taoglas RJ45 ICMs are manufactured with fully automated winding, assembly & testing to ensure consistent performance, quality and reliability while ensuring cost competitiveness for its customers. These products are fully compliant with the REACH and RoHS directive, and compatible with all major PHY vendors.

For customized products or support with integration, contact your regional Taoglas customer support team for further information.



2. Specifications

Electrical Performance @25°C			
Inductance OCL	350μH MIN @ 100KHz 0.1V 8mA DC Bias		
Turns Ratio (±5%)	TX=1CT: 1CT	RX=1CT: 1CT	
Insertion Loss	-1.0dB MAX @ 1-100Mhz		
	-1.2dB MAX @ 100-125Mhz		
Return Loss	-16dB MIN @ 1-40Mhz		
	-12dB MIN @ 40-60Mhz		
	-10dB MIN @ 60-80Mhz		
	-8dB MIN @ 80-100Mhz		
Cross talk	-30dB MIN @ 1-30Mhz		
Common Mode Rejection	-30dB MIN @ 1-100Mhz		
Hi-Pot	1500Vrms		

Environmental Specifications			
Operating Temperature	-40°C TO +85°C		

Material Specifications			
Housing	Thermoplastic PBT+30%G. F UL94V-0		
Contact	Phosphor Bronze C5210R-EH Thickness = 0.35mm		
	Gold		
Contact Plating	Thickness = 6μ" min.		
Pins	Brass C2680R-H Thickness = 0.35mm		
Shield	Stainless Steel SUS 201-1-1/2H Thickness = 0.2mm		

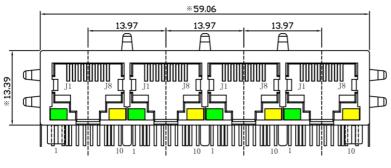
Compliance		
UL recognized - FILE NO. E528697		
RoHS Compliant		

Storage requirements			
Humidity	Storage Temperature		
MSL - 1	-40°C TO +85°C		

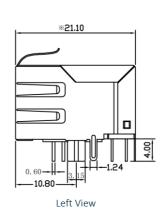


3. Mechanical

3.1 Mechanical Drawings



Front View

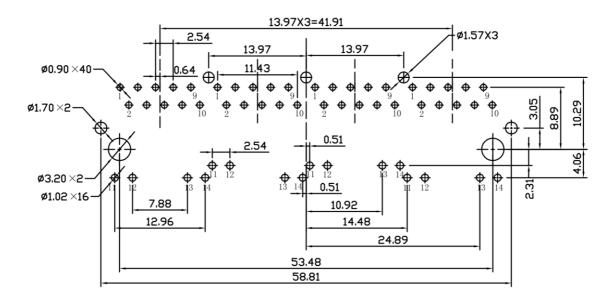


Mechanical Specifications			
Height Above Board	0.527" (13.39mm)		
Width	1.213" (30.8mm)		
Depth	0.838" (21.3mm)		
Mounting Style	Through Hole (THT)		
Mounting Angle	Right Angle		

Dimensions are in millimeters with the following tolerances: $X.XX = \pm 0.25$



3.2 PCB Layout

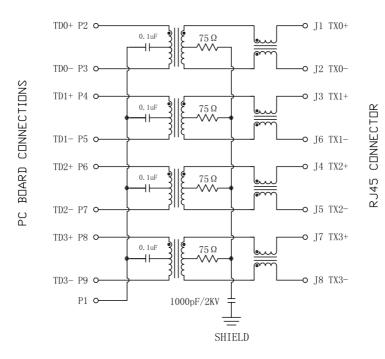


 $\label{eq:Suggested} Suggested\ PCB\ Layout\ (Top\ View)$ Dimensions are in millimeters with the following tolerances: X.XX = ± 0.10



4. Electrical

4.1 Electrical Drawings

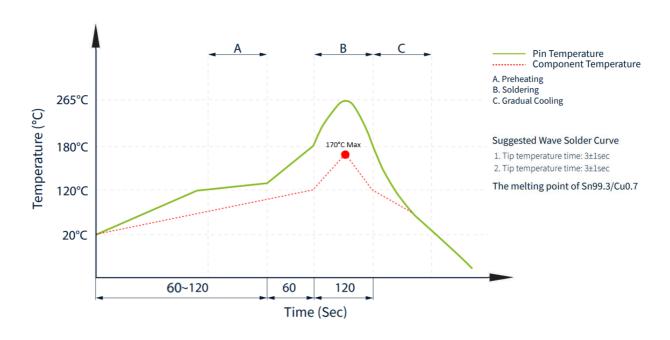


LED Electrical Specification			
Standard LED	Wavelength (nm)	V_F (I_F =20mA)	$I_R (V_R=5v)$
Green	565	1.8~2.6v	10 μA Max
Yellow	585	1.8~2.6v	10 μA Max





4.2 Profile of Wave Solder






5. Packaging and Storage

5.1 SPQ

20 pcs/tray

Tray dimension: 290*176*28mm

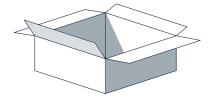
Tray Weight: 429g



1 CTN = 20 trays = 400 pcs

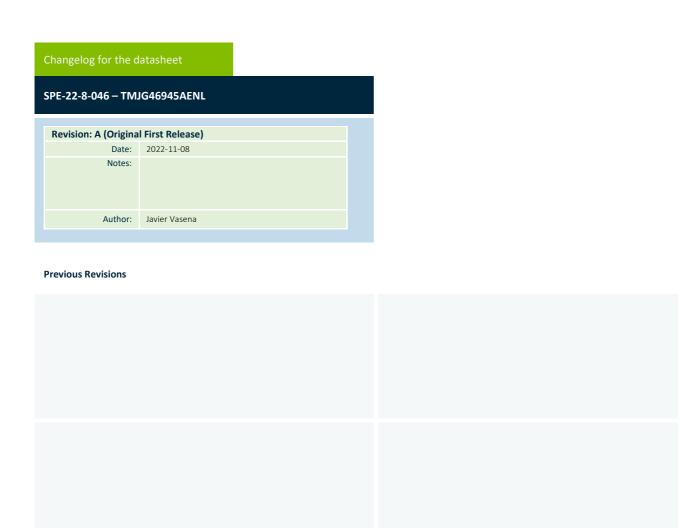
Carton dimensions: 370*300*300 mm

Carton Weight: 10kg





Changelog







www.taoglas.com

