Features

- 1:1 input range Efficiency up to 82%
 - 1kVDC/1s or 2kVDC/1s isolation option
 - Wide operating temperature range from -40°C to +100°C at full load
 - UL60950-1 and IEC/EN60950-1 certified
 - 1W SMD package

Unregulated Converters

Description

The R1S/E series is an unregulated DC/DC converter in fully encapsulated open Frame package style. This series has been designed to offer exceptionally high efficiency at low loads and an extended operating temperature range. Uses include battery powered supplies, green energy applications and general isolating/converting DC power where board space and high efficiency is a premium.

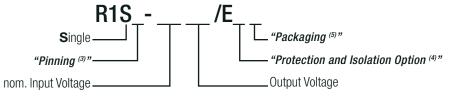
Selection Guide					
Part Number	nom. Input Voltage [VDC]	Output Voltage [VDC]	Output Current [mA]	Efficiency typ. ⁽¹⁾ [%]	max. Capacitive Load ⁽²⁾ [μF]
R1S (3)-3.305/E (4,5)	3.3	5	200	81	2200
R1S (3)-0505/E (4,5)	5	5	200	81	2200
R1S (3)-1205/E (4,5)	12	5	200	82	2200
R1S (3)-2405/E (4,5)	24	5	200	80	2200

Notes:

Note1: Efficiency is tested at nominal input and full load at +25°C ambient

Note2: Max Cap Load is tested at nominal input and full resistive load and is defined as the capacitive load that will allow start up in under 1s without damage to the converter

Model Numbering



RECO DC/DC Converter

R1S/E

1 Watt **SMD** Single Output











UL60950-1 certified CAN/CSA-C22.2 No. 60950-1-07 certified IEC/EN60950-1 certified EN55032 compliant

Notes:

Note3: without marking denotes 5 pins out of 8 fitted (includes /H option)

with marking "8" denotes 8 pins out of 8 fitted (/H option not available)

Note4: standard part is without continuous short circuit protection add suffix "/P" for continuous short circuit protection

add suffix "/H" for 2kVDC/1s isolation (not available for R1S8)

or add suffix "/HP" for 2kVDC/1s isolation and continuous short circuit protection

Note5: add suffix "-R" for tape and reel packaging (compatible with all other suffixes)

Ordering Examples:

R1S8-3.305/E = Single Output, 8 pins out of 8 fitted, 3.3Vin, 5Vout

R1S-3.305/EH = Single Output, 5 pins out of 8 fitted, 3.3Vin, 5Vout with 2kVDC/1s isolation

= Single Output, 8 pins out of 8 fitted, 5Vin, 5Vout with continuous short circuit protection R1S8-0505/FP

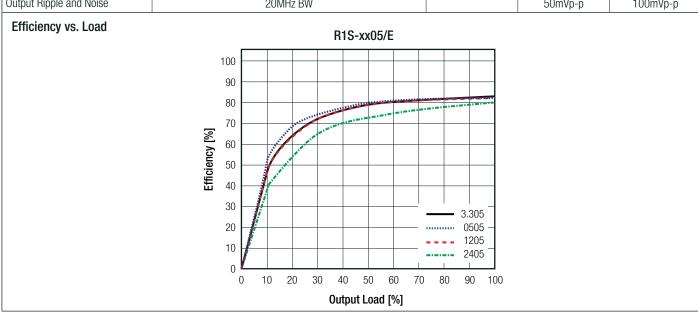
R1S-0505/EHP-R = Single Output, 8 pins out of 8 fitted, 5Vin, 5Vout with 2kVDC/1s isolation, continuous short circuit protection and tape and reel packaging



Series

Specifications (measured @ Ta= 25°C, nom. Vin, full load and after warm-up unless otherwise stated)

BASIC CHARACTERISTICS				
Parameter	Condition	Min.	Тур.	Max.
Input Voltage Range			±10%	
Minimum Load (5)		0%		
Internal Operating Frequency		20kHz		90kHz
Output Ripple and Noise	20MHz BW		50mVp-p	100mVp-p

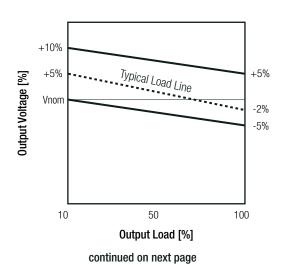


REGULATIONS			
Parameter	Condition	Value	
Output Accuracy		±5.0% max.	
Line Regulation	low line to high line, full load	±1.2% typ.	
Load Regulation	10% to 100% load	15.0% max.	

Notes:

Note5: Operation below 10% load will not harm the converter, but specifications may not be met

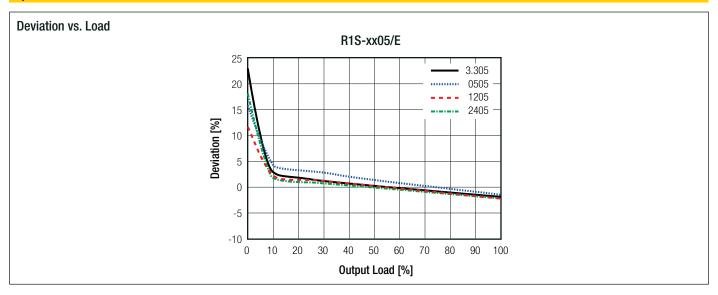
Tolerance Envelope





Series

Specifications (measured @ Ta= 25°C, nom. Vin, full load and after warm-up unless otherwise stated)



Туре			Value
below 100mΩ	without suffix with suffix "/P"		1 second continuous
I/D to 0/D	without suffix	tested for 1 second rated for 1 minute	1kVDC 500VAC/60Hz
1/P to 0/P	with suffix "/H"	tested for 1 second rated for 1 minute	2kVDC 1kVAC/60Hz
			10GΩ min.
			75pF max.
			functional
	below 100mΩ	below 100mΩ with with I/P to O/P without suffix	below 100mΩ without suffix with suffix "/P" with suffix "/P" tested for 1 second rated for 1 minute with suffix "/H" tested for 1 second

Notes:

Note7: For repeat Hi-Pot testing, reduce the time and/or the test voltage

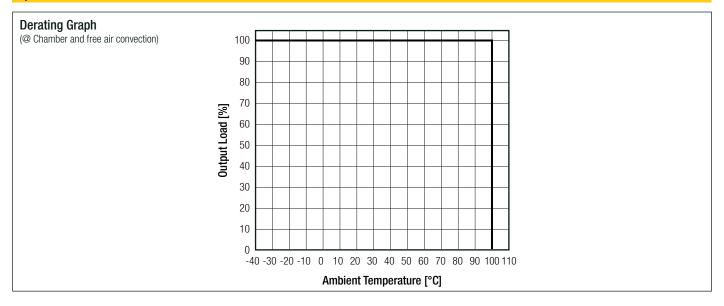
Note8: Refer to local safety regulations if input over-current protection is also required. Recommended fuse: slow blow type

ENVIRONMENTAL				
Parameter	Condition		Value	
Operating Temperature Range	full load @ free air convection, refer to "Del	full load @ free air convection, refer to "Derating Graph" -40°C to +10		
Operating Altitude			2000m	
Operating Humidity	non-condensing	non-condensing		
Pollution Degree			PD2	
MTBF	according to MIL-HDBK-217F, G.B.	+25°C	3459 x 10 ³ hours	
INTO	according to MIL-HDBK-2171, d.b.	+100°C	756 x 10 ³ hours	
continued on next page				



Series

Specifications (measured @ Ta= 25°C, nom. Vin, full load and after warm-up unless otherwise stated)



SAFETY AND CERTIFICATIONS				
Certificate Type (Safety)	Report / File Number	Standard		
Information Technology Equipment, General Requirements for Safety	E358085-A2-UL	UL60950-1, 2nd Edition:2007		
Information feelinology Equipment, deficial nequirements for Safety	L330003-A2-0L	CAN/CSA C22.2 No. 60950-1-07, 2nd Edition:2007		
Information Technology Equipment, General Requirements for Safety	LVD1605077-08	IEC60950-1:2005, 2nd Edition + A2:2013		
Information rechnology Equipment, deficial nequirements for Safety		EN60950-1:2006 + A2:2013		
Medical electrical equipment Part 1: General requirements for basic	WD-SE-R-180674-A0	EN60601-1:2006 + A12:2014		
safety and essential performance	WD-3L-N-180074-A0	IEC60601-1:2005 + A1:2012, 3rd Edition		
EAC	RU-AT.49.09571	TP TC 004/2011		
RoHS2		RoHS-2011/65/EU + AM-2015/863		

DIMENSION AND PHYSICAL CHARACTERISTICS				
Parameter	Туре	Value		
Material	case	non-conductive black plastic, (UL94 V-0)		
Dimension (LxWxH)		12.75 x 10.7 x 6.7mm		
Weight		1.0g typ.		
continued on next page				



Tolerance:

 $xx.xx = \pm 0.25$ mm

Series

Specifications (measured @ Ta= 25°C, nom. Vin, full load and after warm-up unless otherwise stated)

Dimension Drawing (mm) 5 Pin Single SMD Package /H option is available in these pin package RECOM embossed logo **Pinning Information** Pin# Single -Vin 12.75 2 +Vin 4 -Vout 5 +Vout 8 NC 3x2.54=7.628.50 11.10 NC = No Connection **Recommended Footprint Details** Tolerance: $xx.xx = \pm 0.25mm$ 8 **Bottom View Top View** 1 2 - 🔲 - - - - - 🔲 2.54 1.20, 8 Pin Single SMD Package /H option is not available in these pin package RECOM embossed logo **Pinning Information** Pin# Single -Vin 12.75 10.7 2 +Vin 3 NC 4 -Vout 5 +Vout 3x2.54=7.62 8.50 6 NC 11.10 7 NC **Recommended Footprint Details** 8 NC 8 7 6 5 NC = No Connection

PACKAGING INFORMATION				
Packaging Dimension (LxWxH)	tube	530.0 x 17.0 x 14.0mm		
Packaging Dimension (LXWXII)	tape and reel (carton)	355.0 x 342.0 x 36.0mm		
Packaging Quantity	tube	40pcs		
	tape and reel	500pcs		
Tape Width		24.0mm		
Storage Temperature Range		-55°C to +125°C		
Storage Humidity	non-condensing	95% RH max.		

1.20 | |

Top View

1 2 3 4

Bottom View

The product information and specifications may be subject to changes even without prior written notice. The product has been designed for various applications; its suitability lies in the responsibility of each customer. The products are not authorized for use in safety-critical applications without RECOM's explicit written consent. A safety-critical application is an application where a failure may reasonably be expected to endanger or cause loss of life, inflict bodily harm or damage property. The applicant shall indemnify and hold harmless RECOM, its affiliated companies and its representatives against any damage claims in connection with the unauthorized use of RECOM products in such safety-critical applications.