XLamp[®] CXA2520 LED



PRODUCT DESCRIPTION

The XLamp® CXA2520 LED array expands • Cree LED's family of high-flux, multi-die arrays, offering high performance in an easy-to-use platform. With XLamp LED lighting-class reliability, the CXA2520's uniform emitting surface enables both • directional and non-directional lighting applications and luminaire designs. • Available in 2-step, 3-step and 4-step color consistency, and featuring a 19-mm optical • source, the CXA2520 brings new levels of • flux and efficacy to this form factor.

The CX Family LED Design Guide provides

basic information on the requirements • to use the CXA2520 LED successfully in • luminaire designs. •

FEATURES

- Available in 4-step, 3-step and 2-step EasyWhite[®] bins at 2700 K, 3000 K, 3500 K, 4000 K & 5000 K CCT and 4-step EasyWhite bins at 5700 K & 6500 K CCT
- Available in ANSI white bins at 4000 K, 5000 K, 5700 K & 6500 K CCT
- Available in 70-, 80-, 90- and
 93-minimum CRI options
- Forward voltage option: 36-V class
- 85 °C binning and characterization
- Maximum drive current: 1250 mA
- 115° viewing angle, uniform chromaticity profile
- Top-side solder connections
- Thermocouple attach point
- NEMA SSL-3 2011 standard flux bins
- RoHS and REACh compliant
- UL[®] recognized component (E349212)

TABLE OF CONTENTS

Characteristics 2
Operating Limits2
Flux Characteristics, EasyWhite® Order
Codes and Bins 3
Flux Characteristics, ANSI White Order
Codes and Bins 6
Relative Spectral Power Distribution7
Electrical Characteristics7
Relative Luminous Flux 8
Typical Spatial Distribution9
Performance Groups - Brightness 9
Performance Groups - Chromaticity 10
EasyWhite [®] Bins Plotted on the 1931 CIE
Color Space 13
ANSI White Bins Plotted on the 1931 CIE
Color Space 13
Bin and Order Code Formats14
Mechanical Dimensions14
Thermal Design 15
Notes 16
Packaging17



© 2012-2021 Cree LED. The information in this document is subject to change without notice. Cree[®] and the Cree logo are registered trademarks, and the Cree LED logo is a trademark, of Wolfspeed, Inc. XLamp[®] and EasyWhite[®] are registered trademarks of Cree LED. UL[®] and the UL logo are registered trademarks of UL LLC.

CHARACTERISTICS

Characteristics	Unit	Minimum	Typical	Maximum
Viewing angle (FWHM)	degrees		115	
ESD withstand voltage (HBM per Mil-Std-883D)	V			8000
DC forward current	mA			1250*
Reverse current	mA			0.1
Forward voltage (@ 550 mA, 85 °C)	V		35	
Forward voltage (@ 550 mA, 25 °C)	V			42

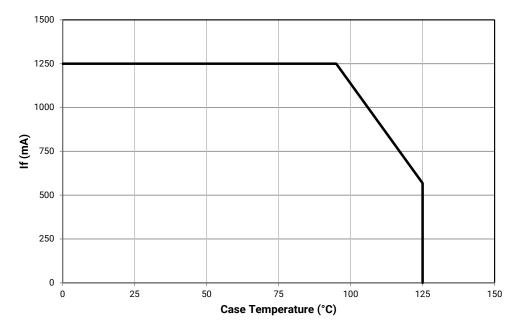
Refer to the Operating Limits section.

OPERATING LIMITS

*

The maximum current rating of the CXA2520 depends on the case temperature (Tc) when the LED has reached thermal equilibrium under steady-state operation. The graph shown below assumes that the system design employs good thermal management (thermal interface material and heat sink) and may vary when poor thermal management is employed. Please refer to the Mechanical Dimensions section on page 14 for the location of the Tc measurement point.

Another important factor in good thermal management is the temperature of the Light Emitting Surface (LES). Cree LED recommends a maximum LES temperature of 135 °C to ensure optimal LED lifetime. Please refer to the Thermal Design section on page 15 for more information on LES temperature measurement.



FLUX CHARACTERISTICS, EASYWHITE[®] ORDER CODES AND BINS ($I_F = 550 \text{ mA}, T_J = 85 \text{ °C}$)

The following table provides order codes for XLamp CXA2520 LEDs. For a complete description of the order code nomenclature, please see the Bin and Order Code Formats section (page 14).

Nominal	С	RI	Minin	num Lumino	ous Flux		2-Step		3-Step		4-Step
CCT	Min	Тур	Group	Flux (lm) @ 85 °C	Flux (lm) @ 25 °C*	Group	Order Code	Group	Order Code	Group	Order Code
			R2	2420	2741						CXA2520-0000- 000N00R265F
	70	75	R4	2600	2916					65F	CXA2520-0000- 000N00R465F
6500 K			S2	2780	3066						CXA2520-0000- 000N00S265F
0300 K			Q4	2260	2560						CXA2520-0000- 000N0HQ465F
	80		R2	2420	2741					65F	CXA2520-0000- 000N0HR265F
			R4	2600	2916						CXA2520-0000- 000N0HR465F
			R2	2420	2741						CXA2520-0000- 000N00R257F
	70		R4	2600	2916					57F	CXA2520-0000- 000N00R457F
5700 K			S2	2780	3066						CXA2520-0000- 000N00S257F
3700 K			Q4	2260	2560						CXA2520-0000- 000N0HQ457F
	80		R2	2420	2741					57F	CXA2520-0000- 000N0HR257F
			R4	2600	2916						CXA2520-0000- 000N0HR457F
	70 7		R2	2420	2741		CXA2520-0000- 000N00R250H				CXA2520-0000- 000N00R250F
		75	R4	2600	2916	50H	CXA2520-0000- 000N00R450H			50F	CXA2520-0000- 000N00R450F
			S2	2780	3066		CXA2520-0000- 000N00S250H				CXA2520-0000- 000N00S250F
			Q4	2260	2560		CXA2520-0000- 000N0HQ450H				CXA2520-0000- 000N0HQ450F
5000 K	80		R2	2420	2741	50H	CXA2520-0000- 000N0HR250H	50G	CXA2520-0000- 000N0HR250G	50F	CXA2520-0000- 000N0HR250F
			R4	2600	2916		CXA2520-0000- 000N0HR450H		CXA2520-0000- 000N0HR450G		CXA2520-0000- 000N0HR450F
			P4	1965	2226		CXA2520-0000- 000N0UP450H				CXA2520-0000- 000N0UP450F
	90	95	Q2	2100	2379	50H	CXA2520-0000- 000N0UQ250H	50G	CXA2520-0000- 000N0UQ250G	50F	CXA2520-0000- 000N0UQ250F
			Q4	2260	2560		CXA2520-0000- 000N0UQ450H		CXA2520-0000- 000N0UQ450G		CXA2520-0000- 000N0UQ450F

Notes

• Cree LED maintains a tolerance of ±7% on flux and power measurements, ±0.005 on chromaticity (CCx, CCy) measurements and a tolerance of ±2 on CRI measurements. See the Measurements section (page 16).

• CXA2520 LED order codes specify only a minimum flux bin and not a maximum. Cree LED may ship reels in flux bins higher than the minimum specified by the order code without advance notice. Shipments will always adhere to the chromaticity bin restrictions specified by the order code.

* Flux values @ 25 °C are calculated and for reference only.



Nominal	С	RI	Minim	num Lumino	ous Flux		2-Step		3-Step	4-Step		
CCT	Min	Тур	Group	Flux (lm) @ 85 °C	Flux (lm) @ 25 °C*	Group	Order Code	Group	Order Code	Group	Order Code	
			R2	2420	2741		CXA2520-0000- 000N00R240H				CXA2520-0000- 000N00R240F	
	70	75	R4	2600	2916	40H	CXA2520-0000- 000N00R440H			40F	CXA2520-0000- 000N00R440F	
			S2	2780	3066		CXA2520-0000- 000N00S240H				CXA2520-0000- 000N00S240F	
			Q4	2260	2560		CXA2520-0000- 000N0HQ440H				CXA2520-0000- 000N0HQ440F	
4000 K	80	80	R2	2420	2741	40H	CXA2520-0000- 000N0HR240H	40G	CXA2520-0000- 000N0HR240G	40F	CXA2520-0000- 000N0HR240F	
			R4	2600	2916		CXA2520-0000- 000N0HR440H		CXA2520-0000- 000N0HR440G		CXA2520-0000- 000N0HR440F	
			P2	1830	2073		CXA2520-0000- 000N0UP240H				CXA2520-0000- 000N0UP240F	
	90	0 95	P4	1965	2226	40H	CXA2520-0000- 000N0UP440H	40G	CXA2520-0000- 000N0UP440G	40F	CXA2520-0000- 000N0UP440F	
			Q2	2100	2379		CXA2520-0000- 000N0UQ240H		CXA2520-0000- 000N0UQ240G		CXA2520-0000- 000N0UQ240F	
		80		Q4 2260	2260	2560		CXA2520-0000- 000N00Q435H				CXA2520-0000- 000N00Q435F
	80		R2	2420	2741	35H	CXA2520-0000- 000N00R235H	35G	CXA2520-0000- 000N00R235G	35F	CXA2520-0000- 000N00R235F	
3500 K			R4	2600	2916		CXA2520-0000- 000N00R435H		CXA2520-0000- 000N00R435G		CXA2520-0000- 000N00R435F	
5500 K		93 95	N4	1710	1937		CXA2520-0000- 000N0YN435H				CXA2520-0000- 000N0YN435F	
	93		P2	1830	2073	35H	CXA2520-0000- 000N0YP235H	35G	CXA2520-0000- 000N0YP235G	35F	CXA2520-0000- 000N0YP235F	
			P4	1965	2226		CXA2520-0000- 000N0YP435H		CXA2520-0000- 000N0YP435G		CXA2520-0000- 000N0YP435F	

FLUX CHARACTERISTICS, EASYWHITE® ORDER CODES AND BINS (I_F = 550 mA, T_J = 85 °C) - CONTINUED

Notes

- Cree LED maintains a tolerance of ±7% on flux and power measurements, ±0.005 on chromaticity (CCx, CCy) measurements and a tolerance of ±2 on CRI measurements. See the Measurements section (page 16).
- CXA2520 LED order codes specify only a minimum flux bin and not a maximum. Cree LED may ship reels in flux bins higher than the minimum specified by the order code without advance notice. Shipments will always adhere to the chromaticity bin restrictions specified by the order code.
- * Flux values @ 25 °C are calculated and for reference only.



FLUX CHARACTERISTICS, EASYWHITE[®] ORDER CODES AND BINS ($I_F = 550 \text{ mA}, T_J = 85 \text{ °C}$) - CONTINUED

Nominal	С	RI	Minim	num Lumino	ous Flux		2-Step	3-Step		4-Step						
CCT	Min	Тур	Group	Flux (lm) @ 85 °C	Flux (lm) @ 25 °C*	Group	Order Code	Group	Order Code	Group	Order Code					
			Q2	2100	2379		CXA2520-0000- 000N00Q230H				CXA2520-0000- 000N00Q230F					
	80		Q4	2260	2535	30H	CXA2520-0000- 000N00Q430H	30G	CXA2520-0000- 000N00Q430G	30F	CXA2520-0000- 000N00Q430F					
			R2	2420	2741		CXA2520-0000- 000N00R230H		CXA2520-0000- 000N00R230G		CXA2520-0000- 000N00R230F					
			N2	1590	1801		CXA2520-0000- 000N0UN230H				CXA2520-0000- 000N0UN230F					
3000 K	90	95	N4	1710	1937	30H	CXA2520-0000- 000N0UN430H	30G	CXA2520-0000- 000N0UN430G	30F	CXA2520-0000- 000N0UN430F					
			P2	1830	2073		CXA2520-0000- 000N0UP230H		CXA2520-0000- 000N0UP230G		CXA2520-0000- 000N0UP230F					
								N2	1590	1801		CXA2520-0000- 000N0YN230H				CXA2520-0000- 000N0YN230F
	93	95	N4	1710	1937	30H	CXA2520-0000- 000N0YN430H	30G	CXA2520-0000- 000N0YN430G	30F	CXA2520-0000- 000N0YN430F					
			P2	1830	2073		CXA2520-0000- 000N0YP230H		CXA2520-0000- 000N0YP230G		CXA2520-0000- 000N0YP230F					
			Q2	2100	2379	27H	CXA2520-0000- 000N00Q227H	27G		27F	CXA2520-0000- 000N00Q227F					
	80		Q4	2260	2535		CXA2520-0000- 000N00Q427H		CXA2520-0000- 000N00Q427G		CXA2520-0000- 000N00Q427F					
			R2	2420	2741		CXA2520-0000- 000N00R227H		CXA2520-0000- 000N00R227G		CXA2520-0000- 000N00R227F					
			M4	1485	1682		CXA2520-0000- 000N0UM427H				CXA2520-0000- 000N0UM427F					
2700 K	90	95	N2	1590	1801	27H	CXA2520-0000- 000N0UN227H	27G	CXA2520-0000- 000N0UN227G	27F	CXA2520-0000- 000N0UN227F					
			N4	1710	1937		CXA2520-0000- 000N0UN427H		CXA2520-0000- 000N0UN427G		CXA2520-0000- 000N0UN427F					
			M4	1485	1682		CXA2520-0000- 000N0YM427H				CXA2520-0000- 000N0YM427F					
	93	95	N2	1590	1801	27H	CXA2520-0000- 000N0YN227H	27G	CXA2520-0000- 000N0YN227G	27F	CXA2520-0000- 000N0YN227F					
			N4	1710	1937		CXA2520-0000- 000N0YN427H		CXA2520-0000- 000N0YN427G		CXA2520-0000- 000N0YN427F					

Notes

- Cree LED maintains a tolerance of ±7% on flux and power measurements, ±0.005 on chromaticity (CCx, CCy) measurements and a tolerance of ±2 on CRI measurements. See the Measurements section (page 16).
- CXA2520 LED order codes specify only a minimum flux bin and not a maximum. Cree LED may ship reels in flux bins higher than the minimum specified by the order code without advance notice. Shipments will always adhere to the chromaticity bin restrictions specified by the order code.
- * Flux values @ 25 °C are calculated and for reference only.

FLUX CHARACTERISTICS, ANSI WHITE ORDER CODES AND BINS (I_F = 550 mA, T_J = 85 °C)

The following table provides order codes for XLamp CXA2520 LEDs. For a complete description of the order code nomenclature, please see the Bin and Order Code Formats section (page 14).

Nominal	C	RI	M	inimum Luminous	Flux				
CCT	Min	Тур	Group	Flux (lm) @ 85 °C	Flux (lm) @ 25 °C*	Chromaticity Regions	Order Code		
			R2	2420	2741		CXA2520-0000-000N00R20E1		
	70	75	R4	2600	2916	1A0, 1B0, 1C0, 1D0, 65F	CXA2520-0000-000N00R40E1		
6500 K			S2	2780	3066		CXA2520-0000-000N00S20E1		
0300 K			Q4	2260	2560		CXA2520-0000-000N0HQ40E1		
	80		R2	2420	2741	1A0, 1B0, 1C0, 1D0, 65F	CXA2520-0000-000N0HR20E1		
			R4	2600	2916		CXA2520-0000-000N0HR40E1		
			R2	2420	2741		CXA2520-0000-000N00R20E2		
	70	75	R4	2600	2916	2A0, 2B0, 2C0, 2D0, 57F	CXA2520-0000-000N00R40E2		
5700 K			S2	2780	3066		CXA2520-0000-000N00S20E2		
5700 K			Q4	2260	2560		CXA2520-0000-000N0HQ40E2		
	80		R2	2420	2741	2A0, 2B0, 2C0, 2D0, 57F	CXA2520-0000-000N0HR20E2		
			R4	2600	2916		CXA2520-0000-000N0HR40E2		
			R2	2420	2741		CXA2520-0000-000N00R20E3		
	70	75	R4	2600	2916	3A0, 3B0, 3C0, 3D0, 50F	CXA2520-0000-000N00R40E3		
5000 K			S2	2780	3066		CXA2520-0000-000N00S20E3		
5000 K			Q4	2260	2560		CXA2520-0000-000N0HQ40E3		
	80		R2	2420	2741	3A0, 3B0, 3C0, 3D0, 50F	CXA2520-0000-000N0HR20E3		
			R4	2600	2916		CXA2520-0000-000N0HR40E3		
			R2	2420	2741		CXA2520-0000-000N00R20E5		
4000 K	70	۲0 <)0 К 70	75	R4	2600	2916	5A0, 5B0, 5C0, 5D0, 40F	CXA2520-0000-000N00R40E5
			S2	2780	3066		CXA2520-0000-000N00S20E5		

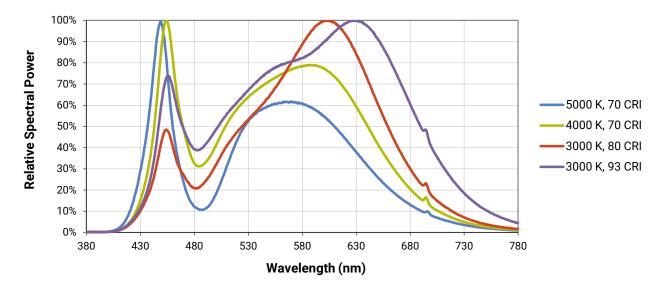
Notes

- Cree LED maintains a tolerance of ±7% on flux and power measurements, ±0.005 on chromaticity (CCx, CCy) measurements and a tolerance of ±2 on CRI measurements. See the Measurements section (page 16).
- CXA2520 LED order codes specify only a minimum flux bin and not a maximum. Cree LED may ship reels in flux bins higher than the minimum specified by the order code without advance notice. Shipments will always adhere to the chromaticity bin restrictions specified by the order code.
- * Flux values @ 25 °C are calculated and for reference only.





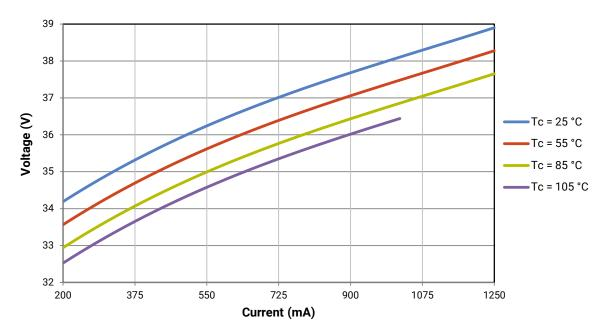
RELATIVE SPECTRAL POWER DISTRIBUTION



The following graph is the result of a series of pulsed measurements at 550 mA and T_J = 85 °C.

ELECTRICAL CHARACTERISTICS

The following graph is the result of a series of steady-state measurements.



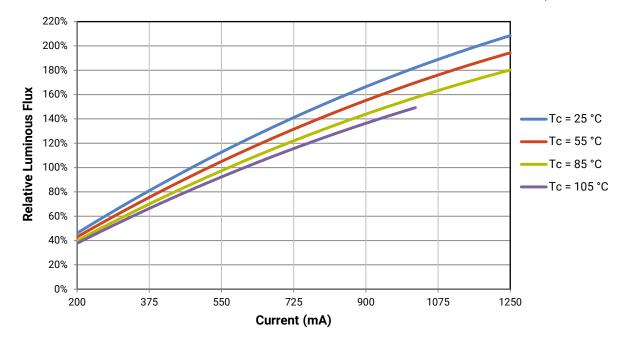


RELATIVE LUMINOUS FLUX

The relative luminous flux values provided below are the ratio of:

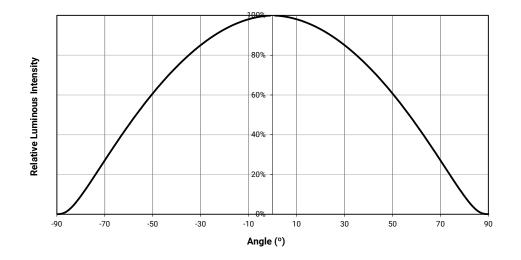
- · Measurements of CXA2520 at steady-state operation at the given conditions, divided by
- Flux measured during binning, which is a pulsed measurement at 550 mA at T_J = 85 °C.

For example, at steady-state operation of Tc = 25 °C, I_F = 725 mA, the relative luminous flux ratio is 140% in the chart below. A CXA2520 LED that measures 2100 lm during binning will deliver 3300 lm (2940 * 1.4) at steady-state operation of Tc = 25 °C, I_F = 725 mA.





TYPICAL SPATIAL DISTRIBUTION



PERFORMANCE GROUPS - BRIGHTNESS (I_F = 550 mA, T_J = 85 °C)

Group Code	Minimum Luminous Flux	Maximum Luminous Flux		
M4	1485	1590		
N2	1590	1710		
N4	1710	1830		
P2	1830	1965		
P4	1965	2100		
Q2	2100	2260		
Q4	2260	2420		
R2	2420	2600		
R4	2600	2780		
S2	2780	2990		
S4	2990	3200		

XLamp CXA2520 LEDs are tested for luminous flux and placed into one of the following bins.



PERFORMANCE GROUPS - CHROMATICITY (T_J = 85 °C)

XLamp CXA2520 LEDs are tested for chromaticity and placed into one of the regions defined by the following bounding coordinates.

EasyV	EasyWhite Color Temperatures – 2-Step								
Code	сст	x	у						
		0.3429	0.3507						
50H	5000 K	0.3434	0.3571						
500	3000 K	0.3475	0.3604						
		0.3469	0.3539						
		0.3784	0.3741						
40H	4000 K	0.3804	0.3818						
400	4000 K	4000 K 0.3867 0.385							
		0.3844	0.3778						
		0.4030	0.3857						
35H	2500 V	0.4061	0.3941						
300	3300 K	3500 K 0.4132 0.39							
		0.4099	0.3890						
		0.4291	0.3973						
30H	3000 K	0.4333	0.4062						
300	3000 K	0.4395	0.4084						
		0.4351	0.3994						
		0.4528	0.4046						
27H	2700 K	0.4578	0.4138						
2/П	2700 K	0.4638	0.4152						
		0.4586	0.4060						

	EasyWhite Color Temperatures – 3-Step Ellipse									
Bin Code C	сст	Center Point		Major Axis	Minor Axis	Rotation Angle				
		x	у	а	b	(°)				
50G	5000 K	0.3447	0.3553	0.00840	0.00312	65.0				
40G	4000 K	0.3818	0.3797	0.00939	0.00402	53.7				
35G	3500 K	0.4073	0.3917	0.00927	0.00414	54.0				
30G	3000 K	0.4338	0.4030	0.00834	0.00408	53.2				
27G	2700 K	0.4577	0.4099	0.00834	0.00420	48.5				



PERFORMANCE GROUPS - CHROMATICITY (T_J = 85 °C) - **CONTINUED**

EasyWhite Color Temperatures – 4-Step								
Code	сст	x	У					
		0.3097	0.3196					
65F		0.3079	0.3297					
036	0300 K	6500 K 0.3164 0						
		0.3176	0.3275					
		0.3253	0.3325					
57F	5700 K	0.3249	0.3439					
57F	5700 K	5700 K 0.3331 0.3514						
		0.3330	0.3393					
		0.3407	0.3459					
50F	5000 K	0.3415	0.3586					
301	3000 K	0.3654						
		0.3484	0.3521					
		0.3744	0.3685					
40F	4000 K	0.3782	0.3837					
40F	4000 K	0.3917						
		0.3863	0.3758					
		0.3981	0.3800					
35F	3500 K	0.4040	0.3966					
551	3300 K	0.4186	0.4037					
		0.4116	0.3865					
		0.4242	0.3919					
30F	3000 K	0.4322	0.4096					
30F	3000 K	0.4449	0.4141					
		0.4359	0.3960					
		0.4475	0.3994					
27F	2700 K	0.4573	0.4178					
2/Г	2700 K	0.4695	0.4207					
		0.4589	0.4021					

PERFORMANCE GROUPS - CHROMATICITY (T_J = 85 °C) - **CONTINUED**

	ANSI White Bins									
Code	сст	Bin Code	x	у						
			0.3048	0.3207						
		1A0	0.3130	0.3290						
		IAU	0.3144	0.3186						
			0.3068	0.3113						
		1B0	0.3028	0.3304						
			0.3115	0.3391						
			0.3130	0.3207 0.3290 0.3186 0.3113 0.3304						
0E1	6500 K		0.3048	0.3207						
UEI	0000 K		0.3115	0.3391						
		1C0	0.3205	0.3207 0.3290 0.3186 0.3304 0.3391 0.3290 0.3297 0.3391 0.3481 0.3373 0.3290 0.3290 0.3373						
		100	0.3213	0.3207 0.3290 0.3186 0.3304 0.3391 0.3290 0.3290 0.3391 0.3481 0.3373 0.3290 0.3290 0.3373						
			0.3130	0.3290						
			0.3130	0.3290						
		1D0	0.3213	0.3373						
		100	0.3221	0.3186 0.3113 0.3304 0.3290 0.3290 0.3290 0.3373 0.3290 0.3290 0.3290 0.3373						
			0.3144	0.3186						

0.3290					0.3290	0.3417
0.3373				2D0	0.3371	0.3490
0.3261					0.3366	0.3369
0.3186					0.3290	0.3300
	-					
			AN	SI White Bi	ns	
у		Code	сст	Bin Code	x	у
.3490					.3670	.3578
.3554				5A0	.3702	.3722
.3427					.3825	.3798
.3369			500	.3783	.3646	
.3616					.3702	.3722
.3687				5B0	.3736	.3874
.3554					.3869	.3958
.3490		0E5	4000 K		.3825	.3798
.3687		0E5	4000 K		.3825	.3798
.3760				5C0	.3869	.3958
.3620				000	.4006	.4044
.3554					.3950	.3875
.3554					.3783	.3646
.3620				5D0	.3825	.3798
.3487				500	.3950	.3875
.3427					.3898	.3716

ANSI White Bins

Code

2A0

2B0

2C0

0.3215

0.3290

0.3290

0.3222

0.3207

0.3290

0.3290

0.3215

0.3290

0.3376

0.3371

0.3290

0.3350

0.3417

0.3300

0.3243

0.3462

0.3538

0.3417

0.3350

0.3538

0.3616

0.3490

0.3417

сст

5700 K

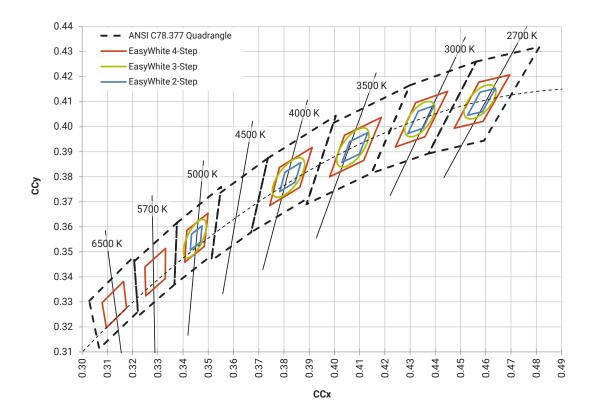
Code

0E2

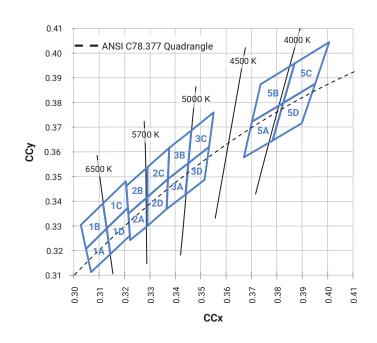
ANSI White Bins				
Code	сст	Bin Code	x	у
0E3	5000 K	3A0	.3371	.3490
			.3451	.3554
			.3440	.3427
			.3366	.3369
		3B0	.3376	.3616
			.3463	.3687
			.3451	.3554
			.3371	.3490
		3C0	.3463	.3687
			.3551	.3760
			.3533	.3620
			.3451	.3554
		3D0	.3451	.3554
			.3533	.3620
			.3515	.3487
			.3440	.3427



EASYWHITE® BINS PLOTTED ON THE 1931 CIE COLOR SPACE (T₁ = 85 °C)



ANSI WHITE BINS PLOTTED ON THE 1931 CIE COLOR SPACE (T, = 85 °C)

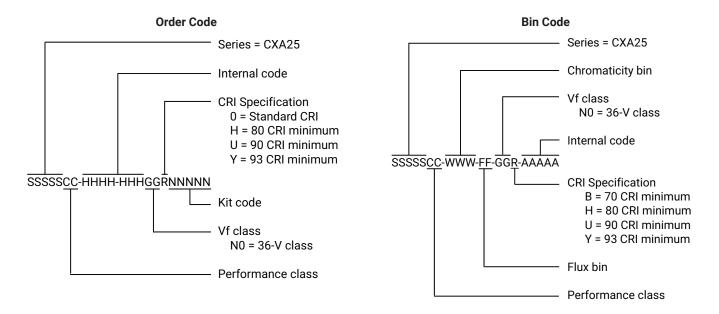


© 2012-2021 Cree LED. The information in this document is subject to change without notice. Cree® and the Cree logo are registered trademarks, and the Cree LED logo is a trademark, of Wolfspeed, Inc. XLamp® and EasyWhite® are registered trademarks of Cree LED. UL® and the UL logo are registered trademarks of UL LLC.

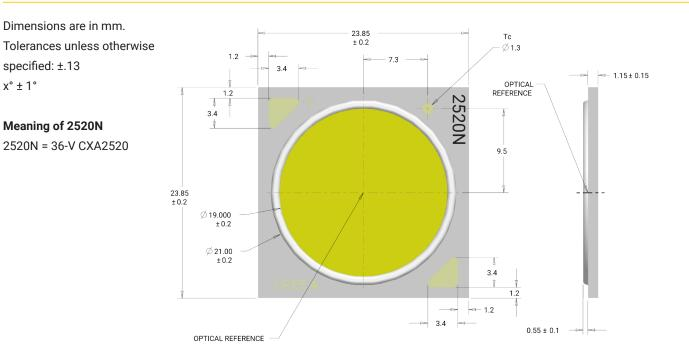


BIN AND ORDER CODE FORMATS

Bin codes and order codes are configured as follows:



MECHANICAL DIMENSIONS



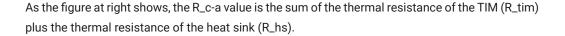
THERMAL DESIGN

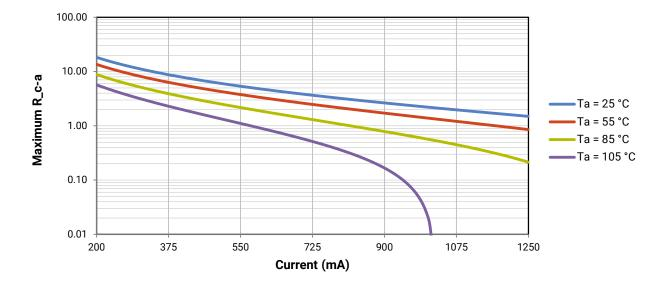
The CXA family of LED arrays can include over a hundred different LED die inside one package, and thus over a hundred different junction temperatures (T_j). Cree LED has intentionally removed junction-temperature-based operating limits and replaced the commonplace maximum T_j calculations with maximum ratings based on forward current (I_F) and case temperature (Tc). No additional calculations are required to ensure that the CXA LED is being operated within its designed limits. LES temperature measurement provides additional verification of good thermal design. Please refer to page 2 for the Operating Limit specifications.

There is no need to calculate for T_J inside the package, as the thermal management design process, specifically from T_{sp} to ambient (T_a), remains identical to any other LED component. For more information on thermal management of XLamp LEDs, please refer to the Thermal Management application note. For CXA soldering recommendations and more information on thermal interface materials (TIM), LES temperature measurement, and connection methods, please refer to the XLamp CX Family LEDs soldering and handling document. The CX Family LED Design Guide provides basic information on the requirements to use XLamp CXA LEDs successfully in luminaire designs.

To keep the CXA2520 LED at or below the maximum rated Tc, the case to ambient temperature thermal resistance (R_c-a) must be at or below the maximum R_c-a value shown on the following graph, depending on the operating environment. The y-axis in the graph is a base 10 logarithmic scale.

 $\begin{cases} R_{j}-c \\ Tc \\ R_{t}im \\ R_{k}-c-a \\ R_{k}-c-a \\ Ta \\ Ta \\ Ta \\ \end{cases}$





NOTES

Measurements

The luminous flux, radiant power, chromaticity, forward voltage and CRI measurements in this document are binning specifications only and solely represent product measurements as of the date of shipment. These measurements will change over time based on a number of factors that are not within Cree LED's control and are not intended or provided as operational specifications for the products. Calculated values are provided for informational purposes only and are not intended or provided as specifications.

Pre-Release Qualification Testing

Please read the LED Reliability Overview for details of the qualification process Cree LED applies to ensure long-term reliability for XLamp LEDs and details of Cree LED's pre-release qualification testing for XLamp LEDs.

Lumen Maintenance

Cree LED now uses standardized IES LM-80-08 and TM-21-11 methods for collecting long-term data and extrapolating LED lumen maintenance. For information on the specific LM-80 data sets available for this LED, refer to the public LM-80 results document.

Please read the Long-Term Lumen Maintenance application note for more details on Cree LED's lumen maintenance testing and forecasting. Please read the Thermal Management application note for details on how thermal design, ambient temperature, and drive current affect the LED junction temperature.

RoHS Compliance

The levels of RoHS restricted materials in this product are below the maximum concentration values (also referred to as the threshold limits) permitted for such substances, or are used in an exempted application, in accordance with EU Directive 2011/65/EC (RoHS2), as implemented January 2, 2013. RoHS Declarations for this product can be obtained from your Cree LED representative or from the Product Ecology section of the Cree LED website.

REACh Compliance

REACh substances of very high concern (SVHCs) information is available for this product. Since the European Chemical Agency (ECHA) has published notice of their intent to frequently revise the SVHC listing for the foreseeable future, please contact a Cree LED representative to insure you get the most up-to-date REACh Declaration. REACh banned substance information (REACh Article 67) is also available upon request.

UL® Recognized Component

This product meets the requirements to be considered a UL Recognized Component with Level 4 enclosure consideration. The LED package or a portion thereof has been investigated as a fire and electrical enclosure per ANSI/UL 8750.

Vision Advisory

WARNING: Do not look at an exposed lamp in operation. Eye injury can result. For more information about LEDs and eye safety, please refer to the LED Eye Safety application note.

PACKAGING

CXA2520 LEDs are packaged in trays of 20. Five trays are sealed in an anti-static bag and placed inside a carton, for a total of 100 LEDs per carton. Each carton contains 100 LEDs from the same performance bin.

