

XLamp® CXA3050 LED



PRODUCT DESCRIPTION

The XLamp® CXA3050 LED array expands • Cree LED's family of high-flux, multi-die integrated arrays, offering high performance in an easy-to-use platform. With XLamp LED lighting-class reliability, the CXA3050's uniform emitting surface enables both • directional and non-directional lighting applications and luminaire and lamp • designs. Available in 2-step, 3-step and 4-step color consistency, and featuring a • 23-mm optical source, the CXA3050 brings • new levels of flux and efficacy to this form • factor.

The CX Family LED Design Guide provides • basic information on the requirements • to use the CXA3050 LED successfully in • luminaire designs. •

FEATURES

- Available in 4-step, 3-step and 2-step EasyWhite® bins at 2700 K, 3000 K, 3500 K, 4000 K & 5000 K CCT and 4-step EasyWhite bins at 5700 K & 6500 K CCT
- Available in ANSI white bins at 4000 K, 5000 K, 5700 K & 6500 K CCT
- Available in 70-, 80-, 90- and
 93-minimum CRI options
- Forward voltage option: 36-V class
- · 85 °C binning and characterization
- Maximum drive current: 2500 mA
- 115° viewing angle, uniform chromaticity profile
- · Top-side solder connections
- · Thermocouple attach point
- NEMA SSL-3 2011 standard flux bins
- RoHS and REACh compliant
- UL® recognized component (E349212)

TABLE OF CONTENTS

Characteristics	2
Operating Limits	2
Flux Characteristics, EasyWhite® Order	
Codes and Bins	3
Flux Characteristics, ANSI White Order	
Codes and Bins	6
Relative Spectral Power Distribution	7
Electrical Characteristics	7
Relative Luminous Flux	8
Typical Spatial Distribution	9
Performance Groups - Brightness	9
Performance Groups - Chromaticity	. 10
EasyWhite® Bins Plotted on the 1931 CIE	
Color Space	. 13
ANSI White Bins Plotted on the 1931 CIE	
Color Space	. 13
Bin and Order Code Formats	. 14
Mechanical Dimensions	. 14
Thermal Design	. 15
Notes	. 16
Packaging	. 17



Cree LED / 4400 Silicon Drive / Durham, NC 27703 USA / +1.919.313.5330 / www.cree-led.com



CHARACTERISTICS

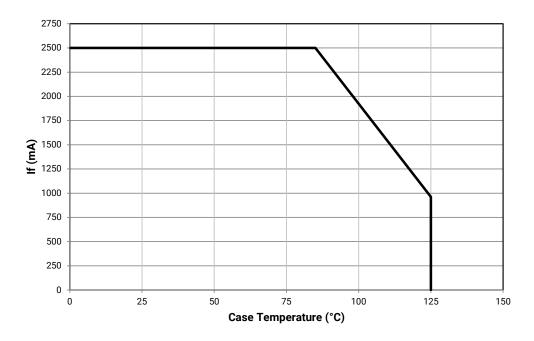
Characteristics	Unit	Minimum	Typical	Maximum
Viewing angle (FWHM)	degrees		115	
ESD withstand voltage (HBM per Mil-Std-883D)	V			8000
DC forward current	mA			2500*
Reverse current	mA			0.1
Forward voltage (@ 1400 mA, T _j = 85 °C)	V		36	
Forward voltage (@ 1400 mA, T _j = 25 °C)	V			42

^{*} Refer to the Operating Limits section.

OPERATING LIMITS

The maximum current rating of the CXA3050 depends on the case temperature (Tc) when the LED has reached thermal equilibrium under steady-state operation. The graph shown below assumes that the system design employs good thermal management (thermal interface material and heat sink) and may vary when poor thermal management is employed. Please refer to the Mechanical Dimensions section on page 14 for the location of the Tc measurement point.

Another important factor in good thermal management is the temperature of the Light Emitting Surface (LES). Cree LED recommends a maximum LES temperature of 135 °C to ensure optimal LED lifetime. Please refer to the Thermal Design section on page 15 for more information on LES temperature measurement.





FLUX CHARACTERISTICS, EASYWHITE® ORDER CODES AND BINS ($I_F = 1400 \text{ mA}, T_J = 85 \text{ °C}$)

The following table provides order codes for XLamp CXA3050 LEDs. For a complete description of the order code nomenclature, please see the Bin and Order Code Formats section (page 14).

Nominal	С	RI	Minin	num Lumino	ous Flux		2-Step	3-Step		4-Step		
CCT	Min	Тур	Group	Flux (lm) @ 85 °C	Flux (lm) @ 25 °C*	Group	Order Code	Group	Order Code	Group	Order Code	
			X4	6010	6773						CXA3050-0000- 000N00X465F	
	70	75	Y2	6430	7246					65F	CXA3050-0000- 000N00Y265F	
6500 K			Y4	6910	7485						CXA3050-0000- 000N00Y465F	
0300 K			X2	5590	6299						CXA3050-0000- 000N0HX265F	
	80		X4	6010	6773					65F	CXA3050-0000- 000N0HX465F	
			Y2	6430	7246						CXA3050-0000- 000N0HY265F	
			X4	6010	6773						CXA3050-0000- 000N00X457F	
	70 75	70 75	70	Y2	6430	7246					57F	CXA3050-0000- 000N00Y257F
5700 K			Y4	6910	7485						CXA3050-0000- 000N00Y457F	
3700 K	80		X2	5590	6299						CXA3050-0000- 000N0HX257F	
		80	80		X4	6010	6773					57F
			Y2	6430	7246						CXA3050-0000- 000N0HY257F	
			X4	6010	6773		CXA3050-0000- 000N00X450H				CXA3050-0000- 000N00X450F	
	70	75	Y2	6430	7246	50H	CXA3050-0000- 000N00Y250H			50F	CXA3050-0000- 000N00Y250F	
			Y4	6910	7485		CXA3050-0000- 000N00Y450H				CXA3050-0000- 000N00Y450F	
			X2	5590	6299		CXA3050-0000- 000N0HX250H				CXA3050-0000- 000N0HX250F	
5000 K	80		X4	6010	6773	50H	CXA3050-0000- 000N0HX450H	50G	CXA3050-0000- 000N0HX450G	50F	CXA3050-0000- 000N0HX450F	
			Y2	6430	7246		CXA3050-0000- 000N0HY250H		CXA3050-0000- 000N0HY250G		CXA3050-0000- 000N0HY250F	
			W2	4860	5477		CXA3050-0000- 000N0UW250H				CXA3050-0000- 000N0UW250F	
	90	95	W4	5225	5888	50H	CXA3050-0000- 000N0UW450H	50G	CXA3050-0000- 000N0UW450G	50F	CXA3050-0000- 000N0UW450F	
			X2	5590	6299		CXA3050-0000- 000N0UX250H		CXA3050-0000- 000N0UX250G		CXA3050-0000- 000N0UX250F	

- Cree LED maintains a tolerance of ±7% on flux and power measurements, ±0.005 on chromaticity (CCx, CCy) measurements and a tolerance of ±2 on CRI measurements. See the Measurements section (page 16).
- CXA3050 LED order codes specify only a minimum flux bin and not a maximum. Cree LED may ship reels in flux bins higher than the minimum specified by the order code without advance notice. Shipments will always adhere to the chromaticity bin restrictions specified by the order code.
- * Flux values @ 25 °C are calculated and for reference only.



FLUX CHARACTERISTICS, EASYWHITE $^{\circ}$ ORDER CODES AND BINS (I $_{\rm F}$ = 1400 mA, T $_{\rm J}$ = 85 °C) - CONTINUED

Nominal	С	RI	Minin	num Lumino	ous Flux		2-Step	3-Step		4-Step		
CCT	Min	Тур	Group	Flux (lm) @ 85 °C	Flux (lm) @ 25 °C*	Group	Order Code	Group	Order Code	Group	Order Code	
			X4	6010	6773		CXA3050-0000- 000N00X440H				CXA3050-0000- 000N00X440F	
	70	75	Y2	6430	7246	40H	CXA3050-0000- 000N00Y240H			40F	CXA3050-0000- 000N00Y240F	
			Y4	6910	7485		CXA3050-0000- 000N00Y440H				CXA3050-0000- 000N00Y440F	
			X2	5590	6299		CXA3050-0000- 000N0HX240H				CXA3050-0000- 000N0HX240F	
4000 K	80		X4	6010	6773	40H	CXA3050-0000- 000N0HX440H	40G	CXA3050-0000- 000N0HX440G	40F	CXA3050-0000- 000N0HX440F	
				Y2	6430	7246		CXA3050-0000- 000N0HY240H		CXA3050-0000- 000N0HY240G		CXA3050-0000- 000N0HY240F
			V4	4545	5122		CXA3050-0000- 000N0UV440H				CXA3050-0000- 000N0UV440F	
	90	95	W2	4860	5477	40H	CXA3050-0000- 000N0UW240H	40G	CXA3050-0000- 000N0UW240G	40F	CXA3050-0000- 000N0UW240F	
			W4	5225	5888		CXA3050-0000- 000N0UW440H	CXA3050-0000- 000N0UW440G		CXA3050-0000- 000N0UW440F		
	80		X2	5590	6299		CXA3050-0000- 000N00X235H				CXA3050-0000- 000N00X235F	
		80		X4	6010	6773	35H	CXA3050-0000- 000N00X435H	35G	CXA3050-0000- 000N00X435G	35F	CXA3050-0000- 000N00X435F
3500 K			Y2	6430	7246		CXA3050-0000- 000N00Y235H		CXA3050-0000- 000N00Y235G		CXA3050-0000- 000N00Y235F	
3300 K			V2	4230	4767		CXA3050-0000- 000N0YV235H		CXA3050-0000- 000N0YV235G		CXA3050-0000- 000N0YV235F	
	93	95	V4	4545	5122	35H	CXA3050-0000- 000N0YV435H	35G	CXA3050-0000- 000N0YV435G	35F	CXA3050-0000- 000N0YV435F	
			W2	4860	5477		CXA3050-0000- 000N0YW235H		CXA3050-0000- 000N0YW235G		CXA3050-0000- 000N0YW235F	
			W4	5225	5888		CXA3050-0000- 000N00W430H				CXA3050-0000- 000N00W430F	
	80		X2	5590	6299	30H	CXA3050-0000- 000N00X230H	30G	CXA3050-0000- 000N00X230G	30F	CXA3050-0000- 000N00X230F	
2000 14			X4	6010	6773		CXA3050-0000- 000N00X430H		CXA3050-0000- 000N00X430G		CXA3050-0000- 000N00X430F	
3000 K			U4	3955	4469		CXA3050-0000- 000N0YU430H		CXA3050-0000- 000N0YU430G		CXA3050-0000- 000N0YU430F	
	93	95	V2	4230	4767	30H	CXA3050-0000- 000N0YV230H	30G	CXA3050-0000- 000N0YV230G	30F	CXA3050-0000- 000N0YV230F	
			V4	4545	5122		CXA3050-0000- 000N0YV430H		CXA3050-0000- 000N0YV430G		CXA3050-0000- 000N0YV430F	

- Cree LED maintains a tolerance of ±7% on flux and power measurements, ±0.005 on chromaticity (CCx, CCy) measurements and a tolerance of ±2 on CRI measurements. See the Measurements section (page 16).
- CXA3050 LED order codes specify only a minimum flux bin and not a maximum. Cree LED may ship reels in flux bins higher than the minimum specified by the order code without advance notice. Shipments will always adhere to the chromaticity bin restrictions specified by the order code.
- * Flux values @ 25 °C are calculated and for reference only.



FLUX CHARACTERISTICS, EASYWHITE $^{\circ}$ ORDER CODES AND BINS (I $_{\rm F}$ = 1400 mA, T $_{\rm J}$ = 85 °C) - CONTINUED

Nominal	С	CRI		Minimum Luminous Flux			2-Step		3-Step		4-Step											
CCT	Min	Тур	Group	Flux (lm) @ 85 °C	Flux (lm) @ 25 °C*	Group	Order Code	Group	Order Code	Group	Order Code											
	80		W2	4860	5477		CXA3050-0000- 000N00W227H				CXA3050-0000- 000N00W227F											
		80	W4	5225	5888	27H	CXA3050-0000- 000N00W427H	27G	CXA3050-0000- 000N00W427G	27F	CXA3050-0000- 000N00W427F											
2700 K			X2	5590	6299		CXA3050-0000- 000N00X227H		CXA3050-0000- 000N00X227G		CXA3050-0000- 000N00X227F											
2700 K	93 95	93 95	93	93	93 95			93 95						U2	3680	4158		CXA3050-0000- 000N0YU227H		CXA3050-0000- 000N0YU227G		CXA3050-0000- 000N0YU227F
						93 95	93 9		U4	3955	4469	27H	CXA3050-0000- 000N0YU427H	27G	CXA3050-0000- 000N0YU427G	27F	CXA3050-0000- 000N0YU427F					
			V2	4230	4767		CXA3050-0000- 000N0YV227H		CXA3050-0000- 000N0YV227G		CXA3050-0000- 000N0YV227F											

- Cree LED maintains a tolerance of ±7% on flux and power measurements, ±0.005 on chromaticity (CCx, CCy) measurements and a tolerance of ±2 on CRI measurements. See the Measurements section (page 16).
- CXA3050 LED order codes specify only a minimum flux bin and not a maximum. Cree LED may ship reels in flux bins higher than the minimum specified by the order code without advance notice. Shipments will always adhere to the chromaticity bin restrictions specified by the order code.
- * Flux values @ 25 °C are calculated and for reference only.



FLUX CHARACTERISTICS, ANSI WHITE ORDER CODES AND BINS ($I_F = 1400 \text{ mA}, T_J = 85 ^{\circ}\text{C}$)

The following table provides order codes for XLamp CXA3050 LEDs. For a complete description of the order code nomenclature, please rsee the Bin and Order Code Formats section (page 14).

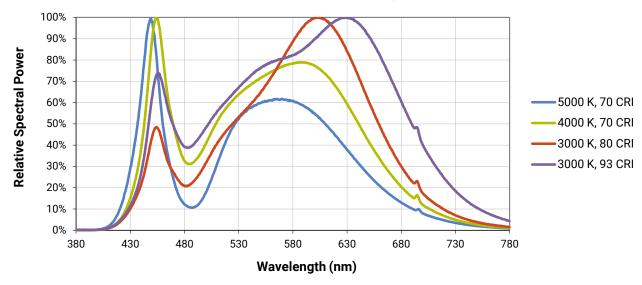
	C	RI	M	inimum Luminous	Flux		
Nominal CCT	Min	Тур	Group	Flux (lm) @ 85 °C	Flux (lm) @ 25 °C*	Chromaticity Regions	Order Code
			X4	6010	6773		CXA3050-0000-000N00X40E1
	70	75	Y2	6430	7246	1A0, 1B0, 1C0, 1D0, 65F	CXA3050-0000-000N00Y20E1
6500 K			Y4	6910	7485		CXA3050-0000-000N00Y40E1
0300 K			X2	5590	6299		CXA3050-0000-000N0HX20E1
	80		X4	6010	6773	1A0, 1B0, 1C0, 1D0, 65F	CXA3050-0000-000N0HX40E1
			Y2	6430	7246		CXA3050-0000-000N0HY20E1
			X4	6010	6773		CXA3050-0000-000N00X40E2
	70	75	Y2	6430	7246	2A0, 2B0, 2C0, 2D0, 57F	CXA3050-0000-000N00Y20E2
5700 K			Y4	6910	7485		CXA3050-0000-000N00Y40E2
5700 K			X2	5590	6299		CXA3050-0000-000N0HX20E2
	80		X4	6010	6773	2A0, 2B0, 2C0, 2D0, 57F	CXA3050-0000-000N0HX40E2
			Y2	6430	7246		CXA3050-0000-000N0HY20E2
			X4	6010	6773		CXA3050-0000-000N00X40E3
	70	75	Y2	6430	7246	3A0, 3B0, 3C0, 3D0, 50F	CXA3050-0000-000N00Y20E3
5000 K			Y4	6910	7485		CXA3050-0000-000N00Y40E3
3000 K			X2	5590	6299		CXA3050-0000-000N0HX20E3
	80		X4	6010	6773	3A0, 3B0, 3C0, 3D0, 50F	CXA3050-0000-000N0HX40E3
			Y2	6430	7246		CXA3050-0000-000N0HY20E3
			X4	6010	6773		CXA3050-0000-000N00X40E5
4000 K	70	75	Y2	6430	7246	5A0, 5B0, 5C0, 5D0, 40F	CXA3050-0000-000N00Y20E5
			Y4	6910	7485		CXA3050-0000-000N00Y40E5

- Cree LED maintains a tolerance of ±7% on flux and power measurements, ±0.005 on chromaticity (CCx, CCy) measurements and a tolerance of ±2 on CRI measurements. See the Measurements section (page 16).
- CXA3050 LED order codes specify only a minimum flux bin and not a maximum. Cree LED may ship reels in flux bins higher than the minimum specified by the order code without advance notice. Shipments will always adhere to the chromaticity bin restrictions specified by the order code.
- * Flux values @ 25 °C are calculated and for reference only.



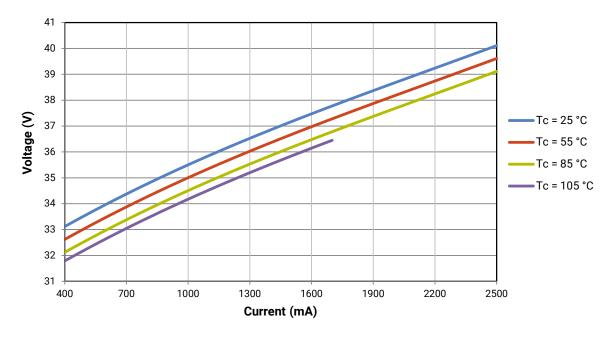
RELATIVE SPECTRAL POWER DISTRIBUTION





ELECTRICAL CHARACTERISTICS

The following graph is the result of a series of steady-state measurements.



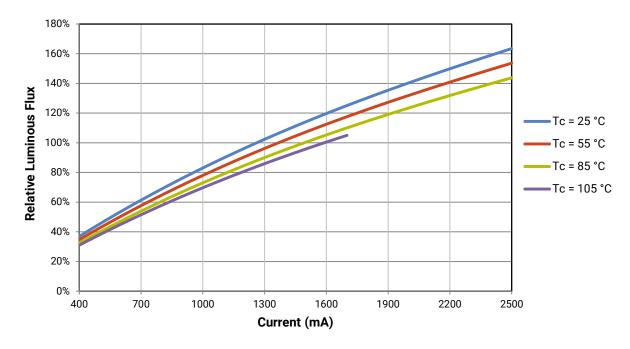


RELATIVE LUMINOUS FLUX

The relative luminous flux values provided below are the ratio of:

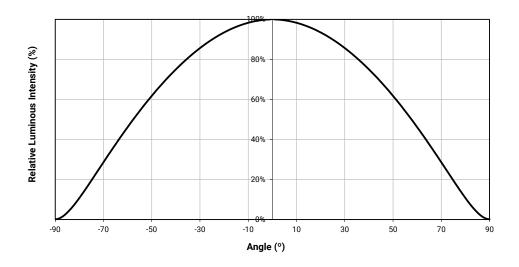
- · Measurements of CXA3050 at steady-state operation at the given conditions, divided by
- Flux measured during binning, which is a pulsed measurement at 1400 mA at T_J = 85 °C.

For example, at steady-state operation of Tc = 25 °C, I_F = 1600 mA, the relative luminous flux ratio is 120% in the chart below. A CXA3050 LED that measures 6000 lm during binning will deliver 7200 lm (6000 * 1.2) at steady-state operation of Tc = 25 °C, I_F = 1600 mA.





TYPICAL SPATIAL DISTRIBUTION



PERFORMANCE GROUPS - BRIGHTNESS (I $_{_{\rm F}}$ = 1400 mA, T $_{_{\rm J}}$ = 85 °C)

XLamp CXA3050 LEDs are tested for luminous flux and placed into one of the following bins.

Group Code	Minimum Luminous Flux	Maximum Luminous Flux
U2	3680	3955
U4	3955	4230
V2	4230	4545
V4	4545	4860
W2	4860	5225
W4	5225	5590
X2	5590	6010
X4	6010	6430
Y2	6430	6910
Y4	6910	7390
Z2	7390	7945



PERFORMANCE GROUPS - CHROMATICITY (T_J = 85 °C)

XLamp CXA3050 LEDs are tested for chromaticity and placed into one of the regions defined by the following bounding coordinates.

EasyW	EasyWhite Color Temperatures - 2-Step								
Code	сст	х	у						
		0.3429	0.3507						
50H	5000 K	0.3434	0.3571						
SUFI	5000 K	0.3475	0.3604						
		0.3469	0.3539						
		0.3784	0.3741						
40H	4000 K	0.3804	0.3818						
40H	4000 K	0.3867	0.3857						
		0.3844	0.3778						
		0.4030	0.3857						
35H	3500 K	0.4061	0.3941						
3311		0.4132	0.3976						
		0.4099	0.3890						
		0.4291	0.3973						
30H	3000 K	0.4333	0.4062						
3011	3000 K	0.4395	0.4084						
		0.4351	0.3994						
		0.4528	0.4046						
27H	2700 K	0.4578	0.4138						
Ζ/Π	2700 K	0.4638	0.4152						
		0.4586	0.4060						

	EasyWhite Color Temperatures - 3-Step Ellipse										
Bin Code	сст	Center Point		Major Axis	Minor Axis	Rotation Angle					
Bill Code	661	х	у	а	b	(°)					
50G	5000 K	0.3447	0.3553	0.00840	0.00312	65.0					
40G	4000 K	0.3818	0.3797	0.00939	0.00402	53.7					
35G	3500 K	0.4073	0.3917	0.00927	0.00414	54.0					
30G	3000 K	0.4338	0.4030	0.00834	0.00408	53.2					
27G	2700 K	0.4577	0.4099	0.00834	0.00420	48.5					



PERFORMANCE GROUPS - CHROMATICITY (T_J = 85 °C) - CONTINUED

EasyV	Vhite Color Ten	nperatures –	4-Step
Code	сст	х	у
		0.3097	0.3196
65F	6 E O O 1/	0.3079	0.3297
00F	6500 K	0.3164	0.3382
		0.3176	0.3275
		0.3253	0.3325
57F	5700 K	0.3249	0.3439
5/F	5700 K	0.3331	0.3514
		0.3330	0.3393
		0.3407	0.3459
50F	5000 K	0.3415	0.3586
JUF	5000 K	0.3499	0.3654
		0.3484	0.3521
		0.3744	0.3685
40F	4000 K	0.3782	0.3837
401	4000 K	0.3912	0.3917
		0.3863	0.3758
		0.3981	0.3800
35F	3500 K	0.4040	0.3966
335	3300 K	0.4186	0.4037
		0.4116	0.3865
		0.4242	0.3919
30F	3000 K	0.4322	0.4096
3UF	3000 K	0.4449	0.4141
		0.4359	0.3960
		0.4475	0.3994
27F	2700 K	0.4573	0.4178
2/F	2700 K	0.4695	0.4207
		0.4589	0.4021



PERFORMANCE GROUPS - CHROMATICITY (T_J = 85 °C) - CONTINUED

ANSI White Bins								
Code	сст	Bin Code	х	у				
		1A0	0.3048	0.3207				
			0.3130	0.3290				
		TAU	0.3144	0.3186				
			0.3068	0.3113				
	4500 /	1B0	0.3028	0.3304				
			0.3115	0.3391				
			0.3130	0.3290				
0E1			0.3048	0.3207				
UEI	6500 K	1C0	0.3115	0.3391				
			0.3205	0.3481				
		100	0.3213	0.3373				
			0.3130	0.3290				
			0.3130	0.3290				
		1D0	0.3213	0.3373				
		טטו	0.3221	0.3261				
			0.3144	0.3186				

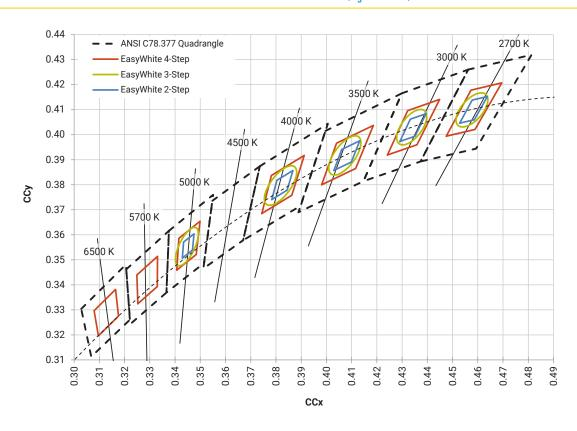
	ANSI White Bins									
Code	сст	Bin Code	х	у						
			0.3215	0.3350						
		2A0	0.3290	0.3417						
		2AU	0.3290	0.3300						
			0.3222	0.3243						
	5700 V	2B0	0.3207	0.3462						
			0.3290	0.3538						
			0.3290	0.3417						
0E2			0.3215	0.3350						
UEZ	5700 K	2C0	0.3290	0.3538						
			0.3376	0.3616						
		200	0.3371	0.3490						
			0.3290	0.3417						
			0.3290	0.3417						
		2D0	0.3371	0.3490						
		200	0.3366	0.3369						
			0.3290	0.3300						

ANSI White Bins						
Code	сст	Bin Code	х	у		
0E3	5000 K	3A0	.3371	.3490		
			.3451	.3554		
			.3440	.3427		
			.3366	.3369		
		3B0	.3376	.3616		
			.3463	.3687		
			.3451	.3554		
			.3371	.3490		
		3C0	.3463	.3687		
			.3551	.3760		
			.3533	.3620		
			.3451	.3554		
		3D0	.3451	.3554		
			.3533	.3620		
			.3515	.3487		
			.3440	.3427		

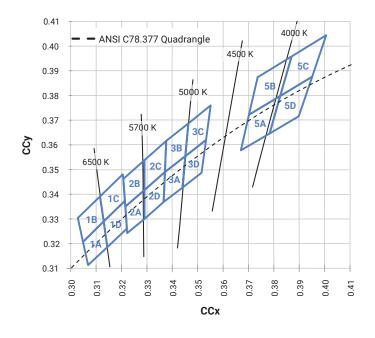
ANSI White Bins						
Code	сст	Bin Code	х	у		
0E5	4000 K	5A0	.3670	.3578		
			.3702	.3722		
			.3825	.3798		
			.3783	.3646		
		5B0	.3702	.3722		
			.3736	.3874		
			.3869	.3958		
			.3825	.3798		
		5C0	.3825	.3798		
			.3869	.3958		
			.4006	.4044		
			.3950	.3875		
		5D0	.3783	.3646		
			.3825	.3798		
			.3950	.3875		
			.3898	.3716		



EASYWHITE® BINS PLOTTED ON THE 1931 CIE COLOR SPACE (T₁ = 85 °C)



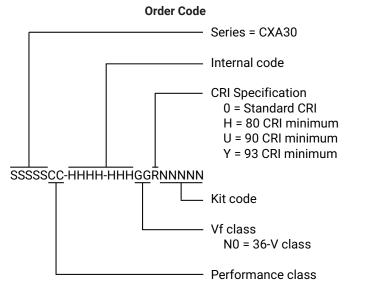
ANSI WHITE BINS PLOTTED ON THE 1931 CIE COLOR SPACE (T_J = 85 °C)

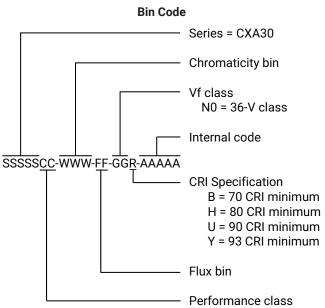




BIN AND ORDER CODE FORMATS

Bin codes and order codes are configured as follows:





MECHANICAL DIMENSIONS

Dimensions are in mm.

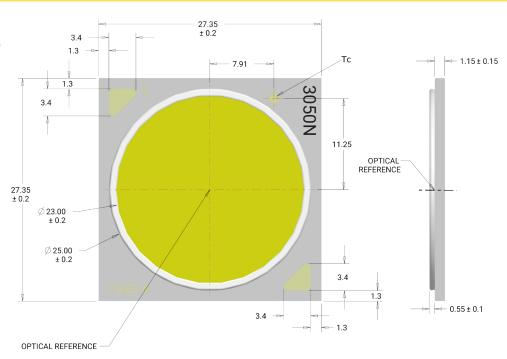
Tolerances unless otherwise

specified: ±.13

x° <u>+</u>1°

Meaning of 3050N

3050N = 36-V CXA3050





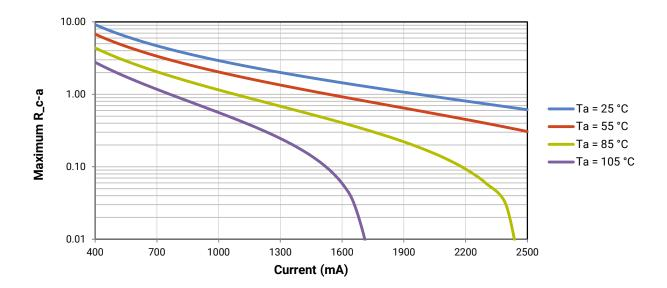
THERMAL DESIGN

The CXA family of LED arrays can include over a hundred different LED die inside one package, and thus over a hundred different junction temperatures (T_j) . Cree LED has intentionally removed junction-temperature-based operating limits and replaced the commonplace maximum T_j calculations with maximum ratings based on forward current (I_F) and case temperature (Tc). No additional calculations are required to ensure that the CXA LED is being operated within its designed limits. LES temperature measurement provides additional verification of good thermal design. Please refer to page 2 for the Operating Limit specifications.

There is no need to calculate for T_J inside the package, as the thermal management design process, specifically from T_{SP} to ambient (T_a) , remains identical to any other LED component. For more information on thermal management of XLamp LEDs, please refer to the Thermal Management application note. For CXA soldering recommendations and more information on thermal interface materials (TIM), LES temperature measurement, and connection methods, please refer to the XLamp CX Family LEDs soldering and handling document. The CX Family LED Design Guide provides basic information on the requirements to use XLamp CXA LEDs successfully in luminaire designs.

To keep the CXA3050 LED at or below the maximum rated Tc, the case to ambient temperature thermal resistance (R_c-a) must be at or below the maximum R_c-a value shown on the following graph, depending on the operating environment. The y-axis in the graph is a base 10 logarithmic scale.

As the figure at right shows, the R_c -a value is the sum of the thermal resistance of the TIM (R_t im) plus the thermal resistance of the heat sink (R_t).





NOTES

Measurements

The luminous flux, radiant power, chromaticity, forward voltage and CRI measurements in this document are binning specifications only and solely represent product measurements as of the date of shipment. These measurements will change over time based on a number of factors that are not within Cree LED's control and are not intended or provided as operational specifications for the products. Calculated values are provided for informational purposes only and are not intended or provided as specifications.

Pre-Release Qualification Testing

Please read the LED Reliability Overview for details of the qualification process Cree LED applies to ensure long-term reliability for XLamp LEDs and details of Cree LED's pre-release qualification testing for XLamp LEDs.

Lumen Maintenance

Cree LED now uses standardized IES LM-80-08 and TM-21-11 methods for collecting long-term data and extrapolating LED lumen maintenance. For information on the specific LM-80 data sets available for this LED, refer to the public LM-80 results document.

Please read the Long-Term Lumen Maintenance application note for more details on Cree LED's lumen maintenance testing and forecasting. Please read the Thermal Management application note for details on how thermal design, ambient temperature, and drive current affect the LED junction temperature.

RoHS Compliance

The levels of RoHS restricted materials in this product are below the maximum concentration values (also referred to as the threshold limits) permitted for such substances, or are used in an exempted application, in accordance with EU Directive 2011/65/EC (RoHS2), as implemented January 2, 2013. RoHS Declarations for this product can be obtained from your Cree LED representative or from the Product Ecology section of the Cree LED website.

REACh Compliance

REACh substances of very high concern (SVHCs) information is available for this product. Since the European Chemical Agency (ECHA) has published notice of their intent to frequently revise the SVHC listing for the foreseeable future, please contact a Cree LED representative to insure you get the most up-to-date REACh Declaration. REACh banned substance information (REACh Article 67) is also available upon request.

UL® Recognized Component

This product meets the requirements to be considered a UL Recognized Component with Level 4 enclosure consideration. The LED package or a portion thereof has been investigated as a fire and electrical enclosure per ANSI/UL 8750.

Vision Advisory

WARNING: Do not look at an exposed lamp in operation. Eye injury can result. For more information about LEDs and eye safety, please refer to the LED Eye Safety application note.



PACKAGING

CXA3050 LEDs are packaged in trays of 20. Five trays are sealed in an anti-static bag and placed inside a carton, for a total of 100 LEDs per carton. Each carton contains 100 LEDs from the same performance bin.

