XLamp[®] CXB1304 LED



PRODUCT DESCRIPTION

The XLamp[®] CXB1304 LED Array is the most compact member of the second generation of the CXA family that delivers up to 30% higher efficacy and up to 20% higher lumens than the first generation in the same small LES. The higher performance second generation CXA LED Arrays are compatible with the first generation, providing a drop-in performance upgrade to existing CXA LED designs to shorten the luminaire design cycle and improve time to market. Available in 2-step, 3-step and 5-step EasyWhite[®] bins and 2-step and 3-step Premium Color bins, the CXB1304 LED delivers high lumen output and high efficacy in a single, easy-to-use package that eliminates the need for reflow soldering, enabling lighting manufacturers to rapidly address small form factor lighting applications.

The CX Family LED Design Guide provides basic information on the requirements to use the CXB1304 LED successfully in luminaire designs.

FEATURES

- 6-mm optical source
- Mechanical and optical design consistent with other CXA13 LEDs
- Available in 70-, 80-, 90- and 95-minimum CRI options
- EasyWhite® 2-, 3- and 5-step binning
- Premium Color 2- and 3-step binning
- Forward voltage options: 9-V class, 18-V class & 36-V class
- 85 °C binning and characterization
- Extremely uniform color over viewing angle
- Top-side solder connections
- Thermocouple attach point
- NEMA SSL-3 2011 standard flux bins
- RoHS and REACh compliant
- UL[®] recognized component (E349212)



© 2015-2021 Cree LED. The information in this document is subject to change without notice. Cree[®] and the Cree logo are registered trademarks, and the Cree LED logo is a trademark, of Wolfspeed, Inc. XLamp[®] and EasyWhite[®] are registered trademarks of Cree LED. UL[®] and the UL logo are registered trademarks of UL LLC.

1



TABLE OF CONTENTS

Characteristics	3
Operating Limits	3
Flux Characteristics, EasyWhite® Order Codes and Bins - 9 V	5
Flux Characteristics, Premium Color Order Codes and Bins - 9 V	8
Flux Characteristics, EasyWhite® Order Codes and Bins - 18 V	9
Flux Characteristics, Premium Color Order Codes and Bins - 18 V	12
Flux Characteristics, EasyWhite® Order Codes and Bins - 36 V	13
Flux Characteristics, Premium Color Order Codes and Bins - 36 V	16
Relative Spectral Power Distribution, EasyWhite®	17
Relative Spectral Power Distribution, Premium Color	18
Electrical Characteristics	19
Relative Luminous Flux	21
Typical Spatial Distribution	24
Performance Groups - Brightness	24
Performance Groups - Chromaticity	25
Premium Color Performance Groups - Chromaticity	26
EasyWhite® Bins Plotted on the 1931 CIE Color Space	27
Premium Color Bins Plotted on the 1931 CIE Color Space	28
Bin and Order Code Formats	30
Mechanical Dimensions	30
Thermal Design	31
Notes	33
Packaging	34

CHARACTERISTICS

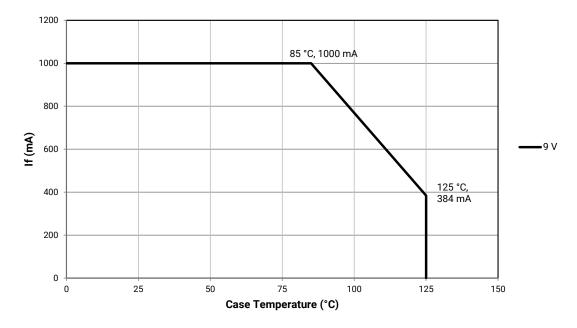
Characteristics	Unit	Minimum	Typical	Maximum
Viewing angle (FWHM)	degrees		115	
ESD withstand voltage (HBM per Mil-Std-883D)	V			8000
DC forward current (9 V)	mA			1000*
DC forward current (18 V)	mA			500*
DC forward current (36 V)	mA			250*
Reverse current (9 V, 18V, 36 V)	mA			0.1
Forward voltage (9 V, 400 mA, 85 °C)	V		8.45	9.5
Forward voltage (18 V, 200 mA, 85 °C)	V		16.9	19
Forward voltage (36 V, 100 mA, 85 °C)	V		33.8	38

Refer to the Operating Limits section.

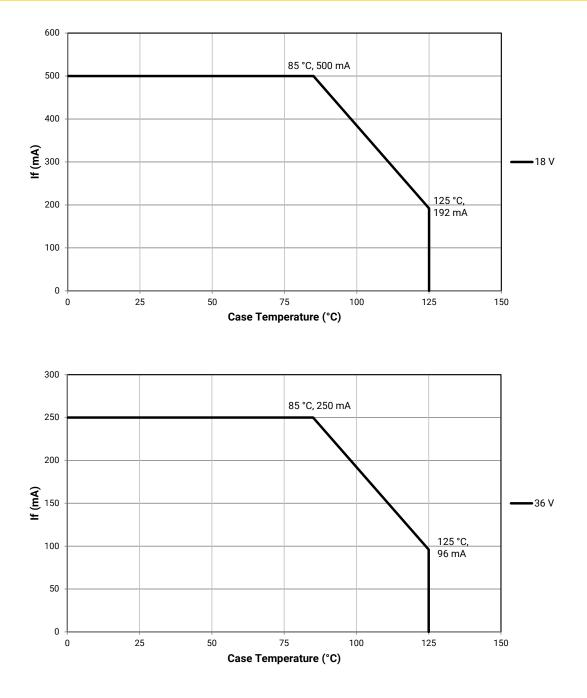
OPERATING LIMITS

The maximum current rating of the CXB1304 depends on the case temperature (Tc) when the LED has reached thermal equilibrium under steady-state operation. The graphs shown below assume that the system design employs good thermal management (thermal interface material and heat sink) and may vary when poor thermal management is employed. Please refer to the Mechanical Dimensions section on page 30 for the location of the Tc measurement point.

Another important factor in good thermal management is the temperature of the Light Emitting Surface (LES). Cree LED recommends a maximum LES temperature of 135 °C to ensure optimal LED lifetime. Please refer to the Thermal Design section on page 31 for more information on LES temperature measurement.



OPERATING LIMITS - CONTINUED



4

FLUX CHARACTERISTICS, EASYWHITE® ORDER CODES AND BINS - 9 V (I_F = 400 mA, T_J = 85 °C)

The following table provides order codes for XLamp CXB1304 LEDs. For a complete description of the order code nomenclature, please see the Bin and Order Code Formats section (page 30).

	CF	RI*	Minin	num Lumino	ous Flux	2-Step			3-Step		5-Step
Nominal CCT	Min	Тур	Group	Flux (lm) @ 85 °C	Flux (Im) @ 25 °C**	Group	Order Code	Group	Order Code	Group	Order Code
			C4	475	525						CXB1304-0000- 000C0BC465E
	70		D2	510	563					65E	CXB1304-0000- 000C0BD265E
6500 K			D4	550	607						CXB1304-0000- 000C0BD465E
0200 K			C2	440	486						CXB1304-0000- 000C0HC265E
	80		C4	475	525					65E	CXB1304-0000- 000C0HC465E
			D2	510	563						CXB1304-0000- 000C0HD265E
			C4	475	525						CXB1304-0000- 000C0BC457E
	70		D2	510	563					57E	CXB1304-0000- 000C0BD257E
5700 K			D4	550	607						CXB1304-0000- 000C0BD457E
5700 K			C2	440	486						CXB1304-0000- 000C0HC257E
	80		C4	475	525					57E	CXB1304-0000- 000C0HC457E
			D2	510	563						CXB1304-0000- 000C0HD257E

- Cree LED maintains a tolerance of ±7% on flux and power measurements, ±0.005 on chromaticity (CCx, CCy) measurements and a tolerance of ±2 on CRI measurements. See the Measurements section (page 33).
- CXB1304 LED order codes specify only a minimum flux bin and not a maximum. Cree LED may ship reels in flux bins higher than the minimum specified by the order code without advance notice. Shipments will always adhere to the chromaticity bin restrictions specified by the order code.
- * For 80 CRI minimum LEDs, CRI R9 minimum is 0 with a ±2 tolerance. For 90 CRI minimum LEDs, CRI R9 typical is 60.
- ** Flux values @ 25 °C are calculated and for reference only.



	CF	RI*	Minin	num Lumino	ous Flux		2-Step		3-Step		5-Step
Nominal CCT	Min	Тур	Group	Flux (lm) @ 85 °C	Flux (Im) @ 25 °C**	Group	Order Code	Group	Order Code	Group	Order Code
			C4	475	525						CXB1304-0000- 000C0BC450E
	70		D2	510	563					50E	CXB1304-0000- 000C0BD250E
			D4	550	607						CXB1304-0000- 000C0BD450E
			C2	440	486				CXB1304-0000- 000C0HC250G		CXB1304-0000- 000C0HC250E
5000 K	80		C4	475	525			50G	CXB1304-0000- 000C0HC450G	50E	CXB1304-0000- 000C0HC450E
			D2	510	563				CXB1304-0000- 000C0HD250G		
			B4	410	453				CXB1304-0000- 000C0UB450G		
	90	92	C2	440	486			50G	CXB1304-0000- 000C0UC250G		
			C4	475	525				CXB1304-0000- 000C0UC450G		
			C4	475	525						CXB1304-0000- 000C0BC440E
	70		D2	510	563					40E	CXB1304-0000- 000C0BD240E
			D4	550	607						CXB1304-0000- 000C0BD440E
			C2	440	486		CXB1304-0000- 000C0HC240H		CXB1304-0000- 000C0HC240G		
4000 K	80		C4	475	525	40H	CXB1304-0000- 000C0HC440H	40G	CXB1304-0000- 000C0HC440G		
			D2	510	563		CXB1304-0000- 000C0HD240H		CXB1304-0000- 000C0HD240G		
			B2	380	420		CXB1304-0000- 000C0UB240H		CXB1304-0000- 000C0UB240G		
	90	92	B4	410	453	40H	CXB1304-0000- 000C0UB440H	40G	CXB1304-0000- 000C0UB440G		
			C2	440	486		CXB1304-0000- 000C0UC240H		CXB1304-0000- 000C0UC240G		

FLUX CHARACTERISTICS, EASYWHITE[®] ORDER CODES AND BINS - 9 V ($I_F = 400 \text{ mA}, T_J = 85 \text{ °C}$) - CONTINUED

Notes

- Cree LED maintains a tolerance of ±7% on flux and power measurements, ±0.005 on chromaticity (CCx, CCy) measurements and a tolerance of ±2 on CRI measurements. See the Measurements section (page 33).
- CXB1304 LED order codes specify only a minimum flux bin and not a maximum. Cree LED may ship reels in flux bins higher than the minimum specified by the order code without advance notice. Shipments will always adhere to the chromaticity bin restrictions specified by the order code.
- * For 80 CRI minimum LEDs, CRI R9 minimum is 0 with a ±2 tolerance. For 90 CRI minimum LEDs, CRI R9 typical is 60.
- ** Flux values @ 25 °C are calculated and for reference only.

6



FLUX CHARACTERISTICS, EASYWHITE® ORDER CODES AND BINS - 9 V (I_F = 400 mA, T_J = 85 °C) - CONTINUED

	CF	RI*	Minim	num Lumino	ous Flux		2-Step		3-Step		5-Step
Nominal CCT	Min	Тур	Group	Flux (lm) @ 85 °C	Flux (Im) @ 25 °C**	Group	Order Code	Group	Order Code	Group	Order Code
			B4	410	453		CXB1304-0000- 000C0HB435H		CXB1304-0000- 000C0HB435G		
	80		C2	440	486	35H	CXB1304-0000- 000C0HC235H	35G	CXB1304-0000- 000C0HC235G		
			C4	475	525		CXB1304-0000- 000C0HC435H		CXB1304-0000- 000C0HC435G		
3500 K			A4	355	392		CXB1304-0000- 000C0UA435H		CXB1304-0000- 000C0UA435G		
	90	92	B2	380	420	35H	CXB1304-0000- 000C0UB235H	35G	CXB1304-0000- 000C0UB235G		
	50	52	B4	410	453	5511	CXB1304-0000- 000C0UB435H	550	CXB1304-0000- 000C0UB435G		
			C2	440	486		CXB1304-0000- 000C0UC235H		CXB1304-0000- 000C0UC235G		
			B4	410	453		CXB1304-0000- 000C0HB430H		CXB1304-0000- 000C0HB430G		
	80		C2	440	486	30H	CXB1304-0000- 000C0HC230H	30G	CXB1304-0000- 000C0HC230G		
3000 K			C4	475	525		CXB1304-0000- 000C0HC430H		CXB1304-0000- 000C0HC430G		
5000 K			A4	355	392		CXB1304-0000- 000C0UA430H		CXB1304-0000- 000C0UA430G		
	90	92	B2	380	420	30H	CXB1304-0000- 000C0UB230H	30G	CXB1304-0000- 000C0UB230G		
			B4	410	453		CXB1304-0000- 000C0UB430H		CXB1304-0000- 000C0UB430G		
			B4	410	453		CXB1304-0000- 000C0HB427H		CXB1304-0000- 000C0HB427G		
	80		C2	440	486	27H	CXB1304-0000- 000C0HC227H	27G	CXB1304-0000- 000C0HC227G		
2700 K			C4	475	525		CXB1304-0000- 000C0HC427H		CXB1304-0000- 000C0HC427G		
270010			A2	330	364		CXB1304-0000- 000C0UA227H		CXB1304-0000- 000C0UA227G		
	90	92	A4	355	392	27H	CXB1304-0000- 000C0UA427H	27G	CXB1304-0000- 000C0UA427G		
			B2	380	420		CXB1304-0000- 000C0UB227H		CXB1304-0000- 000C0UB227G		
2200 K	80		B2	380	420			22G	CXB1304-0000- 000C0HB222G		

Notes

- Cree LED maintains a tolerance of ±7% on flux and power measurements, ±0.005 on chromaticity (CCx, CCy) measurements and a tolerance of ±2 on CRI measurements. See the Measurements section (page 33).
- CXB1304 LED order codes specify only a minimum flux bin and not a maximum. Cree LED may ship reels in flux bins higher than the minimum specified by the order code without advance notice. Shipments will always adhere to the chromaticity bin restrictions specified by the order code.
- * For 80 CRI minimum LEDs, CRI R9 minimum is 0 with a ±2 tolerance. For 90 CRI minimum LEDs, CRI R9 typical is 60.
- ** Flux values @ 25 °C are calculated and for reference only.

7

FLUX CHARACTERISTICS, PREMIUM COLOR ORDER CODES AND BINS - 9 V (I_F = 400 mA, T_J = 85 °C)

Fidelity

	CF	RI*	Minin	num Lumin	ous Flux	Typical		2-Step	
Nominal CCT	Min	Тур	Group	Flux (lm) @ 85 °C	Flux (Im) @ 25 °C**	Luminous Flux (Im) @ 85 °C 402		Order Code	
4000 K	95	98	B2	380	420	402	L5A	CXB1304-0000-000C0ZB2L5A	
3500 K	95	98	A4	355	392	387	35H	CXB1304-0000-000C0ZA435H	
3000 K	95	98	A4	355	392	372	30H	CXB1304-0000-000C0ZA430H	
2700 K	95	98	A2	330	361	351	1 27H CXB1304-0000-000C0ZA227H		

Specialty

	С	RI	Minin	num Lumin	ous Flux	Typical		2-Step	3-Step				
Nominal CCT	Min	Тур	Group	Flux (lm) @ 85 °C	Flux (lm) @ 25 °C**	Luminous Flux (lm) @ 85 °C	Group	Order Code	Group	Order Code	Group	Order Code	
3100 K	90	92	B4	410	453	430			31Q	CXB1304-0000- 000C0UB431Q			
	80	82	C2	440	486	490	L7B	CXB1304-0000- 000C0HC2L7B					
3000 K	90	92	B4	410	453	425			30Q	CXB1304-0000- 000C0UB430Q	30U	CXB1304-0000- 000C0UB430U	
	95	98	A2	330	361	355	L7C	CXB1304-0000- 000C0ZA2L7C					

- Cree LED maintains a tolerance of ±7% on flux and power measurements, ±0.005 on chromaticity (CCx, CCy) measurements and a tolerance of ±2 on CRI measurements. See the Measurements section (page 33).
- CXB1304 LED order codes specify only a minimum flux bin and not a maximum. Cree LED may ship reels in flux bins higher than the minimum specified by the order code without advance notice. Shipments will always adhere to the chromaticity bin restrictions specified by the order code.
- * For 80 CRI minimum LEDs, CRI R9 minimum is 0 with a ±2 tolerance. For 90 CRI minimum LEDs, CRI R9 typical is 60.
- ** Flux values @ 25 °C are calculated and for reference only.

FLUX CHARACTERISTICS, EASYWHITE[®] ORDER CODES AND BINS - 18 V (I_F = 200 mA, T_J = 85 °C)

The following table provides order codes for XLamp CXB1304 LEDs. For a complete description of the order code nomenclature, please see the Bin and Order Code Formats section (page 30).

	CF	RI *	Minim	num Lumino	m Luminous Flux		2-Step		3-Step		5-Step
Nominal CCT	Min	Тур	Group	Flux (lm) @ 85 °C	Flux (Im) @ 25 °C**	Group	Order Code	Group	Order Code	Group	Order Code
			C4	475	525						CXB1304-0000- 000F0BC465E
	70		D2	510	563					65E	CXB1304-0000- 000F0BD265E
6500 K			D4	550	607						CXB1304-0000- 000F0BD465E
0300 K			C2	440	486						CXB1304-0000- 000F0HC265E
	80		C4	475	525					65E	CXB1304-0000- 000F0HC465E
			D2	510	563						CXB1304-0000- 000F0HD265E
			C4	475	525						CXB1304-0000- 000F0BC457E
	70		D2	510	563					57E	CXB1304-0000- 000F0BD257E
5700 K			D4	550	607						CXB1304-0000- 000F0BD457E
5700 K			C2	440	486						CXB1304-0000- 000F0HC257E
	80		C4	475	525					57E	CXB1304-0000- 000F0HC457E
			D2	510	563						CXB1304-0000- 000F0HD257E

Notes

- Cree LED maintains a tolerance of ±7% on flux and power measurements, ±0.005 on chromaticity (CCx, CCy) measurements and a tolerance of ±2 on CRI measurements. See the Measurements section (page 33).
- CXB1304 LED order codes specify only a minimum flux bin and not a maximum. Cree LED may ship reels in flux bins higher than the minimum specified by the order code without advance notice. Shipments will always adhere to the chromaticity bin restrictions specified by the order code.
- * For 80 CRI minimum LEDs, CRI R9 minimum is 0 with a ±2 tolerance. For 90 CRI minimum LEDs, CRI R9 typical is 60.
- ** Flux values @ 25 °C are calculated and for reference only.

9



	CF	81*	Minim	num Lumino	ous Flux		2-Step		3-Step		5-Step	
Nominal CCT	Min	Тур	Group	Flux (lm) @ 85 °C	Flux (lm) @ 25 °C**	Group	Order Code	Group	Order Code	Group	Order Code	
			C4	475	525						CXB1304-0000- 000F0BC450E	
	70		D2	510	563					50E	CXB1304-0000- 000F0BD250E	
			D4	550	607						CXB1304-0000- 000F0BD450E	
			C2	440	486				CXB1304-0000- 000F0HC250G		CXB1304-0000- 000F0HC250E	
5000 K	80		C4	475	525			50G	CXB1304-0000- 000F0HC450G	50E	CXB1304-0000- 000F0HC450E	
			D2	510	563				CXB1304-0000- 000F0HD250G			
			B4	410	453				CXB1304-0000- 000F0UB450G			
	90	92	C2	440	486			50G	CXB1304-0000- 000F0UC250G			
			C4	475	525				CXB1304-0000- 000F0UC450G			
			C4	475	525						CXB1304-0000- 000F0BC440E	
	70		D2	510	563					40E	CXB1304-0000- 000F0BD240E	
			D4	550	607						CXB1304-0000- 000F0BD440E	
			C2	440	486		CXB1304-0000- 000F0HC240H		CXB1304-0000- 000F0HC240G			
4000 K	80		C4	475	525	40H	CXB1304-0000- 000F0HC440H	40G	CXB1304-0000- 000F0HC440G			
			D2	510	563		CXB1304-0000- 000F0HD240H		CXB1304-0000- 000F0HD240G			
			B2	380	420		CXB1304-0000- 000F0UB240H		CXB1304-0000- 000F0UB240G			
	90 92	90 92	B4	410	453	40H	CXB1304-0000- 000F0UB440H	40G	CXB1304-0000- 000F0UB440G			
		50 92	90 92	90 92	C2	440	486		CXB1304-0000- 000F0UC240H		CXB1304-0000- 000F0UC240G	

FLUX CHARACTERISTICS, EASYWHITE[®] ORDER CODES AND BINS - 18 V (I_F = 200 mA, T_J = 85 °C) - CONTINUED

- Cree LED maintains a tolerance of ±7% on flux and power measurements, ±0.005 on chromaticity (CCx, CCy) measurements and a tolerance of ±2 on CRI measurements. See the Measurements section (page 33).
- CXB1304 LED order codes specify only a minimum flux bin and not a maximum. Cree LED may ship reels in flux bins higher than the minimum specified by the order code without advance notice. Shipments will always adhere to the chromaticity bin restrictions specified by the order code.
- * For 80 CRI minimum LEDs, CRI R9 minimum is 0 with a ±2 tolerance. For 90 CRI minimum LEDs, CRI R9 typical is 60.
- ** Flux values @ 25 °C are calculated and for reference only.



FLUX CHARACTERISTICS, EASYWHITE[®] ORDER CODES AND BINS - 18 V ($I_F = 200 \text{ mA}, T_J = 85 \text{ °C}$) - CONTINUED

	CF	{ *	Minin	num Lumino	ous Flux		2-Step		3-Step		5-Step
Nominal CCT	Min	Тур	Group	Flux (lm) @ 85 °C	Flux (Im) @ 25 °C**	Group	Order Code	Group	Order Code	Group	Order Code
			В4	410	453		CXB1304-0000- 000F0HB435H		CXB1304-0000- 000F0HB435G		
	80		C2	440	486	35H	CXB1304-0000- 000F0HC235H	35G	CXB1304-0000- 000F0HC235G		
			C4	475	525		CXB1304-0000- 000F0HC435H		CXB1304-0000- 000F0HC435G		
3500 K			A4	355	392		CXB1304-0000- 000F0UA435H		CXB1304-0000- 000F0UA435G		
	90	92	B2	380	420	35H	CXB1304-0000- 000F0UB235H	35G	CXB1304-0000- 000F0UB235G		
	90	92	B4	410	453	300	CXB1304-0000- 000F0UB435H	300	CXB1304-0000- 000F0UB435G		
			C2	440	486		CXB1304-0000- 000F0UC235H		CXB1304-0000- 000F0UC235G		
			B4	410	453		CXB1304-0000- 000F0HB430H		CXB1304-0000- 000F0HB430G		
	80		C2	440	486	30H	CXB1304-0000- 000F0HC230H	30G	CXB1304-0000- 000F0HC230G		
3000 K			C4	475	525		CXB1304-0000- 000F0HC430H		CXB1304-0000- 000F0HC430G		
3000 K			A4	355	392		CXB1304-0000- 000F0UA430H		CXB1304-0000- 000F0UA430G		
	90	92	B2	380	420	30H	CXB1304-0000- 000F0UB230H	30G	CXB1304-0000- 000F0UB230G		
			B4	410	453		CXB1304-0000- 000F0UB430H		CXB1304-0000- 000F0UB430G		
			B4	410	453		CXB1304-0000- 000F0HB427H		CXB1304-0000- 000F0HB427G		
	80		C2	440	486	27H	CXB1304-0000- 000F0HC227H	27G	CXB1304-0000- 000F0HC227G		
2700 K			C4	475	525		CXB1304-0000- 000F0HC427H		CXB1304-0000- 000F0HC427G		
2700 K			A2	330	364		CXB1304-0000- 000F0UA227H		CXB1304-0000- 000F0UA227G		
	90	92	A4	355	392	27H	CXB1304-0000- 000F0UA427H	27G	CXB1304-0000- 000F0UA427G		
			B2	380	420		CXB1304-0000- 000F0UB227H		CXB1304-0000- 000F0UB227G		
2200 K	80		B2	380	420			22G	CXB1304-0000- 000F0HB222G		

- Cree LED maintains a tolerance of ±7% on flux and power measurements, ±0.005 on chromaticity (CCx, CCy) measurements and a tolerance of ±2 on CRI measurements. See the Measurements section (page 33).
- CXB1304 LED order codes specify only a minimum flux bin and not a maximum. Cree LED may ship reels in flux bins higher than the minimum specified by the order code without advance notice. Shipments will always adhere to the chromaticity bin restrictions specified by the order code.
- * For 80 CRI minimum LEDs, CRI R9 minimum is 0 with a ±2 tolerance. For 90 CRI minimum LEDs, CRI R9 typical is 60.
- ** Flux values @ 25 °C are calculated and for reference only.

FLUX CHARACTERISTICS, PREMIUM COLOR ORDER CODES AND BINS - 18 V (I_F = 200 mA, T_J = 85 °C)

Fidelity

	CF	RI *	Minin	num Lumin	ous Flux	Typical		2-Step		
Nominal CCT	Min	Тур	Group	Flux (lm) @ 85 °C	Flux (Im) @ 25 °C**	Luminous Flux (lm) @ 85 °C	Group	Order Code		
4000 K	95	98	B2	380	420	402	2 L5A CXB1304-0000-000F0ZB2L5A			
3500 K	95	98	A4	355	392	387	35H	CXB1304-0000-000F0ZA435H		
3000 K	95	98	A4	355	392	372	30H	CXB1304-0000-000F0ZA430H		
2700 K	95	98	A2	330	361	351	27H CXB1304-0000-000F0ZA227H			

Specialty

	С	RI	Minin	num Lumin	ous Flux	Typical				3-Step					
Nominal CCT	Min	Тур	Group	Flux (lm) @ 85 °C	Flux (lm) @ 25 °C**	Luminous Flux (lm) @ 85 °C	Group	Order Code	Group	Order Code	Group	Order Code			
3100 K	90	92	B4	410	453	430			31Q	CXB1304-0000- 000F0UB431Q					
	80	82	C2	440	486	490	L7B	CXB1304-0000- 000F0HC2L7B							
3000 K	90	92	B4	410	453	425			30Q	CXB1304-0000- 000F0UB430Q	30U	CXB1304-0000- 000F0UB430U			
	95	98	A2	330	361	355	L7C	CXB1304-0000- 000F0ZA2L7C							

- Cree LED maintains a tolerance of ±7% on flux and power measurements, ±0.005 on chromaticity (CCx, CCy) measurements and a tolerance of ±2 on CRI measurements. See the Measurements section (page 33).
- CXB1304 LED order codes specify only a minimum flux bin and not a maximum. Cree LED may ship reels in flux bins higher than the minimum specified by the order code without advance notice. Shipments will always adhere to the chromaticity bin restrictions specified by the order code.
- * For 80 CRI minimum LEDs, CRI R9 minimum is 0 with a ±2 tolerance. For 90 CRI minimum LEDs, CRI R9 typical is 60.
- ** Flux values @ 25 °C are calculated and for reference only.

FLUX CHARACTERISTICS, EASYWHITE® ORDER CODES AND BINS - 36 V (I_F = 100 mA, T_J = 85 °C)

The following table provides order codes for XLamp CXB1304 LEDs. For a complete description of the order code nomenclature, please see the Bin and Order Code Formats section (page 30).

	CF	{ *	Minim	num Lumino	ous Flux		2-Step		3-Step	5-Step	
Nominal CCT	Min	Тур	Group	Flux (lm) @ 85 °C	Flux (Im) @ 25 °C**	Group	Order Code	Group	Order Code	Group	Order Code
			C4	475	525						CXB1304-0000- 000N0BC465E
	70		D2	510	563					65E	CXB1304-0000- 000N0BD265E
6500 K			D4	550	607						CXB1304-0000- 000N0BD465E
0500 K			C2	440	486						CXB1304-0000- 000N0HC265E
	80		C4	475	525					65E	CXB1304-0000- 000N0HC465E
			D2	510	563						CXB1304-0000- 000N0HD265E
			C4	475	525						CXB1304-0000- 000N0BC457E
	70		D2	510	563					57E	CXB1304-0000- 000N0BD257E
5700 K			D4	550	607						CXB1304-0000- 000N0BD457E
5700 K			C2	440	486						CXB1304-0000- 000N0HC257E
	80	C4	475	525					57E	CXB1304-0000- 000N0HC457E	
			D2	510	563						CXB1304-0000- 000N0HD257E

- Cree LED maintains a tolerance of ±7% on flux and power measurements, ±0.005 on chromaticity (CCx, CCy) measurements and a tolerance of ±2 on CRI measurements. See the Measurements section (page 33).
- CXB1304 LED order codes specify only a minimum flux bin and not a maximum. Cree LED may ship reels in flux bins higher than the minimum specified by the order code without advance notice. Shipments will always adhere to the chromaticity bin restrictions specified by the order code.
- * For 80 CRI minimum LEDs, CRI R9 minimum is 0 with a ±2 tolerance. For 90 CRI minimum LEDs, CRI R9 typical is 60.
- ** Flux values @ 25 °C are calculated and for reference only.



	CF	RI*	Minim	num Lumino	ous Flux		2-Step		3-Step		5-Step
Nominal CCT	Min	Тур	Group	Flux (lm) @ 85 °C	Flux (lm) @ 25 °C**	Group	Order Code	Group	Order Code	Group	Order Code
			C4	475	525						CXB1304-0000- 000N0BC450E
	70		D2	510	563					50E	CXB1304-0000- 000N0BD250E
			D4	550	607						CXB1304-0000- 000N0BD450E
	5000 K 80		C2	440	486				CXB1304-0000- 000N0HC250G		CXB1304-0000- 000N0HC250E
5000 K			C4	475	525			50G	CXB1304-0000- 000N0HC450G	50E	CXB1304-0000- 000N0HC450E
			D2	510	563				CXB1304-0000- 000N0HD250G		
	90 92	92	B4	410	453				CXB1304-0000- 000N0UB450G		
			C2	440	486			50G	CXB1304-0000- 000N0UC250G		
			C4	475	525				CXB1304-0000- 000N0UC450G		
			C4	475	525						CXB1304-0000- 000N0BC440E
	70		D2	510	563					40E	CXB1304-0000- 000N0BD240E
			D4	550	607						CXB1304-0000- 000N0BD440E
			C2	440	486		CXB1304-0000- 000N0HC240H		CXB1304-0000- 000N0HC240G		
4000 K	80		C4	475	525	40H	CXB1304-0000- 000N0HC440H	40G	CXB1304-0000- 000N0HC440G		
			D2	510	563		CXB1304-0000- 000N0HD240H		CXB1304-0000- 000N0HD240G		
			B2	380	420		CXB1304-0000- 000N0UB240H		CXB1304-0000- 000N0UB240G		
	90	92	B4	410	453	40H	CXB1304-0000- 000N0UB440H	40G	CXB1304-0000- 000N0UB440G		
			C2	440	486		CXB1304-0000- 000N0UC240H		CXB1304-0000- 000N0UC240G		

FLUX CHARACTERISTICS, EASYWHITE[®] ORDER CODES AND BINS - 36 V (I_F = 100 mA, T_J = 85 °C) - CONTINUED

- Cree LED maintains a tolerance of ±7% on flux and power measurements, ±0.005 on chromaticity (CCx, CCy) measurements and a tolerance of ±2 on CRI measurements. See the Measurements section (page 33).
- CXB1304 LED order codes specify only a minimum flux bin and not a maximum. Cree LED may ship reels in flux bins higher than the minimum specified by the order code without advance notice. Shipments will always adhere to the chromaticity bin restrictions specified by the order code.
- * For 80 CRI minimum LEDs, CRI R9 minimum is 0 with a ±2 tolerance. For 90 CRI minimum LEDs, CRI R9 typical is 60.
- ** Flux values @ 25 °C are calculated and for reference only.



FLUX CHARACTERISTICS, EASYWHITE[®] ORDER CODES AND BINS - 36 V ($I_F = 100 \text{ mA}, T_J = 85 \text{ °C}$) - CONTINUED

	CF	RI*	Minin	num Lumino	ous Flux		2-Step		3-Step		5-Step
Nominal CCT	Min	Тур	Group	Flux (lm) @ 85 °C	Flux (Im) @ 25 °C**	Group	Order Code	Group	Order Code	Group	Order Code
			B4	410	453		CXB1304-0000- 000N0HB435H		CXB1304-0000- 000N0HB435G		
	80		C2	440	486	35H	CXB1304-0000- 000N0HC235H	35G	CXB1304-0000- 000N0HC235G		
			C4	475	525		CXB1304-0000- 000N0HC435H		CXB1304-0000- 000N0HC435G		
3500 K	00 K		A4	355	392		CXB1304-0000- 000N0UA435H		CXB1304-0000- 000N0UA435G		
	90	92	B2	380	420	35H	CXB1304-0000- 000N0UB235H	35G	CXB1304-0000- 000N0UB235G		
	90	92	B4	410	453	300	CXB1304-0000- 000N0UB435H	300	CXB1304-0000- 000N0UB435G		
			C2	440	486		CXB1304-0000- 000N0UC235H		CXB1304-0000- 000N0UC235G		
			B4	410	453		CXB1304-0000- 000N0HB430H		CXB1304-0000- 000N0HB430G		
	80		C2	440	486	30H	CXB1304-0000- 000N0HC230H	30G	CXB1304-0000- 000N0HC230G		
3000 K			C4	475	525		CXB1304-0000- 000N0HC430H		CXB1304-0000- 000N0HC430G		
3000 K			A4	355	392		CXB1304-0000- 000N0UA430H		CXB1304-0000- 000N0UA430G		
	90	92	B2	380	420	30H	CXB1304-0000- 000N0UB230H	30G	CXB1304-0000- 000N0UB230G		
			B4	410	453		CXB1304-0000- 000N0UB430H		CXB1304-0000- 000N0UB430G		
			B4	410	453		CXB1304-0000- 000N0HB427H		CXB1304-0000- 000N0HB427G		
	80		C2	440	486	27H	CXB1304-0000- 000N0HC227H	27G	CXB1304-0000- 000N0HC227G		
2700 K			C4	475	525		CXB1304-0000- 000N0HC427H		CXB1304-0000- 000N0HC427G		
2700 1			A2	330	364		CXB1304-0000- 000N0UA227H		CXB1304-0000- 000N0UA227G		
	90	92	A4	355	392	27H	CXB1304-0000- 000N0UA427H	27G	CXB1304-0000- 000N0UA427G		
			B2	380	420		CXB1304-0000- 000N0UB227H		CXB1304-0000- 000N0UB227G		
2200 K	80		B2	380	420			22G	CXB1304-0000- 000N0HB222G		

- Cree LED maintains a tolerance of ±7% on flux and power measurements, ±0.005 on chromaticity (CCx, CCy) measurements and a tolerance of ±2 on CRI measurements. See the Measurements section (page 33).
- CXB1304 LED order codes specify only a minimum flux bin and not a maximum. Cree LED may ship reels in flux bins higher than the minimum specified by the order code without advance notice. Shipments will always adhere to the chromaticity bin restrictions specified by the order code.
- * For 80 CRI minimum LEDs, CRI R9 minimum is 0 with a ±2 tolerance. For 90 CRI minimum LEDs, CRI R9 typical is 60.
- ** Flux values @ 25 °C are calculated and for reference only.

FLUX CHARACTERISTICS, PREMIUM COLOR ORDER CODES AND BINS - 36 V (I_F = 100 mA, T_J = 85 °C)

Fidelity

	CF	RI *	Minin	num Lumin	ous Flux	Typical		2-Step		
Nominal CCT	Min	Тур	Group	Flux (lm) @ 85 °C	Flux (Im) @ 25 °C**	Luminous Flux (lm) @ 85 °C	Croup Order Code			
4000 K	95	98	B2	380	420	402	L5A	CXB1304-0000-000N0ZB2L5A		
3500 K	95	98	A4	355	392	387	35H	CXB1304-0000-000N0ZA435H		
3000 K	95	98	A4	355	392	372	30H	CXB1304-0000-000N0ZA430H		
2700 K	95	98	A2	330	361	351	27H	CXB1304-0000-000N0ZA227H		

Specialty

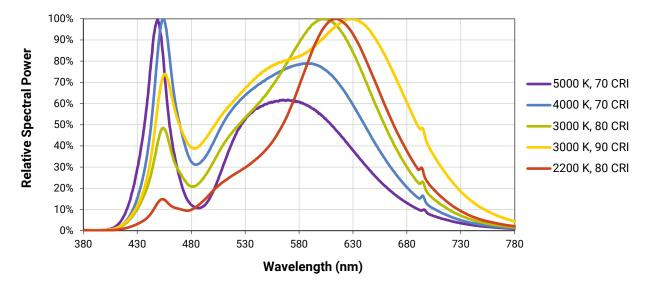
	С	RI	Minin	num Lumin	ous Flux	Typical		2-Step	3-Step			
Nominal CCT	Min	Тур	Group	Flux (lm) @ 85 °C	Flux (lm) @ 25 °C**	Luminous Flux (lm) @ 85 °C	lux (lm)	Order Code	Group	Order Code	Group	Order Code
3100 K	90	92	B4	410	453	430			31Q	CXB1304-0000- 000N0UB431Q		
	80	82	C2	440	486	490	L7B	CXB1304-0000- 000N0HC2L7B				
3000 K	90	92	B4	410	453	425			30Q	CXB1304-0000- 000N0UB430Q	30U	CXB1304-0000- 000N0UB430U
	95	98	A2	330	361	355	L7C	CXB1304-0000- 000N0ZA2L7C				

- Cree LED maintains a tolerance of ±7% on flux and power measurements, ±0.005 on chromaticity (CCx, CCy) measurements and a tolerance of ±2 on CRI measurements. See the Measurements section (page 33).
- CXB1304 LED order codes specify only a minimum flux bin and not a maximum. Cree LED may ship reels in flux bins higher than the minimum specified by the order code without advance notice. Shipments will always adhere to the chromaticity bin restrictions specified by the order code.
- * For 80 CRI minimum LEDs, CRI R9 minimum is 0 with a ±2 tolerance. For 90 CRI minimum LEDs, CRI R9 typical is 60.
- ** Flux values @ 25 °C are calculated and for reference only.



RELATIVE SPECTRAL POWER DISTRIBUTION, EASYWHITE®

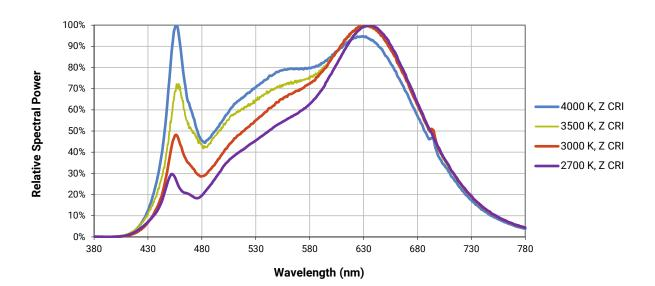
The following graph is the result of a series of pulsed measurements at 400 mA for the 9-V CXB1304 LED, 200 mA for the 18-V CXB1304 LED and T_i = 85 °C.



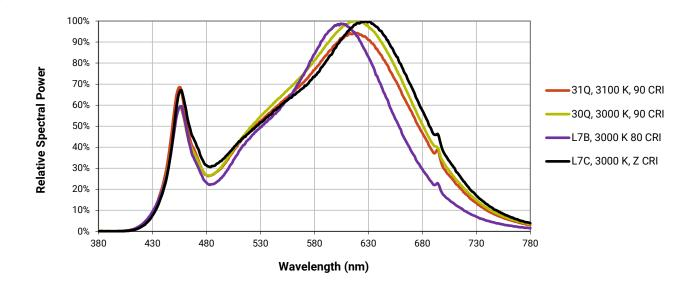
RELATIVE SPECTRAL POWER DISTRIBUTION, PREMIUM COLOR

The following graphs are the result of a series of pulsed measurements at 400 mA for the 9-V CXB1304 LED, 200 mA for the 18-V CXB1304 LED and 100 mA for the 36-V CXB1304 LED and $T_1 = 85$ °C

Fidelity

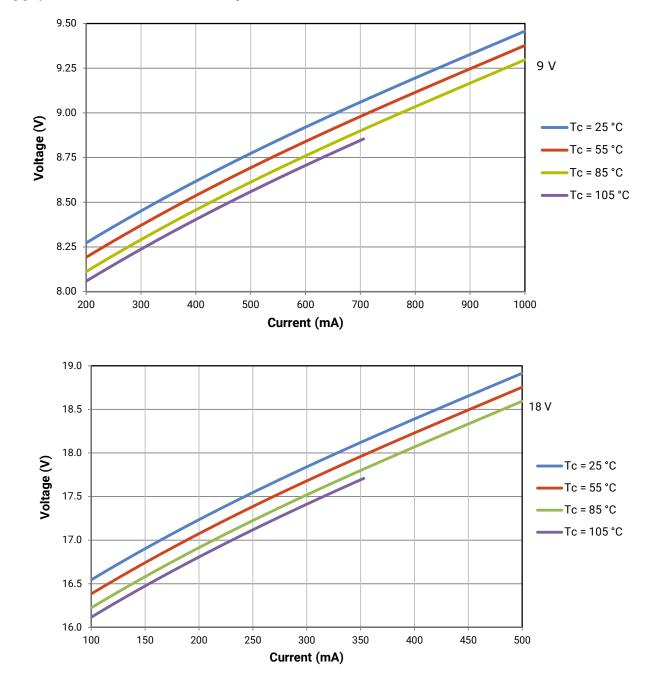


Specialty





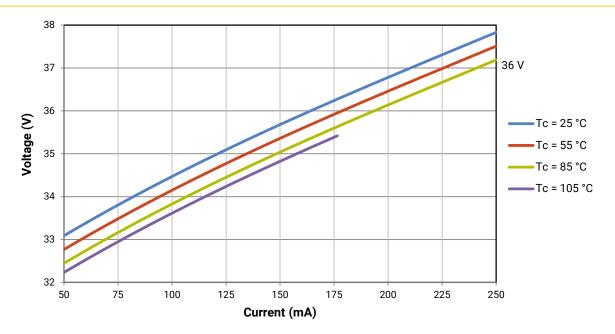
ELECTRICAL CHARACTERISTICS



The following graphs are the result of a series of steady-state measurements.



ELECTRICAL CHARACTERISTICS - CONTINUED



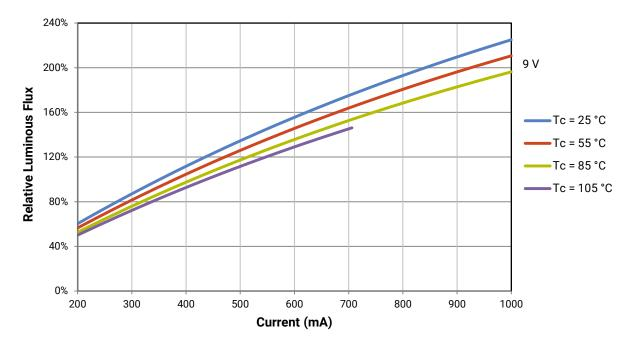


RELATIVE LUMINOUS FLUX

The relative luminous flux values provided below are the ratio of:

- · Measurements of CXB1304 at steady-state operation at the given conditions, divided by
- Flux measured during binning, which is a pulsed measurement at 400 mA at T₁ = 85 °C for the 9-V CXB1304 LED.

Using the 9-V CXB1304 LED as an example, at steady-state operation of Tc = 55 °C, $I_F = 300$ mA, the relative luminous flux ratio is 80% in the chart below. A 9-V CXB1304 LED that measures 380 lm during binning will deliver 304 lm (380 * 0.8) at steady-state operation of Tc = 55 °C, $I_F = 300$ mA.



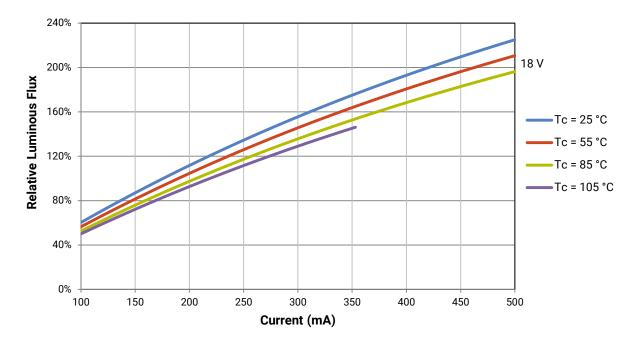


RELATIVE LUMINOUS FLUX - CONTINUED

The relative luminous flux values provided below are the ratio of:

- · Measurements of CXB1304 at steady-state operation at the given conditions, divided by
- Flux measured during binning, which is a pulsed measurement at 200 mA at T₁ = 85 °C for the 18-V CXB1304 LED.

Using the 18-V CXB1304 LED as an example, at steady-state operation of Tc = 55 °C, $I_F = 150$ mA, the relative luminous flux ratio is 80% in the chart below. An 18-V CXB1304 LED that measures 380 lm during binning will deliver 304 lm (380 * 0.8) at steady-state operation of Tc = 55 °C, $I_F = 150$ mA.



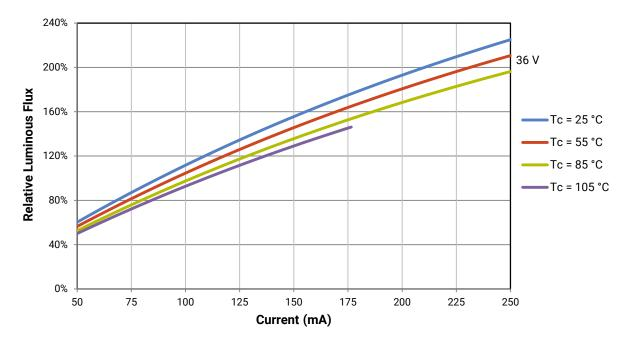


RELATIVE LUMINOUS FLUX - CONTINUED

The relative luminous flux values provided below are the ratio of:

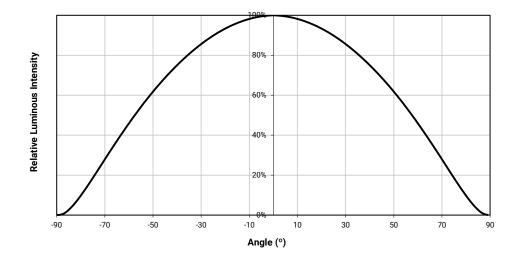
- · Measurements of CXB1304 at steady-state operation at the given conditions, divided by
- Flux measured during binning, which is a pulsed measurement at 100 mA at T₁ = 85 °C for the 36-V CXB1304 LED.

Using the 36-V CXB1304 LED as an example, at steady-state operation of Tc = 55 °C, $I_F = 75$ mA, the relative luminous flux ratio is 80% in the chart below. A 36-V CXB1304 LED that measures 380 lm during binning will deliver 304 lm (380 * 0.8) at steady-state operation of Tc = 55 °C, $I_F = 75$ mA.





TYPICAL SPATIAL DISTRIBUTION



PERFORMANCE GROUPS - BRIGHTNESS (9 V, $I_F = 400 \text{ mA}$; 18 V, $I_F = 200 \text{ mA}$; 36 V, $I_F = 100 \text{ mA}$, $T_J = 85 \text{ °C}$)

Group Code	Minimum Luminous Flux	Maximum Luminous Flux
A2	330	355
A4	355	380
B2	380	410
B4	410	440
C2	440	475
C4	475	510
D2	510	550
D4	550	590
E2	590	635

XLamp CXB1304 LEDs are tested for luminous flux and placed into one of the following bins.



PERFORMANCE GROUPS - CHROMATICITY (T_J = 85 °C)

XLamp CMB1304 LEDs are tested for chromaticity and placed into one of the regions defined by the following bounding coordinates.

EasyV	Vhite Color Ter	nperatures – 2	2-Step
Code	сст	x	у
		0.3777	0.3739
40H	4000 K	0.3797	0.3816
40H	4000 K	0.3861	0.3855
		0.3838	0.3777
		0.4022	0.3858
35H	3500 K	0.4053	0.3942
300	3300 K	0.4125	0.3977
		0.4091	0.3891
		0.4287	0.3975
30H	3000 K	0.4328	0.4064
3011	3000 K	0.4390	0.4086
		0.4347	0.3996
		0.4524	0.4048
27H	2700 K	0.4574	0.4140
2711	2700 K	0.4633	0.4154
		0.4581	0.4062

	EasyWhite Color Temperatures – 3-Step Ellipse										
Bin Code	сст	Cente	r Point	Major Axis	Minor Axis	Rotation Angle					
Bill Coue		x y		а	b	(°)					
50G	5000 K	0.3447	0.3553	0.00840	0.00312	65.0					
40G	4000 K	0.3818	0.3797	0.00939	0.00402	53.7					
35G	3500 K	0.4073	0.3917	0.00927	0.00414	54.0					
30G	3000 K	0.4338	0.4030	0.00834	0.00408	53.2					
27G	2700 K	0.4577	0.4099	0.00834	0.00420	48.5					
22G	2200 K	0.5066	0.4158	0.00980	0.00480	45.5					

	EasyWhite Color Temperatures – 5-Step Ellipse										
Bin Code	сст	Center	r Point	Major Axis	Minor Axis	Rotation Angle (°)					
Bill Code		x	у	а	b						
65E	6500 K	0.3123	0.3282	0.01110	0.00550	61.0					
57E	5700 K	0.3287	0.3417	0.01230	0.00600	72.0					
50E	5000 K	0.3447	0.3553	0.01400	0.00520	65.0					
40E	4000 K	0.3818	0.3797	0.01565	0.00670	53.7					

© 2015-2021 Cree LED. The information in this document is subject to change without notice. Cree[®] and the Cree logo are registered trademarks, and the Cree LED logo is a trademark, of Wolfspeed, Inc. XLamp[®] and EasyWhite[®] are registered trademarks of Cree LED. UL[®] and the UL logo are registered trademarks of UL LLC.

PREMIUM COLOR PERFORMANCE GROUPS - CHROMATICITY (T_J = 85 °C)

XLamp CXB1304 LEDs are tested for chromaticity and placed into one of the regions defined by the following bounding coordinates.

Fidelity

EasyV	Vhite Color Ter	nperatures – 2	2-Step
Code	сст	x	у
		0.3764	0.3711
L5A	4000 K	0.3784	0.3787
LSA	4000 K	0.3847	0.3826
		0.3825	0.3748
		0.4022	0.3858
35H	3500 K	0.4053	0.3942
301	3000 K	0.4125	0.3977
		0.4091	0.3891
		0.4287	0.3975
30H	3000 K	0.4328	0.4064
30H	3000 K	0.4390	0.4086
		0.4347	0.3996
		0.4524	0.4048
0711	0700 1/	0.4574	0.4140
27H	2700 K	0.4633	0.4154
		0.4581	0.4062

EasyV	EasyWhite Color Temperatures – 2-Step								
Code	сст	x	у						
		0.4263	0.3848						
L7B	3000 K	0.4296	0.3916						
L/B	3000 K	0.4361	0.3938						
		0.4326	0.3868						
		0.4192	0.3754						
L7C	3000 K	0.4224	0.3823						
L/C	3000 K	0.4291	0.3847						
		0.4257	0.3777						

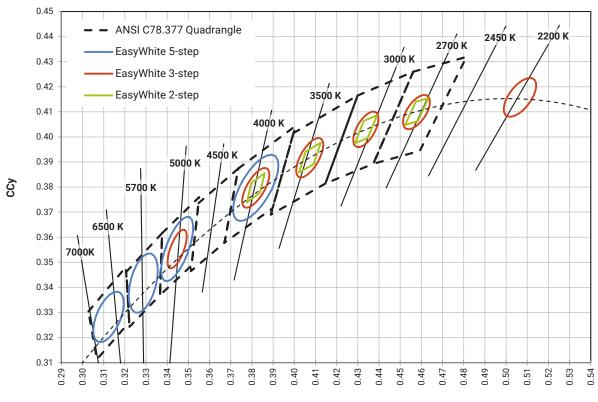
	EasyWhite Color Temperatures – 3-Step Ellipse									
Bin Code CCT		Cente	r Point	Major Axis	Minor Axis	Rotation Angle				
Bill Code		x	у	а	b	(°)				
31Q	3100 K	0.4236	0.3888	0.00848	0.00455	50.3				
30Q	3000 K	0.4305	0.3935	0.00834	0.00408	53.2				
30U	3000 K	0.4274	0.3837	0.00834	0.00408	53.2				

Specialty

© 2015-2021 Cree LED. The information in this document is subject to change without notice. Cree® and the Cree logo are registered trademarks, and the Cree LED logo is a trademark, of Wolfspeed, Inc. XLamp® and EasyWhite® are registered trademarks of Cree LED. UL® and the UL logo are registered trademarks of UL LLC.



EASYWHITE® BINS PLOTTED ON THE 1931 CIE COLOR SPACE (T₁ = 85 °C)

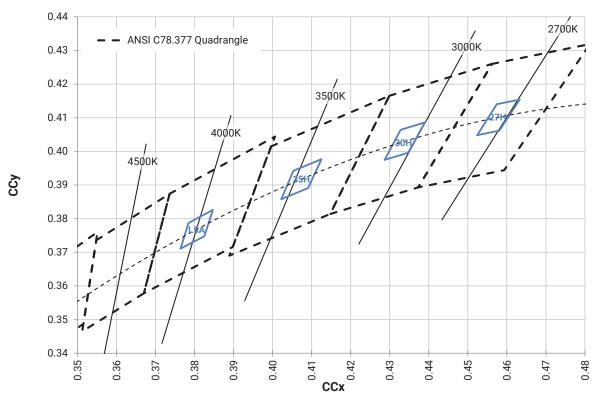


CCx



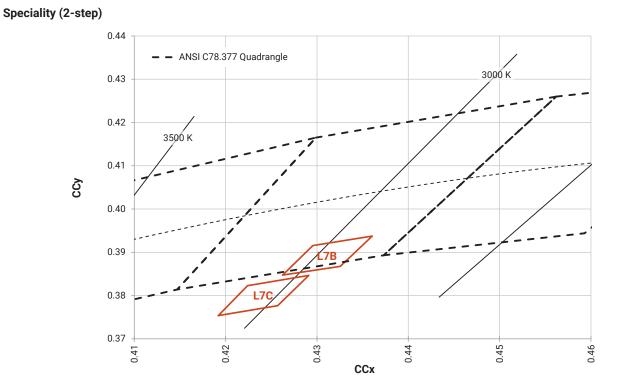
PREMIUM COLOR BINS PLOTTED ON THE 1931 CIE COLOR SPACE (T₁ = 85 °C)

Fidelity (2-step)

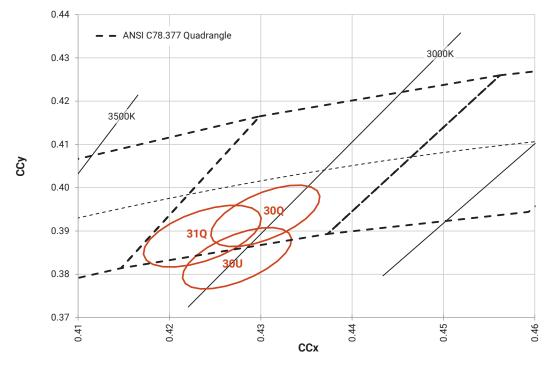




PREMIUM COLOR BINS PLOTTED ON THE 1931 CIE COLOR SPACE (T_J = 85 °C) - CONTINUED



Speciality (3-step)

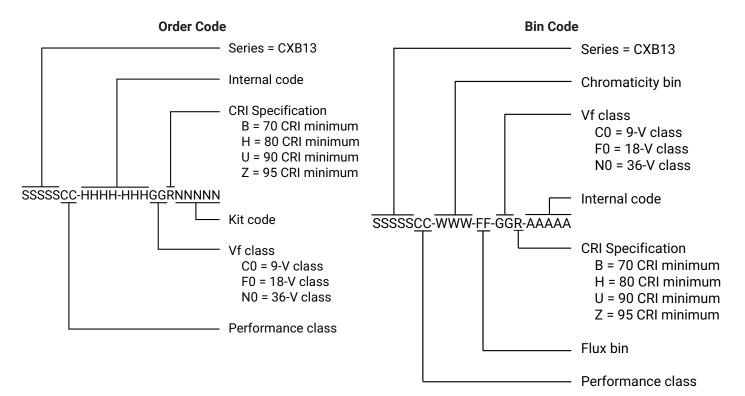


© 2015-2021 Cree LED. The information in this document is subject to change without notice. Cree® and the Cree logo are registered trademarks, and the Cree LED logo is a trademark, of Wolfspeed, Inc. XLamp® and EasyWhite® are registered trademarks of Cree LED. UL® and the UL logo are registered trademarks of UL LLC.

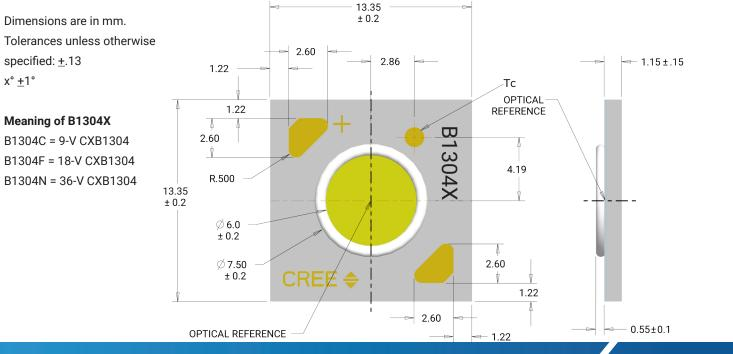


BIN AND ORDER CODE FORMATS

Bin codes and order codes are configured as follows:



MECHANICAL DIMENSIONS



© 2015-2021 Cree LED. The information in this document is subject to change without notice. Cree[®] and the Cree logo are registered trademarks, and the Cree LED logo is a trademark, of Wolfspeed, Inc. XLamp[®] and EasyWhite[®] are registered trademarks of Cree LED. UL[®] and the UL logo are registered trademarks of UL LLC.

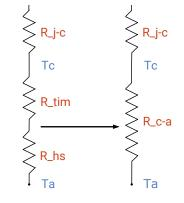
CLD-DS116 REV 9A 30

THERMAL DESIGN

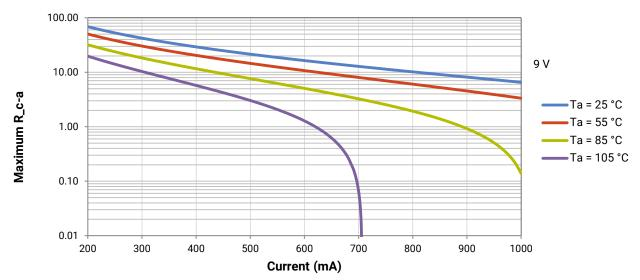
The CXB family of LED arrays can include over a hundred different LED die inside one package, and thus over a hundred different junction temperatures (T_j). Cree LED has intentionally removed junction-temperature-based operating limits and replaced the commonplace maximum T_j calculations with maximum ratings based on forward current (I_F) and case temperature (Tc). No additional calculations are required to ensure that the CXB LED is being operated within its designed limits. LES temperature measurement provides additional verification of good thermal design. Please refer to page 3 for the Operating Limit specifications.

There is no need to calculate for T_J inside the package, as the thermal management design process, specifically from T_{sP} to ambient (T_a), remains identical to any other LED component. For more information on thermal management of XLamp LEDs, please refer to the Thermal Management application note. For CXB soldering recommendations and more information on thermal interface materials (TIM), LES temperature measurement, and connection methods, please refer to the XLamp CX Family LEDs soldering and handling document. The CX Family LED Design Guide provides basic information on the requirements to use XLamp CXB LEDs successfully in luminaire designs.

To keep the CXB1304 LED at or below the maximum rated Tc, the case to ambient temperature thermal resistance (R_c-a) must be at or below the maximum R_c-a value shown on the following graphs, depending on the operating environment. The y-axis in each graph is a base 10 logarithmic scale.

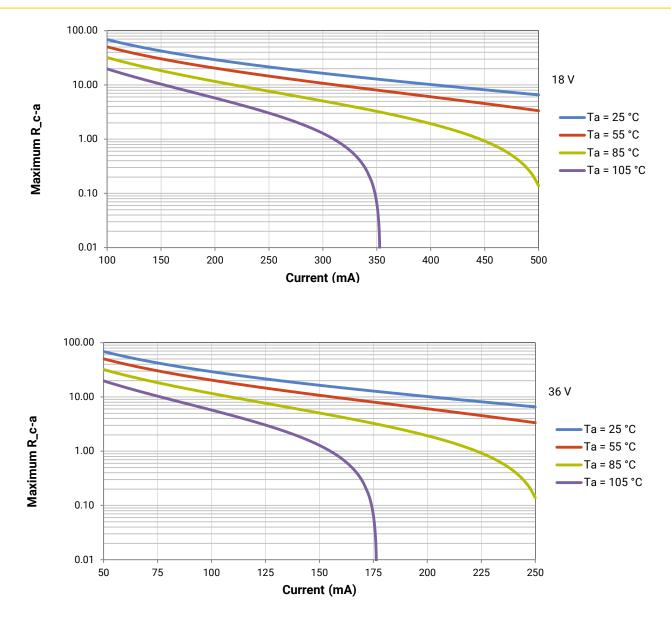


As the figure at right shows, the R_c-a value is the sum of the thermal resistance of the TIM (R_tim) plus the thermal resistance of the heat sink (R_hs).





THERMAL DESIGN - CONTINUED



NOTES

Measurements

The luminous flux, radiant power, chromaticity, forward voltage and CRI measurements in this document are binning specifications only and solely represent product measurements as of the date of shipment. These measurements will change over time based on a number of factors that are not within Cree LED's control and are not intended or provided as operational specifications for the products. Calculated values are provided for informational purposes only and are not intended or provided as specifications.

Pre-Release Qualification Testing

Please read the LED Reliability Overview for details of the qualification process Cree LED applies to ensure long-term reliability for XLamp LEDs and details of Cree LED's pre-release qualification testing for XLamp LEDs.

Lumen Maintenance

Cree LED now uses standardized IES LM-80-08 and TM-21-11 methods for collecting long-term data and extrapolating LED lumen maintenance. For information on the specific LM-80 data sets available for this LED, refer to the public LM-80 results document.

Please read the Long-Term Lumen Maintenance application note for more details on Cree LED's lumen maintenance testing and forecasting. Please read the Thermal Management application note for details on how thermal design, ambient temperature, and drive current affect the LED junction temperature.

RoHS Compliance

The levels of RoHS restricted materials in this product are below the maximum concentration values (also referred to as the threshold limits) permitted for such substances, or are used in an exempted application, in accordance with EU Directive 2011/65/EC (RoHS2), as implemented January 2, 2013. RoHS Declarations for this product can be obtained from your Cree LED representative or from the Product Ecology section of the Cree LED website.

REACh Compliance

REACh substances of very high concern (SVHCs) information is available for this product. Since the European Chemical Agency (ECHA) has published notice of their intent to frequently revise the SVHC listing for the foreseeable future, please contact a Cree LED representative to insure you get the most up-to-date REACh Declaration. REACh banned substance information (REACh Article 67) is also available upon request.

UL® Recognized Component

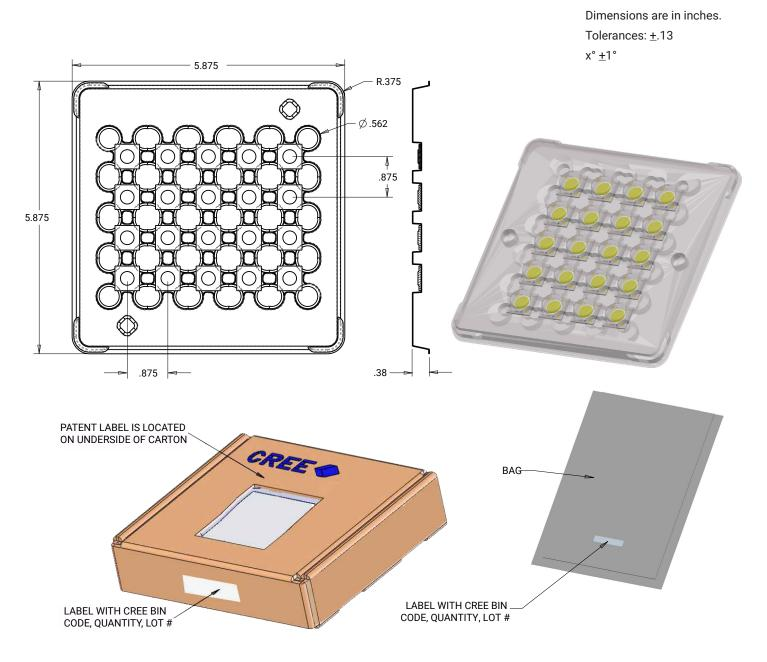
This product meets the requirements to be considered a UL Recognized Component with Level 4 enclosure consideration. The LED package or a portion thereof has been investigated as a fire and electrical enclosure per ANSI/UL 8750.

Vision Advisory

WARNING: Do not look at an exposed lamp in operation. Eye injury can result. For more information about LEDs and eye safety, please refer to the LED Eye Safety application note.

PACKAGING

CXB1304 LEDs are packaged in trays of 20. Five trays are sealed in an anti-static bag and placed inside a carton, for a total of 100 LEDs per carton. Each carton contains 100 LEDs from the same performance bin.



CLD-DS116 REV 9A 34