XLamp[®] MHB-B LEDs



PRODUCT DESCRIPTION

The XLamp[®] MHB-B LED is a new • high-power LED that enables a more • effective way to lower system costs for high lumen lighting applications, such as • high-bay, roadway and outdoor area, than • mid-power LEDs.

Leveraging key elements of Cree LED's SC5 • Technology[®] Platform, the ceramic MHB-B • LEDs combine high light output, high • efficacy and high reliability to enable high • lumen LED designs that are not possible with mid-power LEDs.

The MHB-B LED delivers higher LPW than the MHB-A LED in the same 5 mm x 5 mm package, allowing lighting manufacturers to quickly increase performance for existing MHB designs without any additional investment.

FEATURES

- Flexible 9-V, 18-V or 36-V options
- Maximum drive current: 700 mA (9 V), 350 mA (18 V), 175 mA (36 V)
- Viewing angle: 115°
- Available in 70-CRI, 80-CRI and 90-CRI options
- Unlimited floor life at ≤ 30 °C/85% RH
- Reflow solderable JEDEC J-STD-020C
- Electrically neutral thermal path
- RoHS and REACh compliant
- UL[®] recognized component (E349212)

TABLE OF CONTENTS

Characteristics 2
Flux Characteristics, EasyWhite® Order
Codes and Bins - 9 V 3
Flux Characteristics, EasyWhite® Order
Codes and Bins - 18 V 6
Flux Characteristics, EasyWhite® Order
Codes and Bins - 36 V 9
Relative Spectral Power Distribution
Relative Flux vs. Junction Temperature 12
Electrical Characteristics13
Relative Flux vs. Current 14
Relative Chromaticity vs. Current16
Relative Chromaticity vs. Temperature 17
Typical Spatial Distribution17
Thermal Design18
Performance Groups – Luminous Flux 19
Thermal Design - Continued19
Performance Groups – Chromaticity
Standard White Chromaticity Regions
Plotted on the 1931 CIE Curve 21
Bin and Order Code Formats22
Reflow Soldering Characteristics23
Notes
Mechanical Dimensions 26
Tape and Reel27
Packaging28

Cree LED / 4400 Silicon Drive / Durham, NC 27703 USA / +1.919.313.5330 / www.cree-led.com

© 2016-2022 Cree LED. The information in this document is subject to change without notice. Cree[®] and the Cree logo are registered trademarks, and the Cree LED logo is a trademark, of Wolfspeed, Inc. XLamp[®], EasyWhite[®] and SC5 Technology[®] are registered trademarks of Cree LED. UL[®] and the UL logo are registered trademarks of UL LLC.

CHARACTERISTICS

Characteristics	Unit	Minimum	Typical	Maximum
Thermal resistance, junction to solder point	°C/W		4.0	
Viewing angle (FWHM)	degrees		115	
Temperature coefficient of voltage (9 V)	mV/°C		-4	
Temperature coefficient of voltage (18 V)	mV/°C		-8	
Temperature coefficient of voltage (36 V)	mV/°C		-16	
ESD withstand voltage (HBM per Mil-Std-883D)	V			8000
DC forward current (9 V)	mA			700
DC forward current (18 V)	mA			350
DC forward current (36 V)	mA			175
Reverse current	mA			0.1
Forward voltage (9 V, @ 480 mA, 85 °C)	V		8.54	
Forward voltage (9 V, @ 480 mA, 25 °C)	V			9
Forward voltage (18 V, @ 240 mA, 85 °C)	V		17.1	
Forward voltage (18 V, @ 240 mA, 25 °C)	V			18
Forward voltage (36 V, @ 120 mA, 85 °C)	V		34.2	
Forward voltage (36 V, @ 120 mA, 25 °C)	V			36
LED junction temperature	°C			150

FLUX CHARACTERISTICS, EASYWHITE® ORDER CODES AND BINS - 9 V

The following table provides order codes for XLamp MHB-B LEDs. For a complete description of the order code nomenclature, please see the Bin and Order Code Formats section (page 21).

Nominal	CRI	Minin	num Lumino @ 480 mA		2-Step		3-Step		5-Step	
ССТ	Min	Group	Flux (lm) @ 85 °C	Flux (lm) @ 25 °C*	Group	Order Code	Group	Order Code	Group	Order Code
		D4	550	609						MHBBWT-0000- 000C0BD465E
	70	E2	590	653					65E	MHBBWT-0000- 000C0BE265E
6500 K		E4	635	703						MHBBWT-0000- 000C0BE465E
0500 K		D2	510	565						MHBBWT-0000- 000C0HD265E
	80	D4	550	609					65E	MHBBWT-0000- 000C0HD465E
		E2	590	653						MHBBWT-0000- 000C0HE265E
		D4	550	609						MHBBWT-0000- 000C0BD457E
	70	E2	590	653					57E	MHBBWT-0000- 000C0BE257E
		E4	635	703						MHBBWT-0000- 000C0BE457E
5700 K		D2	510	565						MHBBWT-0000- 000C0HD257E
5700 K	80	D4	550	609					57E	MHBBWT-0000- 000C0HD457E
		E2	590	653						MHBBWT-0000- 000C0HE257E
	90	C2	440	487					57E	MHBBWT-0000- 000C0UC257E
	90	C4	475	526					572	MHBBWT-0000- 000C0UC457E

Notes

- Cree LED maintains a tolerance of ±7% on flux and power measurements, ±0.005 on chromaticity (CCx, CCy) measurements and a tolerance of ±2 on CRI measurements. See the Measurements section (page 24).
- MHB-B LED order codes specify only a minimum flux bin and not a maximum. Cree LED may ship reels in flux bins higher than the minimum specified by the order code without advance notice. Shipments will always adhere to the chromaticity bin restrictions specified by the order code.
- * Flux values @ 25 °C are calculated and for reference only.

FLUX CHARACTERISTICS, EASYWHITE® ORDER CODES AND BINS - 9 V - CONTINUED

Nominal	CRI	Minin	num Lumino @ 480 mA			2-Step		3-Step	5-Step	
ССТ	Min	Group	Flux (lm) @ 85 °C	Flux (lm) @ 25 °C*	Group	Order Code	Group	Order Code	Group	Order Code
		D4	550	609						MHBBWT-0000- 000C0BD450E
	70	E2	590	653					50E	MHBBWT-0000- 000C0BE250E
		E4	635	703						MHBBWT-0000- 000C0BE450E
5000 K		D2	510	565				MHBBWT-0000- 000C0HD250G		
3000 K	80	D4	550	609			50G	MHBBWT-0000- 000C0HD450G		
		E2	590	653				MHBBWT-0000- 000C0HE250G		
	90	C2	440	487			50G	MHBBWT-0000- 000C0UC250G		
	90	C4	475	526			500	MHBBWT-0000- 000C0UC450G		
		D4	550	609						MHBBWT-0000- 000C0BD440E
	70	E2	590	653					40E	MHBBWT-0000- 000C0BE240E
		E4	635	703						MHBBWT-0000- 000C0BE440E
4000 K		D2	510	565		MHBBWT-0000- 000C0HD240H		MHBBWT-0000- 000C0HD240G		
4000 K	80	D4	550	609	40H	MHBBWT-0000- 000C0HD440H	40G	MHBBWT-0000- 000C0HD440G		
		E2	590	653		MHBBWT-0000- 000C0HE240H		MHBBWT-0000- 000C0HE240G		
	90	C2	440	487	40H	MHBBWT-0000- 000C0UC240H	40G	MHBBWT-0000- 000C0UC240G		
	90	C4	475	526	4011	MHBBWT-0000- 000C0UC440H	400	MHBBWT-0000- 000C0UC440G		
		C4	475	526		MHBBWT-0000- 000C0HC435H		MHBBWT-0000- 000C0HC435G		
	80	D2	510	565	35H	MHBBWT-0000- 000C0HD235H	35G	MHBBWT-0000- 000C0HD235G		
3500 K		D4	550	609		MHBBWT-0000- 000C0HD435H		MHBBWT-0000- 000C0HD435G		
	90	B4	410	454	35H	MHBBWT-0000- 000C0UB435H	35G	MHBBWT-0000- 000C0UB435G		
	90	C2	440	487	0011	MHBBWT-0000- 000C0UC235H	000	MHBBWT-0000- 000C0UC235G		

Notes

- Cree LED maintains a tolerance of ±7% on flux and power measurements, ±0.005 on chromaticity (CCx, CCy) measurements and a tolerance of ±2 on CRI measurements. See the Measurements section (page 24).
- MHB-B LED order codes specify only a minimum flux bin and not a maximum. Cree LED may ship reels in flux bins higher than the minimum specified by the order code without advance notice. Shipments will always adhere to the chromaticity bin restrictions specified by the order code.
- * Flux values @ 25 °C are calculated and for reference only.

FLUX CHARACTERISTICS, EASYWHITE® ORDER CODES AND BINS - 9 V - CONTINUED

Nominal	CRI	Minin	num Lumino @ 480 m/			2-Step	3-Step		5-Step	
ССТ	Min	Group	Flux (lm) @ 85 °C	Flux (lm) @ 25 °C*	Group	Order Code	Group	Order Code	Group	Order Code
		D2	510	565						MHBBWT-0000- 000C0BD230E
	70	D4	550	609					30E	MHBBWT-0000- 000C0BD430E
		E2	590	653						MHBBWT-0000- 000C0BE230E
3000 K		C4	475	526		MHBBWT-0000- 000C0HC430H		MHBBWT-0000- 000C0HC430G		
3000 K	80	D2	510	565	30H	MHBBWT-0000- 000C0HD230H	30G	MHBBWT-0000- 000C0HD230G		
		D4	550	609		MHBBWT-0000- 000C0HD430H		MHBBWT-0000- 000C0HD430G		
	90	B4	410	454	30H	MHBBWT-0000- 000C0UB430H	30G	MHBBWT-0000- 000C0UB430G		
	90	C2	440	487	301	MHBBWT-0000- 000C0UC230H	300	MHBBWT-0000- 000C0UC230G		
		C2	440	487		MHBBWT-0000- 000C0HC227H		MHBBWT-0000- 000C0HC227G		
	80	C4	475	526	27H	MHBBWT-0000- 000C0HC427H	27G	MHBBWT-0000- 000C0HC427G		
2700 K		D2	510	565		MHBBWT-0000- 000C0HD227H		MHBBWT-0000- 000C0HD227G		
	90	B2	380	421	27H	MHBBWT-0000- 000C0UB227H	270	MHBBWT-0000- 000C0UB227G		
	90	B4	410	454	2/П	MHBBWT-0000- 000C0UB427H	27G	MHBBWT-0000- 000C0UB427G		

Notes

- Cree LED maintains a tolerance of ±7% on flux and power measurements, ±0.005 on chromaticity (CCx, CCy) measurements and a tolerance of ±2 on CRI measurements. See the Measurements section (page 24).
- MHB-B LED order codes specify only a minimum flux bin and not a maximum. Cree LED may ship reels in flux bins higher than the minimum specified by the order code without advance notice. Shipments will always adhere to the chromaticity bin restrictions specified by the order code.
- * Flux values @ 25 °C are calculated and for reference only.

FLUX CHARACTERISTICS, EASYWHITE® ORDER CODES AND BINS - 18 V

The following table provides order codes for XLamp MHB-B LEDs. For a complete description of the order code nomenclature, please see the Bin and Order Code Formats section (page 21).

Nominal	CRI	Minin	num Lumino @ 240 mA		2-Step		3-Step		5-Step	
ССТ	Min	Group	Flux (lm) @ 85 °C	Flux (lm) @ 25 °C*	Group	Order Code	Group	Order Code	Group	Order Code
		D4	550	609						MHBBWT-0000- 000F0BD465E
	70	E2	590	653					65E	MHBBWT-0000- 000F0BE265E
6500 K		E4	635	703						MHBBWT-0000- 000F0BE465E
0300 K		D2	510	565						MHBBWT-0000- 000F0HD265E
	80	D4	550	609					65E	MHBBWT-0000- 000F0HD465E
		E2	590	653						MHBBWT-0000- 000F0HE265E
		D4	550	609						MHBBWT-0000- 000F0BD457E
	70	E2	590	653					57E	MHBBWT-0000- 000F0BE257E
		E4	635	703						MHBBWT-0000- 000F0BE457E
5700 K		D2	510	565						MHBBWT-0000- 000F0HD257E
5700 K	80	D4	550	609					57E	MHBBWT-0000- 000F0HD457E
		E2	590	653						MHBBWT-0000- 000F0HE257E
	90	C2	440	487					57E	MHBBWT-0000- 000F0UC257E
	90	C4	475	526					572	MHBBWT-0000- 000F0UC457E

Notes

- Cree LED maintains a tolerance of ±7% on flux and power measurements, ±0.005 on chromaticity (CCx, CCy) measurements and a tolerance of ±2 on CRI measurements. See the Measurements section (page 24).
- MHB-B LED order codes specify only a minimum flux bin and not a maximum. Cree LED may ship reels in flux bins higher than the minimum specified by the order code without advance notice. Shipments will always adhere to the chromaticity bin restrictions specified by the order code.
- * Flux values @ 25 °C are calculated and for reference only.

FLUX CHARACTERISTICS, EASYWHITE® ORDER CODES AND BINS - 18 V - CONTINUED

Nominal	CRI	Minin	num Lumino @ 240 m/			2-Step	3-Step		5-Step	
ССТ	Min	Group	Flux (lm) @ 85 °C	Flux (lm) @ 25 °C*	Group	Order Code	Group	Order Code	Group	Order Code
		D4	550	609						MHBBWT-0000- 000F0BD450E
	70	E2	590	653					50E	MHBBWT-0000- 000F0BE250E
		E4	635	703						MHBBWT-0000- 000F0BE450E
5000 K		D2	510	565				MHBBWT-0000- 000F0HD250G		
5000 K	80	D4	550	609			50G	MHBBWT-0000- 000F0HD450G		
		E2	590	653				MHBBWT-0000- 000F0HE250G		
	90	C2	440	487			50G	MHBBWT-0000- 000F0UC250G		
	90	C4	475	526			50G	MHBBWT-0000- 000F0UC450G		
		D4	550	609						MHBBWT-0000- 000F0BD440E
	70	E2	590	653					40E	MHBBWT-0000- 000F0BE240E
		E4	635	703						MHBBWT-0000- 000F0BE440E
4000 1/		D2	510	565		MHBBWT-0000- 000F0HD240H		MHBBWT-0000- 000F0HD240G		
4000 K	80	D4	550	609	40H	MHBBWT-0000- 000F0HD440H	40G	MHBBWT-0000- 000F0HD440G		
		E2	590	653		MHBBWT-0000- 000F0HE240H		MHBBWT-0000- 000F0HE240G		
	90	C2	440	487	40H	MHBBWT-0000- 000F0UC240H	40G	MHBBWT-0000- 000F0UC240G		
	90	C4	475	526	40H	MHBBWT-0000- 000F0UC440H	406	MHBBWT-0000- 000F0UC440G		
		C4	475	526		MHBBWT-0000- 000F0HC435H		MHBBWT-0000- 000F0HC435G		
	80	D2	510	565	35H	MHBBWT-0000- 000F0HD235H	35G	MHBBWT-0000- 000F0HD235G		
3500 K		D4	550	609		MHBBWT-0000- 000F0HD435H		MHBBWT-0000- 000F0HD435G		
	90	B4	410	454	2511	MHBBWT-0000- 000F0UB435H	250	MHBBWT-0000- 000F0UB435G		
	90	C2	440	487	35H	MHBBWT-0000- 000F0UC235H	35G	MHBBWT-0000- 000F0UC235G		

Notes

- Cree LED maintains a tolerance of ±7% on flux and power measurements, ±0.005 on chromaticity (CCx, CCy) measurements and a tolerance of ±2 on CRI measurements. See the Measurements section (page 24).
- MHB-B LED order codes specify only a minimum flux bin and not a maximum. Cree LED may ship reels in flux bins higher than the minimum specified by the order code without advance notice. Shipments will always adhere to the chromaticity bin restrictions specified by the order code.
- * Flux values @ 25 °C are calculated and for reference only.

FLUX CHARACTERISTICS, EASYWHITE® ORDER CODES AND BINS - 18 V - CONTINUED

Nominal	CRI	Minin	num Lumino @ 240 m/			2-Step	3-Step		5-Step	
ССТ	Min	Group	Flux (lm) @ 85 °C	Flux (lm) @ 25 °C*	Group	Order Code	Group	Order Code	Group	Order Code
		D2	510	565						MHBBWT-0000- 000F0BD230E
	70	D4	550	609					30E	MHBBWT-0000- 000F0BD430E
		E2	590	653						MHBBWT-0000- 000F0BE230E
3000 K		C4	475	526		MHBBWT-0000- 000F0HC430H		MHBBWT-0000- 000F0HC430G		
3000 K	80	D2	510	565	30H	MHBBWT-0000- 000F0HD230H	30G	MHBBWT-0000- 000F0HD230G		
		D4	550	609		MHBBWT-0000- 000F0HD430H		MHBBWT-0000- 000F0HD430G		
	90	B4	410	454	30H	MHBBWT-0000- 000F0UB430H	30G	MHBBWT-0000- 000F0UB430G		
	90	C2	440	487	301	MHBBWT-0000- 000F0UC230H	300	MHBBWT-0000- 000F0UC230G		
		C2	440	487		MHBBWT-0000- 000F0HC227H		MHBBWT-0000- 000F0HC227G		
	80	C4	475	526	27H	MHBBWT-0000- 000F0HC427H	27G	MHBBWT-0000- 000F0HC427G		
2700 K		D2	510	565		MHBBWT-0000- 000F0HD227H		MHBBWT-0000- 000F0HD227G		
	90	B2	380	421	274	MHBBWT-0000- 000F0UB227H	270	MHBBWT-0000- 000F0UB227G		
	90	B4	410	454	27H MHBBWT-0000- 000F0UB427H 27G	276	MHBBWT-0000- 000F0UB427G			

Notes

- Cree LED maintains a tolerance of ±7% on flux and power measurements, ±0.005 on chromaticity (CCx, CCy) measurements and a tolerance of ±2 on CRI measurements. See the Measurements section (page 24).
- MHB-B LED order codes specify only a minimum flux bin and not a maximum. Cree LED may ship reels in flux bins higher than the minimum specified by the order code without advance notice. Shipments will always adhere to the chromaticity bin restrictions specified by the order code.
- * Flux values @ 25 °C are calculated and for reference only.

FLUX CHARACTERISTICS, EASYWHITE® ORDER CODES AND BINS - 36 V

The following table provides order codes for XLamp MHB-B LEDs. For a complete description of the order code nomenclature, please see the Bin and Order Code Formats section (page 21).

Nominal	CRI	Minin	Minimum Luminous Flux @ 120 mA		2-Step		3-Step		5-Step	
ССТ	Min	Group	Flux (lm) @ 85 °C	Flux (lm) @ 25 °C*	Group	Order Code	Group	Order Code	Group	Order Code
		D4	550	609						MHBBWT-0000- 000N0BD465E
	70	E2	590	653					65E	MHBBWT-0000- 000N0BE265E
6500 K		E4	635	703						MHBBWT-0000- 000N0BE465E
0500 K		D2	510	565						MHBBWT-0000- 000N0HD265E
	80	D4	550	609					65E	MHBBWT-0000- 000N0HD465E
		E2	590	653						MHBBWT-0000- 000N0HE265E
		D4	550	609						MHBBWT-0000- 000N0BD457E
	70	E2	590	653					57E	MHBBWT-0000- 000N0BE257E
		E4	635	703						MHBBWT-0000- 000N0BE457E
5700 K		D2	510	565						MHBBWT-0000- 000N0HD257E
5700 K	80	D4	550	609					57E	MHBBWT-0000- 000N0HD457E
		E2	590	653						MHBBWT-0000- 000N0HE257E
	00	C2	440	487					57E	MHBBWT-0000- 000N0UC257E
	90	90 C4	475	526					572	MHBBWT-0000- 000N0UC457E

Notes

- Cree LED maintains a tolerance of ±7% on flux and power measurements, ±0.005 on chromaticity (CCx, CCy) measurements and a tolerance of ±2 on CRI measurements. See the Measurements section (page 24).
- MHB-B LED order codes specify only a minimum flux bin and not a maximum. Cree LED may ship reels in flux bins higher than the minimum specified by the order code without advance notice. Shipments will always adhere to the chromaticity bin restrictions specified by the order code.
- * Flux values @ 25 °C are calculated and for reference only.

FLUX CHARACTERISTICS, EASYWHITE® ORDER CODES AND BINS - 36 V - CONTINUED

Nominal	CRI	Minin	num Lumino @ 120 mA		2-Step			3-Step	5-Step	
ССТ	Min	Group	Flux (lm) @ 85 °C	Flux (lm) @ 25 °C*	Group	Order Code	Group	Order Code	Group	Order Code
		D4	550	609						MHBBWT-0000- 000N0BD450E
	70	E2	590	653					50E	MHBBWT-0000- 000N0BE250E
		E4	635	703						MHBBWT-0000- 000N0BE450E
5000 K		D2	510	565				MHBBWT-0000- 000N0HD250G		
3000 K	80	D4	550	609			50G	MHBBWT-0000- 000N0HD450G		
		E2	590	653				MHBBWT-0000- 000N0HE250G		
	90	C2	440	487			50G	MHBBWT-0000- 000N0UC250G		
	90	C4	475	526			500	MHBBWT-0000- 000N0UC450G		
		D4	550	609						MHBBWT-0000- 000N0BD440E
	70	E2	590	653					40E	MHBBWT-0000- 000N0BE240E
		E4	635	703						MHBBWT-0000- 000N0BE440E
4000 K		D2	510	565		MHBBWT-0000- 000N0HD240H		MHBBWT-0000- 000N0HD240G		
4000 K	80	D4	550	609	40H	MHBBWT-0000- 000N0HD440H	40G	MHBBWT-0000- 000N0HD440G		
		E2	590	653		MHBBWT-0000- 000N0HE240H		MHBBWT-0000- 000N0HE240G		
	90	C2	440	487	40H	MHBBWT-0000- 000N0UC240H	40G	MHBBWT-0000- 000N0UC240G		
	50	C4	475	526	4011	MHBBWT-0000- 000N0UC440H	400	MHBBWT-0000- 000N0UC440G		
		C4	475	526		MHBBWT-0000- 000N0HC435H		MHBBWT-0000- 000N0HC435G		
	80	D2	510	565	35H	MHBBWT-0000- 000N0HD235H	35G	MHBBWT-0000- 000N0HD235G		
3500 K		D4	550	609		MHBBWT-0000- 000N0HD435H		MHBBWT-0000- 000N0HD435G		
	90	B4	410	454	35H	MHBBWT-0000- 000N0UB435H	35G	MHBBWT-0000- 000N0UB435G		
	50	C2	440	487	0011	MHBBWT-0000- 000N0UC235H	000	MHBBWT-0000- 000N0UC235G		

Notes

- Cree LED maintains a tolerance of ±7% on flux and power measurements, ±0.005 on chromaticity (CCx, CCy) measurements and a tolerance of ±2 on CRI measurements. See the Measurements section (page 24).
- MHB-B LED order codes specify only a minimum flux bin and not a maximum. Cree LED may ship reels in flux bins higher than the minimum specified by the order code without advance notice. Shipments will always adhere to the chromaticity bin restrictions specified by the order code.
- * Flux values @ 25 °C are calculated and for reference only.

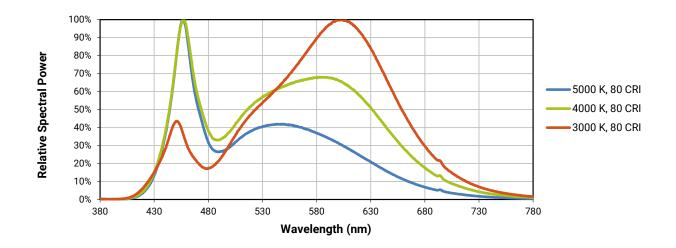
FLUX CHARACTERISTICS, EASYWHITE® ORDER CODES AND BINS - 36 V - CONTINUED

Nominal	CRI	Minin	num Lumino @ 120 mA			2-Step		3-Step	5-Step	
ССТ	Min	Group	Flux (lm) @ 85 °C	Flux (lm) @ 25 °C*	Group	Order Code	Group	Order Code	Group	Order Code
		D2	510	565						MHBBWT-0000- 000N0BD230E
	70	D4	550	609					30E	MHBBWT-0000- 000N0BD430E
		E2	590	653						MHBBWT-0000- 000N0BE230E
3000 K		C4	475	526		MHBBWT-0000- 000N0HC430H		MHBBWT-0000- 000N0HC430G		
3000 K	80	D2	510	565	30H	MHBBWT-0000- 000N0HD230H	30G	MHBBWT-0000- 000N0HD230G		
		D4	550	609		MHBBWT-0000- 000N0HD430H		MHBBWT-0000- 000N0HD430G		
	90	B4	410	454	30H	MHBBWT-0000- 000N0UB430H	30G	MHBBWT-0000- 000N0UB430G		
	90	C2	440	487	301	MHBBWT-0000- 000N0UC230H	300	MHBBWT-0000- 000N0UC230G		
		C2	440	487		MHBBWT-0000- 000N0HC227H		MHBBWT-0000- 000N0HC227G		
	80	C4	475	526	27H	MHBBWT-0000- 000N0HC427H	27G	MHBBWT-0000- 000N0HC427G		
2700 K		D2	510	565		MHBBWT-0000- 000N0HD227H		MHBBWT-0000- 000N0HD227G		
	90	B2	380	421	274	MHBBWT-0000- 000N0UB227H	27G	MHBBWT-0000- 000N0UB227G		
	90	B4	410	454	27H MHBBWT-00	MHBBWT-0000- 000N0UB427H	276	MHBBWT-0000- 000N0UB427G		

Notes

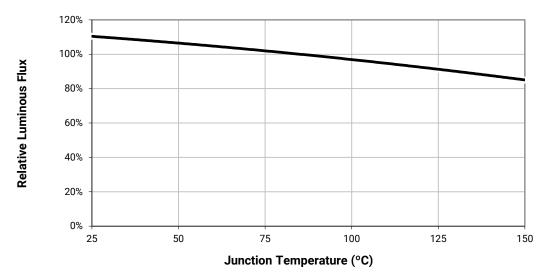
- Cree LED maintains a tolerance of ±7% on flux and power measurements, ±0.005 on chromaticity (CCx, CCy) measurements and a tolerance of ±2 on CRI measurements. See the Measurements section (page 24).
- MHB-B LED order codes specify only a minimum flux bin and not a maximum. Cree LED may ship reels in flux bins higher than the minimum specified by the order code without advance notice. Shipments will always adhere to the chromaticity bin restrictions specified by the order code.
- * Flux values @ 25 °C are calculated and for reference only.

RELATIVE SPECTRAL POWER DISTRIBUTION



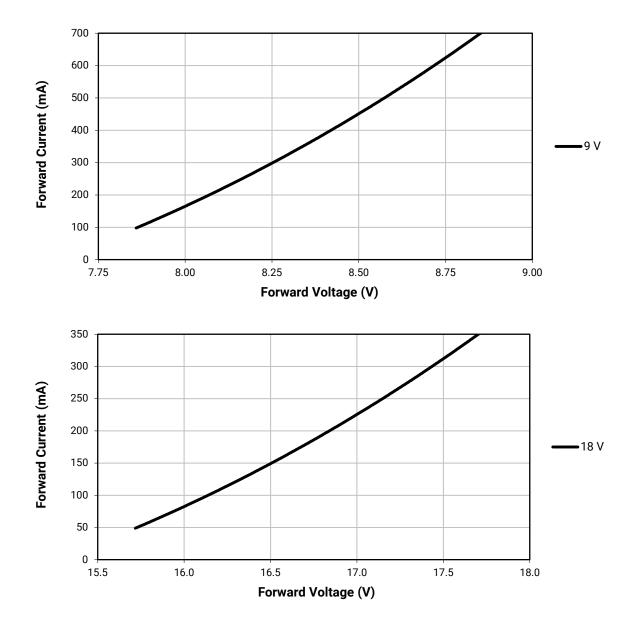
RELATIVE FLUX VS. JUNCTION TEMPERATURE

Test condition: 9 V, I_f = 480 mA; 18 V, I_F = 240 mA; 36 V, I_F = 120 mA



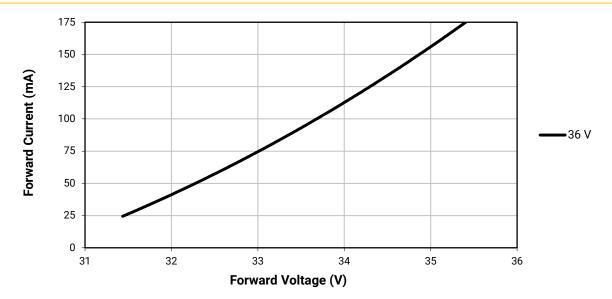


ELECTRICAL CHARACTERISTICS (T_J = 85 °C)

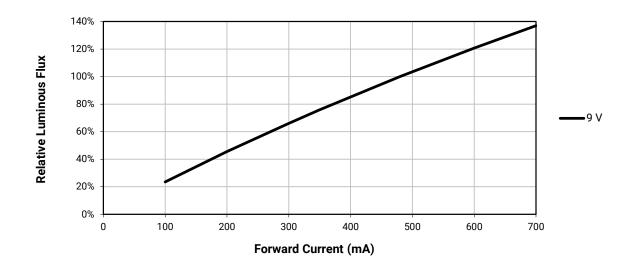




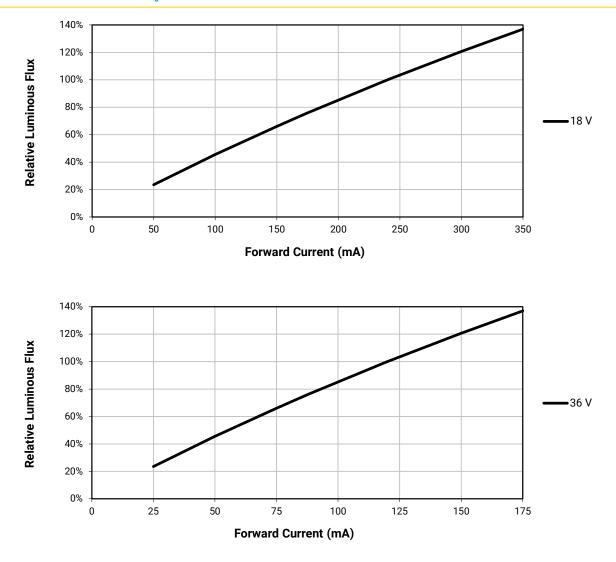
ELECTRICAL CHARACTERISTICS (T_J = 85 °C) - CONTINUED



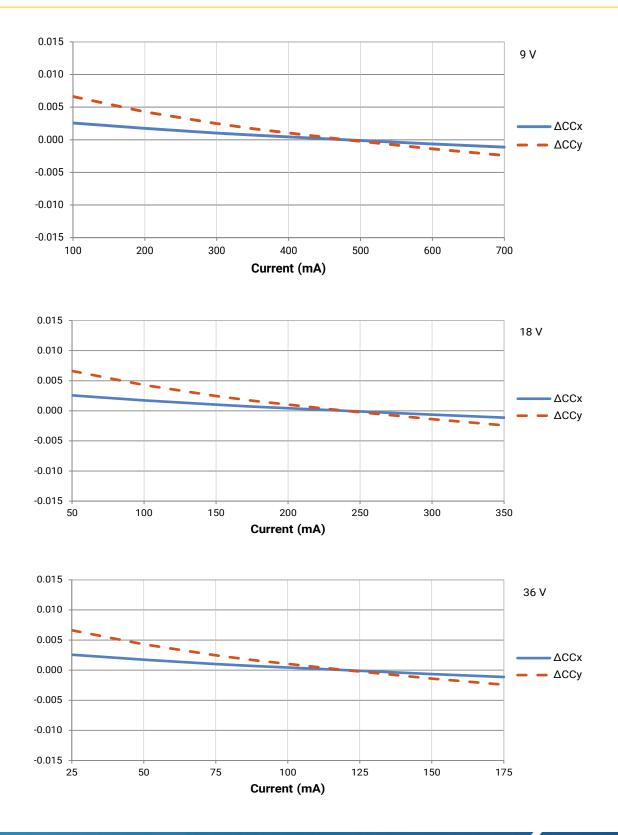
RELATIVE FLUX VS. CURRENT (T_{J} = 85 °C)



RELATIVE FLUX VS. CURRENT (T_ = 85 °C) - CONTINUED



RELATIVE CHROMATICITY VS. CURRENT

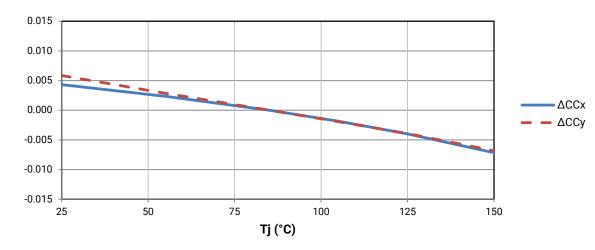


© 2016-2022 Cree LED. The information in this document is subject to change without notice. Cree[®] and the Cree logo are registered trademarks, and the Cree LED logo is a trademark, of Wolfspeed, Inc. XLamp[®], EasyWhite[®] and SC5 Technology[®] are registered trademarks of Cree LED. UL[®] and the UL logo are registered trademarks of UL LLC.

CLD-DS146 REV 3B 16



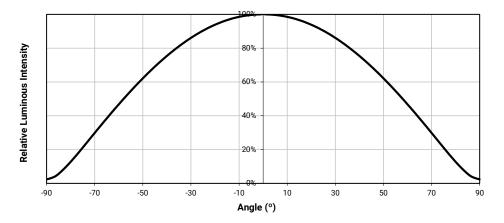
RELATIVE CHROMATICITY VS. TEMPERATURE



Test condition: 9 V, I_f = 480 mA; 18 V, I_F = 240 mA; 36 V, I_F = 120 mA

TYPICAL SPATIAL DISTRIBUTION

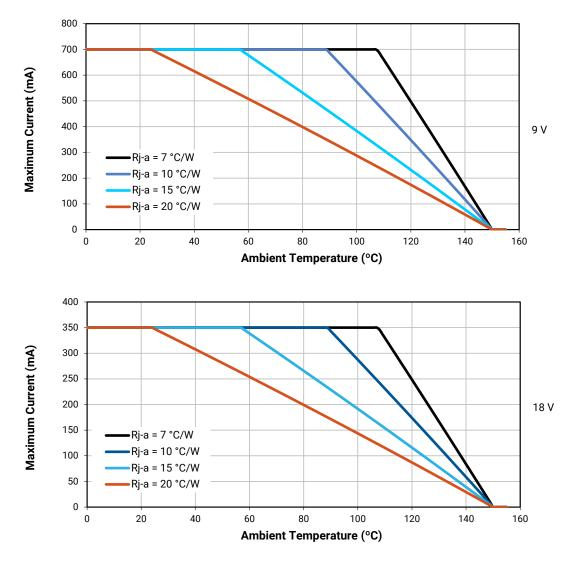
Test condition: 9 V, $I_{\rm f}$ = 480 mA; 18 V, $I_{\rm F}$ = 240 mA; 36 V, $I_{\rm F}$ = 120 mA



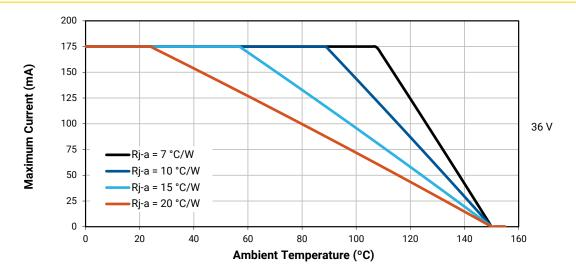


THERMAL DESIGN

The maximum forward current is determined by the thermal resistance between the LED junction and ambient. It is crucial for the end product to be designed in a manner that minimizes the thermal resistance from the solder point to ambient in order to optimize lamp life and optical characteristics.



THERMAL DESIGN - CONTINUED



PERFORMANCE GROUPS – LUMINOUS FLUX (T_J = 85 °C)

XLamp MHB-B LEDs are tested for luminous flux and placed into one of the following bins.

Group Code	Minimum Luminous Flux	Maximum Luminous Flux
B4	410	440
C2	440	475
C4	475	510
D2	510	550
D4	550	590
E2	590	635
E4	635	680
F2	680	730



PERFORMANCE GROUPS – CHROMATICITY

XLamp MHB-B LEDs are tested for chromaticity and placed into one of the regions defined by the following bounding coordinates.

EasyV	EasyWhite Color Temperatures – 2-Step				
Code	сст	x	у		
		0.3777	0.3739		
40H	4000 K	0.3797	0.3816		
40H	4000 K	0.3861	0.3855		
		0.3838	0.3777		
		0.4022	0.3858		
35H	3500 K	0.4053	0.3942		
300	3300 K	0.4125	0.3977		
		0.4091	0.3891		
		0.4287	0.3975		
30H	3000 K	0.4328	0.4064		
30H	3000 K	0.4390	0.4086		
		0.4347	0.3996		
		0.4524	0.4048		
27H	2700 K	0.4574	0.4140		
2/П	2700 K	0.4633	0.4154		
		0.4581	0.4062		

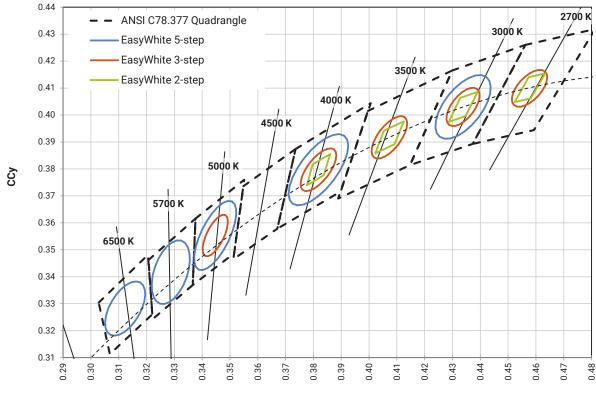
	EasyWhite Color Temperatures – 3-Step Ellipse					
Bin Code CCT	Center Point		Major Axis	Minor Axis	Rotation Angle	
Bill Coue		x	у	а	b	(°)
50G	5000 K	0.3447	0.3553	0.00840	0.00312	65.0
40G	4000 K	0.3818	0.3797	0.00939	0.00402	53.7
35G	3500 K	0.4073	0.3917	0.00927	0.00414	53.2
30G	3000 K	0.4338	0.4030	0.00834	0.00408	53.2
27G	2700 K	0.4577	0.4099	0.00834	0.00420	48.5

EasyWhite Color Temperatures – 5-Step Ellipse						
Bin Code CCT	Center Point		Major Axis	Minor Axis	Rotation Angle	
Bin Code	ССТ	x	у	а	b	(°)
65E	6500 K	0.3123	0.3282	0.01110	0.00550	61.0
57E	5700 K	0.3287	0.3417	0.01230	0.00600	72.0
50E	5000 K	0.3447	0.3553	0.01400	0.00520	65.0
40E	4000 K	0.3818	0.3797	0.01565	0.00670	53.7
30E	3000 K	0.4338	0.4030	0.01390	0.00680	53.2





STANDARD WHITE CHROMATICITY REGIONS PLOTTED ON THE 1931 CIE CURVE



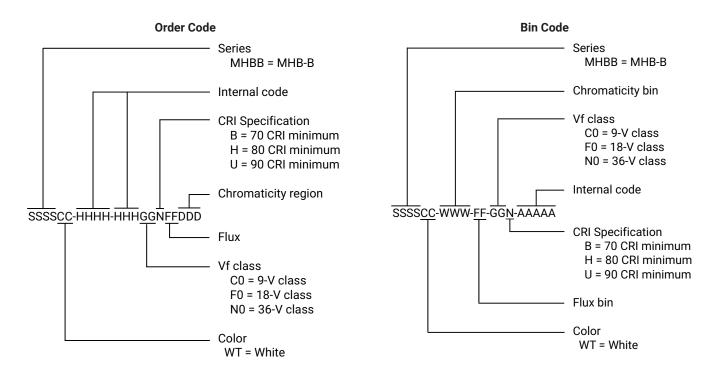
CCx





BIN AND ORDER CODE FORMATS

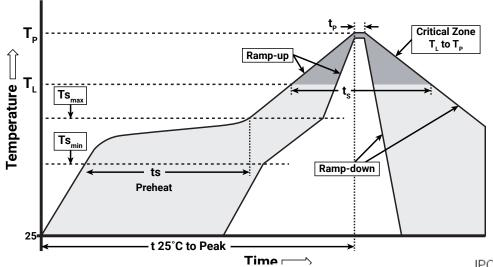
Bin codes and order codes for MHB-B LEDs are configured in the following manner:



REFLOW SOLDERING CHARACTERISTICS

In testing, Cree LED has found XLamp MHB-B LEDs to be compatible with JEDEC J-STD-020C, using the parameters listed below. As a general guideline, Cree LED recommends that users follow the recommended soldering profile provided by the manufacturer of the solder paste used, and therefore it is the lamp or luminaire manufacturer's responsibility to determine applicable soldering requirements.

Note that this general guideline may not apply to all PCB designs and configurations of reflow soldering equipment.



IPC/JEDEC J-STD-020C

Profile Feature	Lead-Free Solder
Average Ramp-Up Rate (Ts _{max} to T_p)	1.2 °C/second
Preheat: Temperature Min (Ts _{min})	120 °C
Preheat: Temperature Max (Ts _{max})	170 °C
Preheat: Time (ts _{min} to ts _{max})	65-150 seconds
Time Maintained Above: Temperature (T_L)	217 °C
Time Maintained Above: Time (t_t)	45-90 seconds
Peak/Classification Temperature (Tp)	235 - 245 °C
Time Within 5 °C of Actual Peak Temperature (tp)	20-40 seconds
Ramp-Down Rate	1 - 6 °C/second
Time 25 °C to Peak Temperature	4 minutes max.

Note: All temperatures refer to the topside of the package, measured on the package body surface.

NOTES

Measurements

The luminous flux, radiant power, chromaticity, forward voltage and CRI measurements in this document are binning specifications only and solely represent product measurements as of the date of shipment. These measurements will change over time based on a number of factors that are not within Cree LED's control and are not intended or provided as operational specifications for the products. Calculated values are provided for informational purposes only and are not intended or provided as specifications.

Pre-Release Qualification Testing

Please read the LED Reliability Overview for details of the qualification process Cree LED applies to ensure long-term reliability for XLamp LEDs and details of Cree LED's pre-release qualification testing for XLamp LEDs.

Lumen Maintenance

Cree LED now uses standardized IES LM-80-08 and TM-21-11 methods for collecting long-term data and extrapolating LED lumen maintenance. For information on the specific LM-80 data sets available for this LED, refer to the public LM-80 results document.

Please read the Long-Term Lumen Maintenance application note for more details on Cree LED's lumen maintenance testing and forecasting. Please read the Thermal Management application note for details on how thermal design, ambient temperature, and drive current affect the LED junction temperature.

Moisture Sensitivity

Cree LED recommends keeping XLamp LEDs in the provided, resealable moisture-barrier packaging (MBP) until immediately prior to soldering. Unopened MBPs that contain XLamp LEDs do not need special storage for moisture sensitivity.

Once the MBP is opened, XLamp MHB-B LEDs may be stored as MSL 1 per JEDEC J-STD-033, meaning they have unlimited floor life in conditions of \leq 30 °C/85% relative humidity (RH). Regardless of the storage condition, Cree LED recommends sealing any unsoldered LEDs in the original MBP.

RoHS Compliance

The levels of RoHS restricted materials in this product are below the maximum concentration values (also referred to as the threshold limits) permitted for such substances, or are used in an exempted application, in accordance with EU Directive 2011/65/EC (RoHS2), as implemented January 2, 2013. RoHS Declarations for this product can be obtained from your Cree LED representative or from the Product Ecology section of the Cree LED website.

REACh Compliance

REACh substances of very high concern (SVHCs) information is available for this product. Since the European Chemical Agency (ECHA) has published notice of their intent to frequently revise the SVHC listing for the foreseeable future, please contact a Cree LED representative to insure you get the most up-to-date REACh Declaration. REACh banned substance information (REACh Article 67) is also available upon request.

NOTES - CONTINUED

UL® Recognized Component

This product meets the requirements to be considered a UL Recognized Component with Level 4 enclosure consideration. The LED package or a portion thereof has been investigated as a fire and electrical enclosure per ANSI/UL 8750.

Vision Advisory

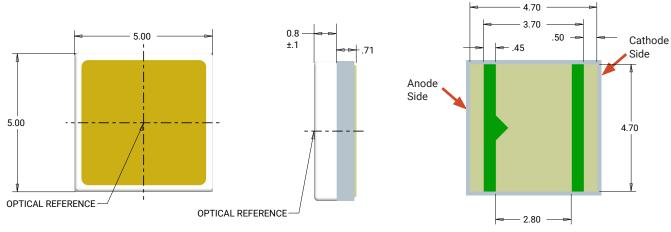
WARNING: Do not look at an exposed lamp in operation. Eye injury can result. For more information about LEDs and eye safety, please refer to the LED Eye Safety application note.



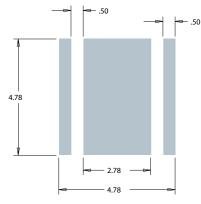
All measurements are ±.13 mm unless otherwise indicated.

MECHANICAL DIMENSIONS

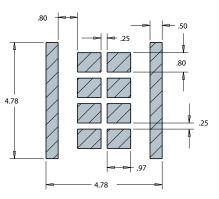
Thermal vias, if present, are not shown on these drawings.



Top View



Recommended PCB Solder Pad



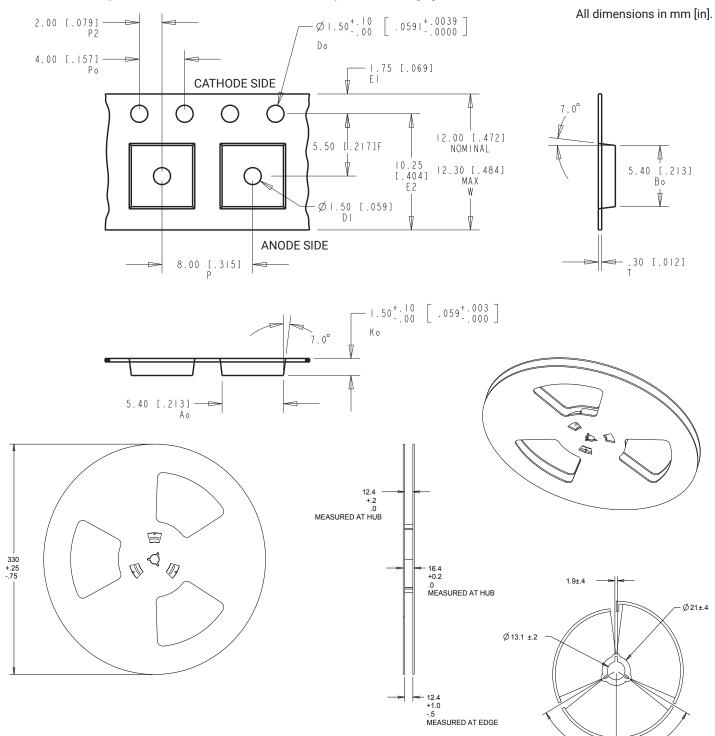
Recommended Stencil Pattern (Shaded Area is Open)

Side View **Bottom View**



TAPE AND REEL

All Cree LED carrier tapes conform to EIA-481D, Automated Component Handling Systems Standard.

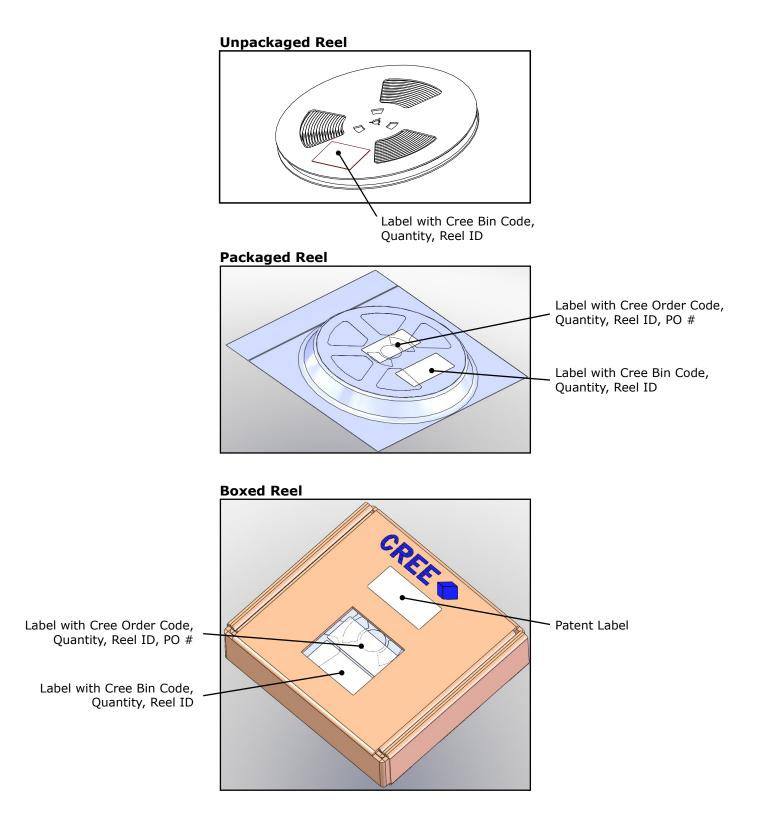


60°

60°



PACKAGING



© 2016-2022 Cree LED. The information in this document is subject to change without notice. Cree[®] and the Cree logo are registered trademarks, and the Cree LED logo is a trademark, of Wolfspeed, Inc. XLamp[®], EasyWhite[®] and SC5 Technology[®] are registered trademarks of Cree LED. UL[®] and the UL logo are registered trademarks of UL LLC.