


# XLamp® XR-E LED



#### **PRODUCT DESCRIPTION**

The XLamp® XR-E LED is leading the LED · lighting revolution with its unprecedented lighting-class brightness, efficacy, lifetime · and quality of light. These lighting-class · features enable the XLamp XR-E LED to · replace many traditional light sources and save money with energy-efficient light and · long lifetimes. ·

XLamp LEDs bring high performance and quality of light to a wide range of lighting applications, including color-changing lighting, portable and personal lighting, outdoor lighting, indoor directional lighting, commercial lighting and emergency-vehicle lighting.

#### **FEATURES**

- Available in white (2600 K to 10,000 K CCT)
- · Maximum drive current: up to 1000 mA
- Maximum junction temperature: 150 °C
- Industry-leading JEDEC standard pre-qualification testing
- Reflow solderable JEDEC
- J-STD-020C compatible
- Electrically neutral thermal path
- RoHS and REACH compliant
- UL® recognized component (E349212)

## **TABLE OF CONTENTS**

	∠
Order Codes Suggested for New Desig	ns 3
Relative Spectral Power Distribution	6
Relative Flux vs. Junction Temperature	6
Electrical Characteristics	7
Relative Flux vs. Current	7
ypical Spatial Distribution	8
hermal design	8
Performance Groups - Brightness	9
Performance Groups - Chromaticity	9
Standard Chromaticity Regions Plotted	lon
he 1931 CIE Curve	11
Bin and Order Code Formats	12
Reflow Soldering Characteristics	13
lotes	14
Mechanical Dimensions	16
ape and Reel	17
Packaging	18
Appendix - Order Codes Not For New	
Designs	19



Cree LED / 4400 Silicon Drive / Durham, NC 27703 USA / +1.919.313.5330 / www.cree-led.com



## **CHARACTERISTICS**

Characteristics	Unit	Minimum	Typical	Maximum
Thermal Resistance, junction to solder point	°C/W		5	
Viewing Angle (FWHM)	degrees		90	
Temperature Coefficient of Voltage	mV/°C		-1.3	
ESD Classification (HBM per Mil-Std-883D)			Class 2	
DC Forward Current ≥ 5000 K	mA			1000
DC Forward Current < 5000 K	mA			700
DC Pulse Current (@ 1 kHz, 10% duty cycle)	А			1.8
Reverse Voltage	V			5
Forward Voltage (@ 350 mA)	V		2.9	3.25
Forward Voltage (@ 700 mA)	V		3.08	
Forward Voltage (@ 1000 mA) ≥ 5000 K	V		3.2	
LED Junction Temperature	°C			150



# ORDER CODES SUGGESTED FOR NEW DESIGNS (T<sub>J</sub> = 25 °C)

The following tables list standard kit numbers and performance bins for XR-E white LEDs. Kit numbers completely describe an order code's chromaticity regions and luminous flux range. For a complete description of the order-code nomenclature, please consult the Bin and Order Code Formats section (page 12).

	ninous Flux (lm) 50 mA	Chromaticity Regions	Kit Number	Order Code
Group	Flux (Im)			
		Cool White (5000 K - 10,000 K)		
		WA, WB, WC, WD, WE, WF, WG, WH, WJ, WK, WM, WN, WP	00G01	XREWHT-L1-0000-00G01
R4	130	WC, WD, WF, WG	00G02	XREWHT-L1-0000-00G02
		WC, WD, WF, WG, WH, WJ, WN, WP	00G03	XREWHT-L1-0000-00G03
		WA, WB, WC, WD, WE, WF, WG, WH, WJ, WK, WM, WN, WP	00H01	XREWHT-L1-0000-00H01
R5	139	WC, WD, WF, WG	00H02	XREWHT-L1-0000-00H02
		WC, WD, WF, WG, WH, WJ, WN, WP	00H03	XREWHT-L1-0000-00H03
		WA, WB, WC, WD, WE, WF, WG, WH, WJ, WK, WM, WN, WP	00J01	XREWHT-L1-0000-00J01
S2	148	WC, WD, WF, WG	00J02	XREWHT-L1-0000-00J02
		WC, WD, WF, WG, WH, WJ, WN, WP	00J03	XREWHT-L1-0000-00J03
		WA, WB, WC, WD, WE, WF, WG, WH, WJ, WK, WM, WN, WP	00K01	XREWHT-L1-0000-00K01
S3	156	WC, WD, WF, WG	00K02	XREWHT-L1-0000-00K02
		WC, WD, WF, WG, WH, WJ, WN, WP	00K03	XREWHT-L1-0000-00K03

#### Notes:

- For additional order codes NOT recommended for new designs please see the Appendix section starting on page 19.
- Cree LED maintains a tolerance of ±7% on flux and power measurements, ±0.005 on chromaticity (CCx, CCy) measurements and ±2 on CRI measurements. See the Measurements section (page 14).
- XR-E LED order codes specify only a minimum flux bin and not a maximum. Cree LED may ship reels in flux bins higher than the minimum specified by the order code without advance notice. Shipments will always adhere to the chromaticity or DWL bin restrictions specified by the order code.
- Typical CRI for Cool White & Neutral White (3700 K 10,000 K CCT) is 75.
- Typical CRI for Warm White (2600 K 3700 K CCT) is 80.



# ORDER CODES SUGGESTED FOR NEW DESIGNS (T $_{_{\rm J}}$ = 25 $^{\circ}\text{C})$ - CONTINUED

Ainimum Luminous Flux (lm) @ 350 mA		Chromaticity Regions	сст	Kit Number	Order Code					
Group	Flux (lm)									
	Neutral White (3700 K - 5000 K)									
P4	80.6	5C, 5D, 6A, 6B	3700 K	009F6	XREWHT-L1-0000-009F6					
Q2	87.4	5C, 5D, 6A, 6B	3700 K	00AF6	XREWHT-L1-0000-00AF6					
		4C, 4D, 5A, 5B	4300 K	00BF5	XREWHT-L1-0000-00BF5					
Q3	93.9	5A, 5B, 5C, 5D	4000 K	00BE5	XREWHT-L1-0000-00BE5					
		5C, 5D, 6A, 6B	3700 K	00BF6	XREWHT-L1-0000-00BF6					
		4C, 4D, 5A, 5B	4300 K	00CF5	XREWHT-L1-0000-00CF5					
Q4	100	5A, 5B, 5C, 5D	4000 K	00CE5	XREWHT-L1-0000-00CE5					
		5C, 5D, 6A, 6B	3700 K	00CF6	XREWHT-L1-0000-00CF6					
		3C, 3D, 4A, 4B	4750 K	00DF4	XREWHT-L1-0000-00DF4					
٥٢	107	4A, 4B, 4C, 4D	4500 K	00DE4	XREWHT-L1-0000-00DE4					
Q5	107	4C, 4D, 5A, 5B	4300 K	00DF5	XREWHT-L1-0000-00DF5					
		5A, 5B, 5C, 5D	4000 K	00DE5	XREWHT-L1-0000-00DE5					
DO.	114	3C, 3D, 4A, 4B	4750 K	00EF4	XREWHT-L1-0000-00EF4					
R2	114	4A, 4B, 4C, 4D	4500 K	00EE4	XREWHT-L1-0000-00EE4					
		3A, 3B, 3C, 3D	5000 K	00FE3	XREWHT-L1-0000-00FE3					
R3	122	3C, 3D, 4A, 4B	4750 K	00FF4	XREWHT-L1-0000-00FF4					
		4A, 4B, 4C, 4D	4500 K	00FE4	XREWHT-L1-0000-00FE4					
R4	130	3A, 3B, 3C, 3D	5000 K	00GE3	XREWHT-L1-0000-00GE3					
R5	139	3A, 3B, 3C, 3D	5000 K	00HE3	XREWHT-L1-0000-00HE3					
S2	148	3A, 3B, 3C, 3D	5000 K	00JE3	XREWHT-L1-0000-00JE3					

#### Notes:

- For additional order codes NOT recommended for new designs please see the Appendix section starting on page 19.
- Cree LED maintains a tolerance of ±7% on flux and power measurements, ±0.005 on chromaticity (CCx, CCy) measurements and ±2 on CRI measurements. See the Measurements section (page 14).
- XR-E LED order codes specify only a minimum flux bin and not a maximum. Cree LED may ship reels in flux bins higher than the minimum specified by the order code without advance notice. Shipments will always adhere to the chromaticity or DWL bin restrictions specified by the order code.
- Typical CRI for Cool White & Neutral White (3700 K 10,000 K CCT) is 75.
- Typical CRI for Warm White (2600 K 3700 K CCT) is 80.



# ORDER CODES SUGGESTED FOR NEW DESIGNS (T $_{\rm J}$ = 25 °C) - CONTINUED COPY

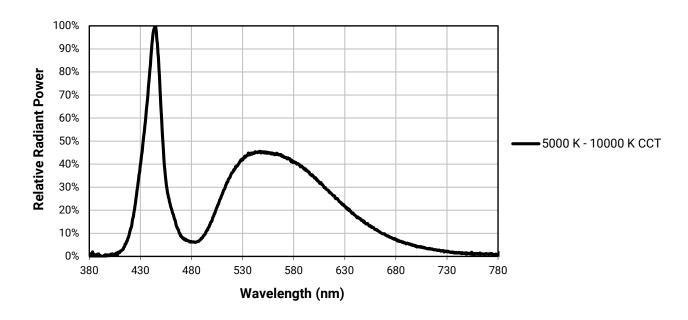
	ninous Flux (lm) 50 mA	Chromaticity Regions	сст	Kit Number	Order Code
Group	Flux (lm)				
		Warm White (2600 K	- 3700 K)		
P2	67.2	7C, 7D, 8A, 8B	2900 K	007F8	XREWHT-L1-0000-007F8
PZ	07.2	8A, 8B, 8C, 8D	2700 K	007E8	XREWHT-L1-0000-007E8
		6C, 6D, 7A, 7B	3200 K	008F7	XREWHT-L1-0000-008F7
DO	70.0	7A, 7B, 7C, 7D	3000 K	008E7	XREWHT-L1-0000-008E7
P3	73.9	7C, 7D, 8A, 8B	2900 K	008F8	XREWHT-L1-0000-008F8
		8A, 8B, 8C, 8D	2700 K	008E8	XREWHT-L1-0000-008E8
		6A, 6B, 6C, 6D	3500 K	009E6	XREWHT-L1-0000-009E6
		6C, 6D, 7A, 7B	3200 K	009F7	XREWHT-L1-0000-009F7
P4	80.6	7A, 7B, 7C, 7D	3000 K	009E7	XREWHT-L1-0000-009E7
		7C, 7D, 8A, 8B	2900 K	009F8	XREWHT-L1-0000-009F8
		8A, 8B, 8C, 8D	2700 K	008E9	XREWHT-L1-0000-009E8
		6A, 6B, 6C, 6D	3500 K	00AE6	XREWHT-L1-0000-00AE6
		6C, 6D, 7A, 7B	3200 K	00AF7	XREWHT-L1-0000-00AF7
Q2	87.4	7A, 7B, 7C, 7D	3000 K	00AE7	XREWHT-L1-0000-00AE7
		7C, 7D, 8A, 8B	2900 K	00AF8	XREWHT-L1-0000-00AF8
		8A, 8B, 8C, 8D	2700 K	00AE9	XREWHT-L1-0000-00AE8
		6A, 6B, 6C, 6D	3500 K	00BE6	XREWHT-L1-0000-00BE6
Q3	93.9	6C, 6D, 7A, 7B	3200 K	00BF7	XREWHT-L1-0000-00BF7
		7A, 7B, 7C, 7D	3000 K	00BE7	XREWHT-L1-0000-00BE7
Q4	100	6A, 6B, 6C, 6D	3500 K	00CE6	XREWHT-L1-0000-00CE6

#### Notes:

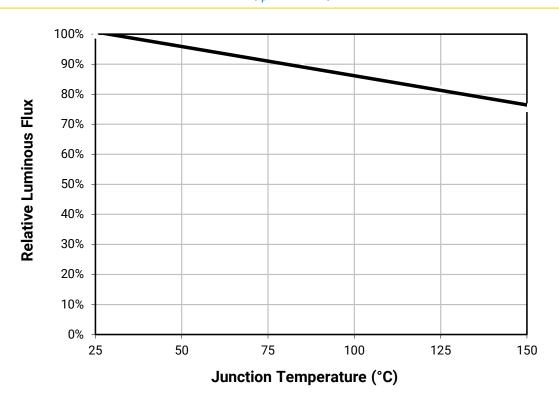
- For additional order codes NOT recommended for new designs please see the Appendix section starting on page 19.
- Cree LED maintains a tolerance of ±7% on flux and power measurements, ±0.005 on chromaticity (CCx, CCy) measurements and ±2 on CRI measurements. See the Measurements section (page 14).
- XR-E LED order codes specify only a minimum flux bin and not a maximum. Cree LED may ship reels in flux bins higher than the minimum specified by the order code without advance notice. Shipments will always adhere to the chromaticity or DWL bin restrictions specified by the order code.
- Typical CRI for Cool White & Neutral White (3700 K 10,000 K CCT) is 75.
- Typical CRI for Warm White (2600 K 3700 K CCT) is 80.



## **RELATIVE SPECTRAL POWER DISTRIBUTION**

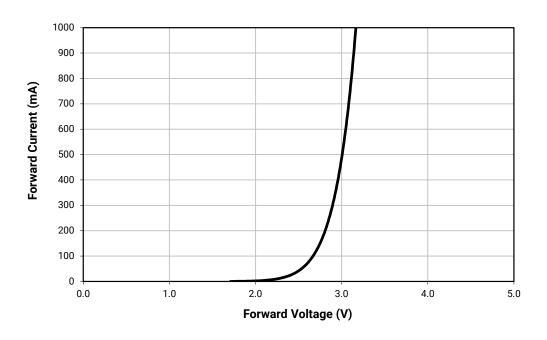


# RELATIVE FLUX VS. JUNCTION TEMPERATURE (I<sub>F</sub> = 350 mA)

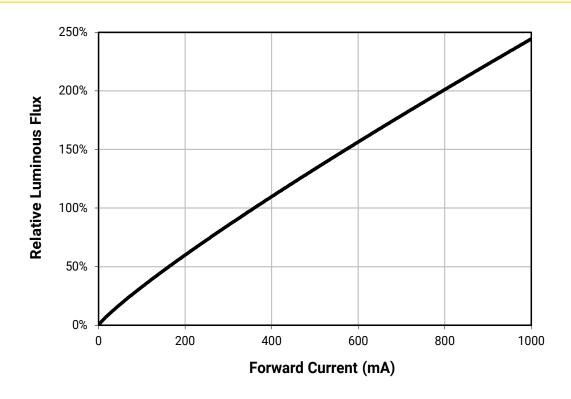




# **ELECTRICAL CHARACTERISTICS (T<sub>J</sub> = 25 °C)**

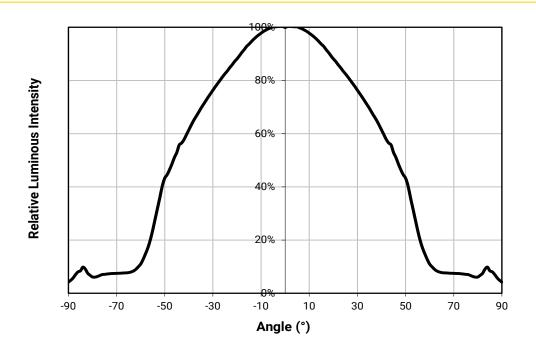


# RELATIVE FLUX VS. CURRENT ( $T_J = 25$ °C)

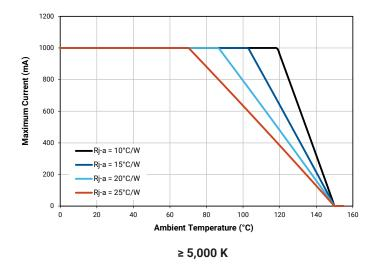


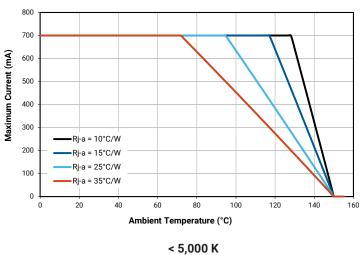


## TYPICAL SPATIAL DISTRIBUTION



## **THERMAL DESIGN**







#### **PERFORMANCE GROUPS - BRIGHTNESS**

XR-E LEDs are tested for luminous flux and placed into one of the following luminous-lux groups:

Group	Minimum Luminous Flux @ 350 mA (lm)	Maximum Luminous Flux @ 350 mA (lm)
P2	67.2	73.9
P3	73.9	80.6
P4	80.6	87.4
Q2	87.4	93.9
Q3	93.9	100
Q4	100	107
Q5	107	114
R2	114	122
R3	122	130
R4	130	139
R5	139	148
S2	148	156
S3	156	164
\$4	164	172
S5	172	180
S6	180	188

# **PERFORMANCE GROUPS - CHROMATICITY**

XR-E LEDs are tested for chromaticity and placed into one of the regions defined by the bounding coordinates below.

Region	х	у	Region	х	у
	.283	.284		.314	.355
WK	.295	.297	WF	.316	.332
VVIC	.298	.288	VVF	.306	.322
	.287	.276		.301	.342
	.292	.306		.317	.319
WA	.295	.297	WP	.329	.330
WA	.283	.284	VVP	.329	.318
	.279	.291		.318	.308
	.295	.297		.329	.345
WM	.308	.311	WD	.329	.330
VVIVI	.310	.300	VVD	.317	.319
	.298	.288		.316	.332



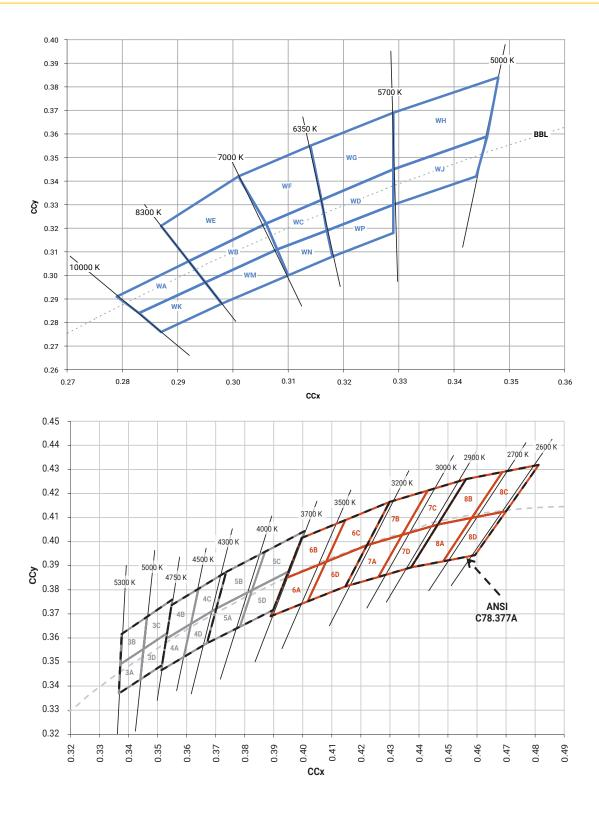
# PERFORMANCE GROUPS - CHROMATICITY (CONTINUED)

Region	x	у	Region	x	у
	.306	.322		.329	.369
WB	.308	.311	WG	.329	.345
VVD	.295	.297	VVG	.316	.332
	.292	.306		.314	.355
	.301	.342		.329	.330
WE	.306	.322	WJ	.329	.345
VVC	.292	.306	VVJ	.346	.359
	.287	.321		.344	.342
	.308	.311		.348	.384
WN	.317	.319	WH	.346	.359
VVIN	.318	.308	VVII	.329	.345
	.310	.300		.329	.369
	.316	.332			
WC	.317	.319			
VVC	.308	.311			
	.306	.322			

Region	х	у	Region	х	у	Region	х	у	Region	х	у
	.3371	.3490		.3376	.3616		.3463	.3687		.3451	.3554
2.4	.3451	.3554	3B	.3463	.3687	3C	.3551	.3760	3D	.3533	.3620
3A	.3440	.3428	38	.3451	.3554	36	.3533	.3620	3D	.3515	.3487
	.3366	.3369		.3371	.3490		.3451	.3554		.3440	.3428
	.3512	.3465		.3529	.3597		.3615	.3659		.3590	.3521
4.0	.3529	.3597	40	.3548	.3736	40	.3641	.3804	45	.3615	.3659
4A	.3615	.3659	4B	.3641	.3804	4C	.3736	.3874	4D	.3702	.3722
	.3590	.3521		.3615	.3659		.3702	.3722		.3670	.3578
	.3670	.3578		.3702	.3722		.3825	.3798		.3783	.3646
<b>5</b> A	.3702	.3722	<b>ED</b>	.3736	.3874	50	.3869	.3958	<b>FD</b>	.3825	.3798
5A	.3825	.3798	5B	.3869	.3958	5C	.4006	.4044	5D	.3950	.3875
	.3783	.3646		.3825	.3798		.3950	.3875		.3898	.3716
	.3889	.3690		.3941	.3848		.4080	.3916	.3916 .4089 .4165	.4017	.3751
C A	.3941	.3848	ć D	.3996	.4015		.4146	.4089		.4080	.3916
6A	.4080	.3916	6B	.4146	.4089	6C	.4299	.4165		.4221	.3984
	.4017	.3751		.4080	.3916		.4221	.3984		.4147	.3814
	.4147	.3814		.4221	.3984		.4342	.4028		.4259	.3853
7.4	.4221	.3984	70	.4299	.4165	70	.4430	.4212	70	.4342	.4028
7A	.4342	.4028	7B	.4430	.4212	7C	.4562	.4260	7D	.4465	.4071
	.4259	.3853		.4342	.4028		.4465	.4071		.4373	.3893
	.4373	.3893		.4465	.4071		.4582	.4099		.4483	.3919
0.4	.4465	.4071	OD	.4562	.4260	00	.4687	.4289		.4582	.4099
8A	.4582	.4099	8B	.4687	.4289	8C	.4813	.4319	8D	.4700	.4126
	.4483	.3919		.4582	.4099		.4700	.4126		.4593	.3944



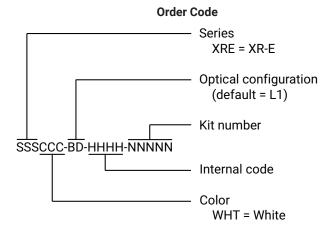
#### STANDARD CHROMATICITY REGIONS PLOTTED ON THE 1931 CIE CURVE

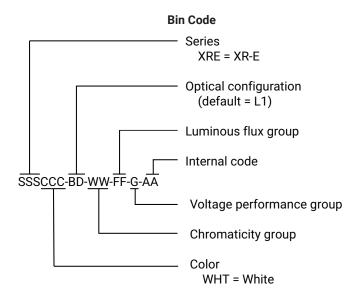




#### **BIN AND ORDER CODE FORMATS**

Bin codes and order codes are configured in the following manner:



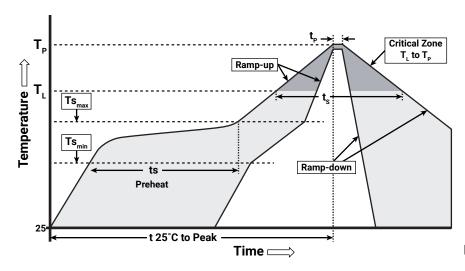




## **REFLOW SOLDERING CHARACTERISTICS**

In testing, Cree LED has found XR-E LEDs to be compatible with JEDEC J-STD-020C, using the parameters listed below. As a general guideline, Cree LED recommends that users follow the recommended soldering profile provided by the manufacturer of the solder paste used, and therefore it is the lamp or luminaire manufacturer's responsibility to determine applicable soldering requirements.

Note that this general guideline may not apply to all PCB designs and configurations of reflow soldering equipment.



IPC/JEDEC J-STD-020C

Profile Feature	Lead-Free Solder
Average Ramp-Up Rate (Ts <sub>max</sub> to Tp)	1.2 °C/second
Preheat: Temperature Min (Ts <sub>min</sub> )	120 °C
Preheat: Temperature Max (Ts <sub>max</sub> )	170 °C
Preheat: Time (ts <sub>min</sub> to ts <sub>max</sub> )	65-150 seconds
Time Maintained Above: Temperature (T <sub>L</sub> )	217 °C
Time Maintained Above: Time (t <sub>L</sub> )	45-90 seconds
Peak/Classification Temperature (Tp)	235 - 245 °C
Time Within 5 °C of Actual Peak Temperature (tp)	20-40 seconds
Ramp-Down Rate	1 - 6 °C/second
Time 25 °C to Peak Temperature	4 minutes max.

Note: All temperatures refer to topside of the package, measured on the package body surface.



#### **NOTES**

#### Measurements

The luminous flux, radiant power, chromaticity, forward voltage and CRI measurements in this document are binning specifications only and solely represent product measurements as of the date of shipment. These measurements will change over time based on a number of factors that are not within Cree LED's control and are not intended or provided as operational specifications for the products. Calculated values are provided for informational purposes only and are not intended or provided as specifications.

#### **Pre-Release Qualification Testing**

Please read the LED Reliability Overview for details of the qualification process Cree LED applies to ensure long-term reliability for XLamp LEDs and details of Cree LED's pre-release qualification testing for XLamp LEDs.

#### **Lumen Maintenance**

Cree LED now uses standardized IES LM-80-08 and TM-21-11 methods for collecting long-term data and extrapolating LED lumen maintenance. For information on the specific LM-80 data sets available for this LED, refer to the public LM-80 results document.

Please read the Long-Term Lumen Maintenance application note for more details on Cree LED's lumen maintenance testing and forecasting. Please read the Thermal Management application note for details on how thermal design, ambient temperature, and drive current affect the LED junction temperature.

#### **Moisture Sensitivity**

Cree LED recommends keeping XLamp XR-E LEDs in the provided, resealable moisture-barrier packaging (MBP) until immediately prior to soldering. Unopened MBPs that contain XLamp LEDs do not need special storage for moisture sensitivity.

Once the MBP is opened, XLamp XR-E LEDs should be handled and stored as MSL 4 per JEDEC J-STD-033, meaning they have limited exposure time before damage to the LED may occur during the soldering operation. The table on the right specifies the maximum exposure time in days depending on temperature and humidity conditions. LEDs with exposure time longer than the specified maximums must be baked according to the baking conditions listed below.

Temp.	Maximum Percent Relative Humidity							
remp.	30%	40%	50%	60%	70%	80%	90%	
30 °C	9	5	4	3	1	1	1	
25 °C	12	7	5	4	2	1	1	
20 °C	17	9	7	6	2	2	1	

#### **Baking Conditions**

It is not necessary to bake all XLamp LEDs. Only the LEDs that meet all of the following criteria must be baked:

- 1. LEDs that have been removed from the original MBP.
- 2. LEDs that have been exposed to a humid environment longer than listed in the Moisture Sensitivity section above.
- LEDs that have not been soldered.



#### **NOTES - CONTINUED**

LEDs should be baked at 70 °C for 24 hours. LEDs may be baked on the original reels. Remove LEDs from the MBP before baking. Do not bake parts at temperatures higher than 70 °C. This baking operation resets the exposure time as defined in the Moisture Sensitivity section above.

#### **Storage Conditions**

XLamp LEDs that have been removed from the original MBP but not soldered yet should be stored in a room or cabinet that will maintain an atmosphere of 25 ± 5 °C and no greater than 10% RH (relative humidity). For LEDs stored in these conditions, storage time does not add to exposure time as defined in the Moisture Sensitivity section above.

#### **RoHS Compliance**

The levels of RoHS restricted materials in this product are below the maximum concentration values (also referred to as the threshold limits) permitted for such substances, or are used in an exempted application, in accordance with EU Directive 2011/65/EC (RoHS2), as implemented January 2, 2013. RoHS Declarations for this product can be obtained from your Cree LED representative or from the Product Ecology section of the Cree LED website.

#### **REACH Compliance**

REACH substances of very high concern (SVHCs) information is available for this product. Since the European Chemical Agency (ECHA) has published notice of their intent to frequently revise the SVHC listing for the foreseeable future, please contact a Cree LED representative to insure you get the most up-to-date REACH SVHC Declaration. REACH banned substance information (REACH Article 67) is also available upon request.

# **UL® Recognized Component**

This product meets the requirements to be considered a UL Recognized Component with Level 4 enclosure consideration. The LED package or a portion thereof has been investigated as a fire and electrical enclosure per ANSI/UL 8750.

#### **Vision Advisory**

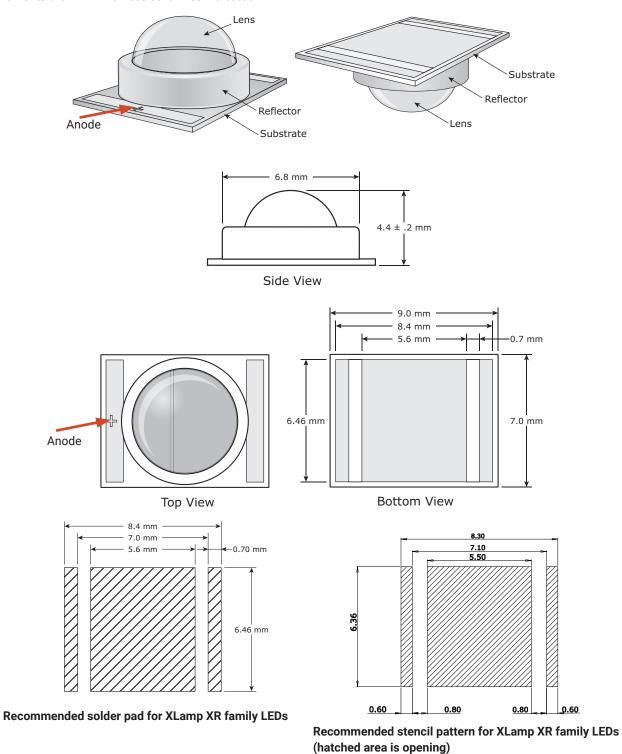
WARNING: Do not look at an exposed lamp in operation. Eye injury can result. For more information about LEDs and eye safety, please refer to the LED Eye Safety application note.

15



# MECHANICAL DIMENSIONS ( $T_A = 25$ °C)

All measurements are ±.1 mm unless otherwise indicated.

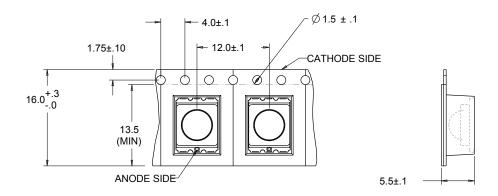


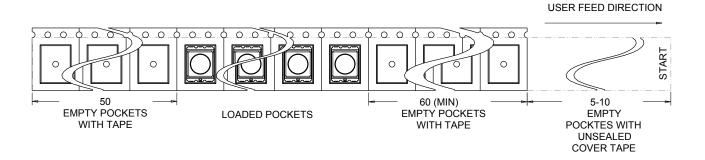
© 2006-2022 Cree LED. The information in this document is subject to change without notice. Cree®, the Cree logo, and XLamp® are registered trademarks, and the Cree LED logo is a trademark, of Cree LED. UL® and the UL logo are registered trademarks of UL LLC.

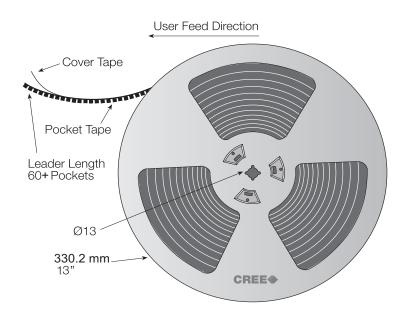


#### **TAPE AND REEL**

All Cree LED carrier tapes conform to EIA-481D, Automated Component Handling Systems Standard. All dimensions in mm.





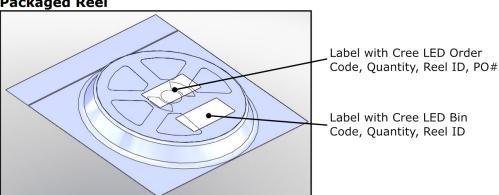


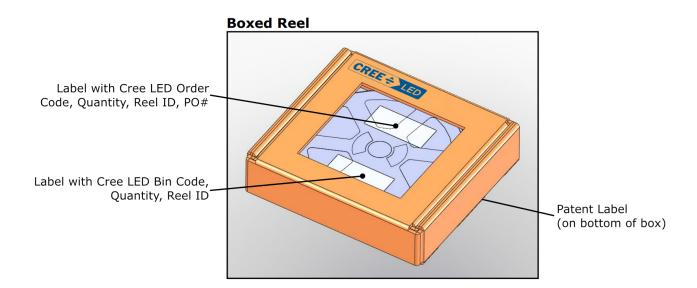


#### **PACKAGING**

# **Unpackaged Reel** Label with Cree LED Bin Code, Quantity, Reel ID

# **Packaged Reel**







#### **APPENDIX - ORDER CODES NOT FOR NEW DESIGNS**

The following order codes are active and valid order codes, but higher performance options are also available. Please see page 3 for order codes of XLamp XR-E LEDs that could serve as alternatives for the order codes set forth below.

# XR-E Cool White, T<sub>1</sub> = 25 °C

Minimum Luminous Flux (lm) @ 350 mA		Chromaticity Regions	Kit Number	Order Code						
Group	Flux (lm)									
	Cool White (5000 K - 10,000 K)									
		WA, WB, WC, WD, WE, WF, WG, WH, WJ, WK, WM, WN, WP	00901	XREWHT-L1-0000-00901						
P4	80.6	WC, WD, WF, WG	00902	XREWHT-L1-0000-00902						
		WC, WD, WF, WG, WH, WJ, WN, WP	00903	XREWHT-L1-0000-00903						
		WA, WB, WC, WD, WE, WF, WG, WH, WJ, WK, WM, WN, WP	00A01	XREWHT-L1-0000-00A01						
Q2	87.4	WC, WD, WF, WG	00A02	XREWHT-L1-0000-00A02						
		WC, WD, WF, WG, WH, WJ, WN, WP	00A03	XREWHT-L1-0000-00A03						
		WA, WB, WC, WD, WE, WF, WG, WH, WJ, WK, WM, WN, WP	00B01	XREWHT-L1-0000-00B01						
Q3	93.9	WC, WD, WF, WG	00B02	XREWHT-L1-0000-00B02						
		WC, WD, WF, WG, WH, WJ, WN, WP	00B03	XREWHT-L1-0000-00B03						
		WA, WB, WC, WD, WE, WF, WG, WH, WJ, WK, WM, WN, WP	00C01	XREWHT-L1-0000-00C01						
Q4	100	WC, WD, WF, WG	00C02	XREWHT-L1-0000-00C02						
		WC, WD, WF, WG, WH, WJ, WN, WP	00C03	XREWHT-L1-0000-00C03						
		WA, WB, WC, WD, WE, WF, WG, WH, WJ, WK, WM, WN, WP	00D01	XREWHT-L1-0000-00D01						
Q5	107	WC, WD, WF, WG	00D02	XREWHT-L1-0000-00D02						
		WC, WD, WF, WG, WH, WJ, WN, WP	00D03	XREWHT-L1-0000-00D03						
		WA, WB, WC, WD, WE, WF, WG, WH, WJ, WK, WM, WN, WP	00E01	XREWHT-L1-0000-00E01						
R2	114	WC, WD, WF, WG	00E02	XREWHT-L1-0000-00E02						
		WC, WD, WF, WG, WH, WJ, WN, WP	00E03	XREWHT-L1-0000-00E03						

## Notes:

• Cree LED maintains a tolerance of ±7% on flux and power measurements, ±0.005 on chromaticity (CCx, CCy) measurements and ±2 on CRI measurements. See the Measurements section (page 14).



#### **APPENDIX - ORDER CODES NOT FOR NEW DESIGNS - CONTINUED**

The following order codes are active and valid order codes, but higher performance options are also available. Please see page 4 for order codes of XLamp XR-E LEDs that could serve as alternatives for the order codes set forth below.

# XR-E Neutral White, T<sub>1</sub> = 25 °C

Minimum Luminous Flux (Im) @ 350 mA		Chromaticity Regions	сст	Kit Number	Order Code
Group	Flux (lm)				
		Neutral White (370	00 K - 5000 K)		
N4	62.0	5C, 5D, 6A, 6B	3700 K	006F6	XREWHT-L1-0000-006F6
P2	67.2	4C, 4D, 5A, 5B	4300 K	007F5	XREWHT-L1-0000-007F5
		5A, 5B, 5C, 5D	4000 K	007E5	XREWHT-L1-0000-007E5
		5C, 5D, 6A, 6B	3700 K	007F6	XREWHT-L1-0000-007F6
P3	73.9	3A, 3B, 3C, 3D	5000 K	008E3	XREWHT-L1-0000-008E3
		3C, 3D, 4A, 4B	4750 K	008F4	XREWHT-L1-0000-008F4
		4A, 4B, 4C, 4D	4500 K	008E4	XREWHT-L1-0000-008E4
		4C, 4D, 5A, 5B	4300 K	008F5	XREWHT-L1-0000-008F5
		5A, 5B, 5C, 5D	4000 K	008E5	XREWHT-L1-0000-008E5
		5C, 5D, 6A, 6B	3700 K	008F6	XREWHT-L1-0000-008F6
P4	80.6	3A, 3B, 3C, 3D	5000 K	009E3	XREWHT-L1-0000-009E3
		3C, 3D, 4A, 4B	4750 K	009F4	XREWHT-L1-0000-009F4
		4A, 4B, 4C, 4D	4500 K	009E4	XREWHT-L1-0000-009E4
		4C, 4D, 5A, 5B	4300 K	009F5	XREWHT-L1-0000-009F5
		5A, 5B, 5C, 5D	4000 K	009E5	XREWHT-L1-0000-009E5
Q2	87.4	3A, 3B, 3C, 3D	5000 K	00AE3	XREWHT-L1-0000-00AE3
		3C, 3D, 4A, 4B	4750 K	00AF4	XREWHT-L1-0000-00AF4
		4A, 4B, 4C, 4D	4500 K	00AE4	XREWHT-L1-0000-00AE4
		4C, 4D, 5A, 5B	4300 K	00AF5	XREWHT-L1-0000-00AF5
		5A, 5B, 5C, 5D	4000 K	00AE5	XREWHT-L1-0000-00AE5
Q3	93.9	3A, 3B, 3C, 3D	5000 K	00BE3	XREWHT-L1-0000-00BE3
		3C, 3D, 4A, 4B	4750 K	00BF4	XREWHT-L1-0000-00BF4
		4A, 4B, 4C, 4D	4500 K	00BE4	XREWHT-L1-0000-00BE4
Q4	100	3A, 3B, 3C, 3D	5000 K	00CE3	XREWHT-L1-0000-00CE3
		3C, 3D, 4A, 4B	4750 K	00CF4	XREWHT-L1-0000-00CF4
		4A, 4B, 4C, 4D	4500 K	00CE4	XREWHT-L1-0000-00CE4

# Notes:

• Cree LED maintains a tolerance of ±7% on flux and power measurements, ±0.005 on chromaticity (CCx, CCy) measurements and ±2 on CRI measurements. See the Measurements section (page 14).



#### **APPENDIX - ORDER CODES NOT FOR NEW DESIGNS - CONTINUED**

The following order codes are active and valid order codes, but higher performance options are also available. Please see page 5 for order codes of XLamp XR-E LEDs that could serve as alternatives for the order codes set forth below.

#### XR-E Warm White, T, = 25 °C

Minimum Luminous Flux (lm) @ 350 mA		Chromaticity Regions	сст	Kit Number	Order Code
Group	Flux (lm)				
	•	Warm White (2600	K - 3700 K)		
N3		6C, 6D, 7A, 7B	3200 K	005F7	XREWHT-L1-0000-005F7
	56.8	7A, 7B, 7C, 7D	3000 K	005E7	XREWHT-L1-0000-005E7
	50.8	7C, 7D, 8A, 8B	2900 K	005F8	XREWHT-L1-0000-005F8
		8A, 8B, 8C, 8D	2700 K	005E8	XREWHT-L1-0000-005E8
		6A, 6B, 6C, 6D	3500 K	006E6	XREWHT-L1-0000-006E6
		6C, 6D, 7A, 7B	3200 K	006F7	XREWHT-L1-0000-006F7
N4	62.0	7A, 7B, 7C, 7D	3000 K	006E7	XREWHT-L1-0000-006E7
		7C, 7D, 8A, 8B	2900 K	006F8	XREWHT-L1-0000-006F8
		8A, 8B, 8C, 8D	2700 K	006E8	XREWHT-L1-0000-006E8
		6A, 6B, 6C, 6D	3500 K	007E6	XREWHT-L1-0000-007E6
P2	67.2	6C, 6D, 7A, 7B	3200 K	007F7	XREWHT-L1-0000-007F7
		7A, 7B, 7C, 7D	3000 K	007E7	XREWHT-L1-0000-007E7
P3	73.9	6A, 6B, 6C, 6D	3500 K	008E6	XREWHT-L1-0000-008E6

## Notes:

Cree LED maintains a tolerance of ±7% on flux and power measurements, ±0.005 on chromaticity (CCx, CCy) measurements and ±2 on CRI measurements. See the Measurements section (page 14).