WWW.PHIHONG.COM



60 Watt Universal 3-Wire Input Adapter



Features

- Low Cost
- DOE Level VI Compliant
- Class B EMI
- Ecodesign ErP Directive 2009/125/EC Compliant

Applications

- Portable Equipment
- Peripherals
- Safety Approvals
 - CE
 - CB

Mechanical Characteristics

- Length: 130mm (5.12in)
- Width: 60mm (2.36in)
- **Output Specifications**

- Non-vented/Spill Proof CaseNo Load Power Consumption 150mW
- max
- Low Profile Design
- Limited Power Source
- Networking
- Gaming Machines
- cUL/UL
- Height: 32mm (1.30in)
- Weight: 305g (10.76oz)
- Ripple⁽¹⁾ Load **DC Output** Regulation Model Voltage Min. P-P (max.) Max. Line & Load 200mV PSAC60M-120-R +12V 5.0A $\pm 5\%$ 0A PSAC60M-180-R +18V 0A 3.33A 180mV $\pm 5\%$ +24V2.5A 350mV ±5% PSAC60M-240-R 0A PSAC60M-480-R +48V1.25A 480mV $\pm 5\%$ 0A PSAC60M-560-R +56V 560mV $\pm 5\%$ 0A 1.08A

(1) Measured with a 10uF capacitor and a 0.1uF capacitor at output connector terminal and oscilloscope set at 20MHz.

Phihong is not responsible for any error and reserves the right to make changes without notice. Please visit our website at www.phihong.com for the most up-to-date specifications and contact information. Revised 1/10/2020

PSAC60M Characteristics

Input: AC Input Voltage Rating 90VAC ~ 264VAC

AC Input Frequency 47 to 63Hz

Input Current 1.5A at 120V AC

Inrush Current 150A maximum at 240V AC (Cold Start at ambient 25°C)

Leakage Current 3.5mA maximum

Input Power Saving 150mW max

Output: Output Power 60W maximum

Efficiency DOE Level VI

Environmental:

Temperature Operation Non-operation Humidity

0 to +40°C -20 to +70°C 0 to 90%

WWW.PHIHONG.COM

Emissions Complies with FCC Part 15 Class B Complies with EN55032 Class B

 Immunity
 Level 4

 IEC61000-4-2
 Level 4

 IEC61000-4-5
 Level 3

Over-Voltage Protection 20V max(latch off)

Over-Current Protection 8A max(auto-restart)

Short-Circuit Protection If output shorts then circuit will auto-restart

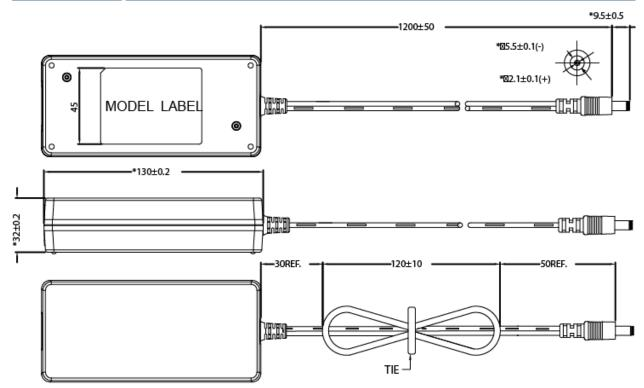
Isolation Primary to Secondary: 500V DC >7M OHM

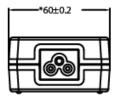
Dielectric Withstand (Hi-pot) Test Primary to Secondary: 3000V AC for 1 min., 10mA


DC Output Connector


2.1 x 5.5 x 9.5mm Center Positive Barrel

Dimension Diagram Unit:mm









Supplier's Declaration of Conformity 47 CFR § 2.1077 Compliance Information

Phihong USA Corporation 47800 Fremont Boulevard Fremont, CA 94538 Telephone: (510) 445-0100 www.phihong.com

NOTE: This model has/The models in this products series have been tested and found to comply with the limits for a Class B digital device, pursuant to part 15 of the FCC Rules. These limits are designed to provide reasonable protection against harmful interference in a residential installation. This equipment generates, uses and can radiate radio frequency energy and, if not installed and used in accordance with the instructions, may cause harmful interference to radio communications. However, there is no guarantee that interference will not occur in a particular installation. If this equipment does cause harmful interference to radio or television reception, which can be determined by turning the equipment off and on, the user is encouraged to try to correct the interference by one or more of the following measures:

- -Reorient or relocate the receiving antenna.
- -Increase the separation between the equipment and receiver.
- -Connect the equipment into an outlet on a circuit different from that to which the receiver is connected.
- -Consult the dealer or an experienced radio/TV technician for help.

Changes or modifications to equipment not expressly approved by PHIHONG could void the user's authority to operate the equipment.