DESCRIPTION: 9 POSITION BACKSHELL - MULTI ENTRY - DIE CAST

0.984 [25.00]

CABLE ENTRY

0.890 [22.59]

(ఫి)

CABLE DIAMETER

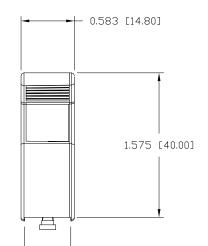
0.551 [14.00] MAX

MATERIAL:

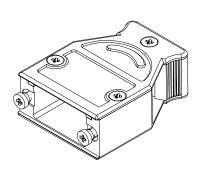
BACKSHELL: ZINC ALLOY COVER: ZINC ALLOY

MOUNTING SCREWS: STEEL, NICKEL PLATED HOUSING SCREWS: STEEL, ZINC PLATED GROUNDING SCREW: STEEL, ZINC PLATED

CABLE SLOT COVER: ZINC ALLOY OPERATING TEMP: -55°C TO +90°C



0.504 [12.80]



BACKSHELL KIT INCLUDES:

- (1) BACKSHELL
- (1) BACKSHELL COVER
- (2) MOUNTING SCREWS (#4-40)
- (3) HOUSING SCREWS (M2.5x0.45)
- (1) GROUNDING SCREW (M2.5x0.45)
- (1) CABLE SLOT COVER

GROUNDING SCREW (PHILLIPS)

MOUNTING

SCREW

(PHILLIPS)

HOUSING SCREW (PHILLIPS)

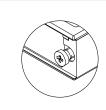
CABLE

SLOT

COVER



**SEE PAGE 2 FOR CABLE CLAMPS



Mounting screw(s) shown to the left will not mate with any NorComp current hardware options. Please refer to NorComp 975M Series product page for slide lock hardware options (purchased separately).

ROHS COMPLIANT

THESE DRAWINGS AND SPEC

THESE DRAWINGS AND SPECIFICATIONS ARE THE PROPERTY OF NorComp AND SHALL NOT BE REPRODUCED, COPIED OR USED AS THE BASIS FOR THE MANUFACTURE OR SALE OF APPARATUS WITHOUT WRITTEN PERMISSION.

DRAWN:

M. SIGMON

DATE:

08/16/2016

UNITS = inch [mm]

DO NOT SCALE FROM DRAWING

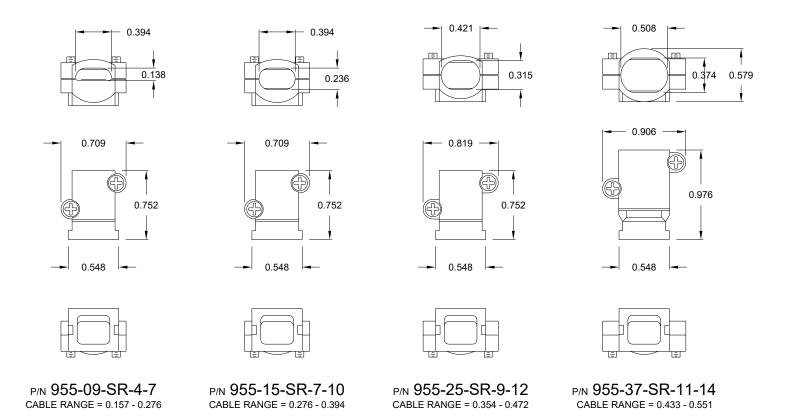


CALE:	SHEET		OF		
NTS		1		2	
MC NO					_

975M009-030R121

REV

CABLE CLAMPS ORDERED SEPARATELY



Roks Compliant



DRAWN:

M. SIGMON

DATE: 08/16/2016 UNITS = inch

DO NOT SCALE FROM DRAWING SCALE: SHEET

NorComp

2 NTS DWG NO. 975M009-030R121 REV