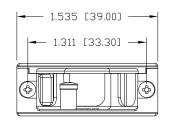
DESCRIPTION: 15 POSITION BACKSHELL - MULTI ENTRY - DIE CAST



CABLE DIAMETER

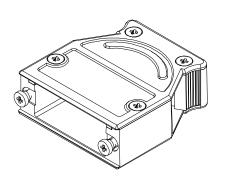
0.551 [14.00] MAX

MATERIAL:

BACKSHELL: ZINC ALLOY COVER: ZINC ALLOY

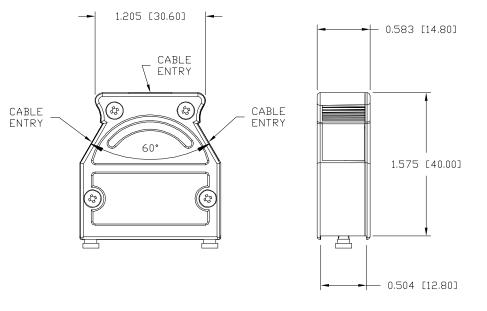
MOUNTING SCREWS: STEEL, NICKEL PLATED HOUSING SCREWS: STEEL, ZINC PLATED GROUNDING SCREW: STEEL, ZINC PLATED

CABLE SLOT COVER: ZINC ALLOY OPERATING TEMP: -55°C TO +90°C



BACKSHELL KIT INCLUDES:

- (1) BACKSHELL
- (1) BACKSHELL COVER
- (2) MOUNTING SCREWS (#4-40)
- (4) HOUSING SCREWS (M2.5x0.45)
- (1) GROUNDING SCREW (M2.5x0.45)
- (2) CABLE SLOT COVER



**SEE PAGE 2 FOR CABLE CLAMPS



Mounting screw(s) shown to the left will not mate with any NorComp current hardware options. Please refer to NorComp 975M Series product page for slide lock hardware options (purchased separately).

NTS

MOUNTING **SCREW** (PHILLIPS)

GROUNDING

SCREW

(PHILLIPS)

CABLE SLOT COVER

HOUSING

SCREW

(PHILLIPS)





ROHS COMPLIANT

THESE DRAWINGS AND SPECIFICATIONS ARE THE PROPERTY OF NorComp AND SHALL NOT BE REPRODUCED, COPIED OR USED AS THE BASIS FOR THE MANUFACTURE OR SALE OF APPARATUS WITHOUT WRITTEN PERMISSION.

DRAWN:

M. SIGMON

DATE:

08/16/2016

UNITS = inch [mm]

DO NOT SCALE FROM DRAWING SCALE: REV SHEET OF

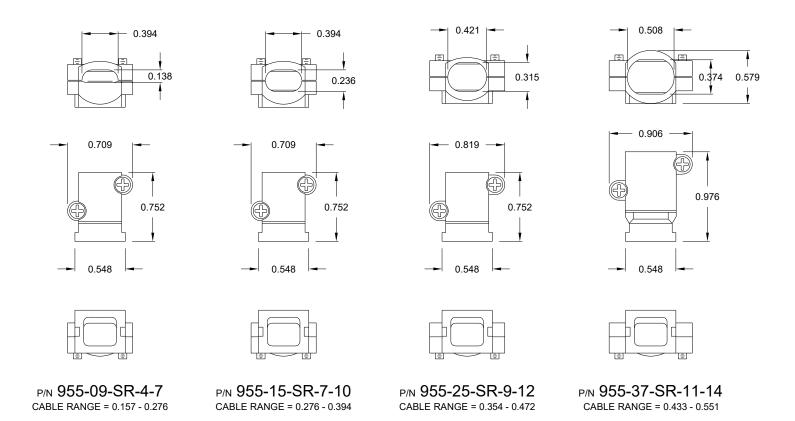
NorComp

DWG NO.

1 975M015-030R121

2

CABLE CLAMPS ORDERED SEPARATELY



Roks Compliant



THESE DRAWINGS AND SPECIFICATIONS ARE
THE PROPERTY OF NorComp AND SHALL NOT
BE REPRODUCED, COPIED OR USED AS THE
BASIS FOR THE MANUFACTURE OR SALE OF

DRAWN:

M. SIGMON

DATE: 08/16/2016

UNITS = inch

DO NOT SGALE FROM DRAWING



 SCALE:
 SHEET
 OF

 NTS
 2
 2

 DWG NO.
 2
 2

975M015-030R121

REV